Virco Inc.

U.S. Communities Contract

**ZONE 5** 

Effective January 1, 2018



Master Agreement No. R-TC-18004

ORDERS FROM THIS PRICE LIST CAN ONLY BE ACCEPTED FOR U.S. COMMUNITIES MEMBERS.

How to Join U.S. Communities:

Visit Virco's web site at www.virco.com, and click on the U.S. Communities logo;

When the next screen appears, click on the Online Registration link; Follow the indicated steps that appear on your computer screen.

#### **CONTRACT CATEGORIES**

- Freestanding Classroom & School Furniture
- · Seating/Chairs
- Storage
- Technology Support Furniture
- · Library Furniture
- Science Laboratory Furniture
- · Cafeteria Furniture
- · Early Childhood Furniture
- Audio/Visual Furniture
- Art Instructional Furniture
- Educational Office Furniture
- · Soft Seating
- Music Furniture & Storage
- Career and Technology Educational Furniture
- Related Products and Support Services





## WHO IS U.S. COMMUNITIES?

If you're looking for the deepest possible discounts on Virco's industry-leading classroom furniture and equipment, this U.S. Communities price list gives you exactly that — while also eliminating the hassle and frustration involved with a bidding process.

Thanks to a competitive solicitation by Prince William County Public Schools, membership in the U.S. Communities program is open to public entities nationwide – including school districts, colleges and universities, as well as city, county and state agencies – allowing participants to purchase directly from Virco's U.S. Communities price list without any time-consuming bidding. For more information about U.S. Communities, or to learn about other U.S. Communities product categories, visit uscommunities.org.

By purchasing products through this U.S. Communities price list, you get:

- The most comprehensive furniture, fixture and equipment national contract for schools;
- The best 2018 contract pricing for Virco products;
- · Quick, easy, no-bid purchasing.

In addition to the wide selection of furniture and equipment found in Virco's 2018 catalog, our U.S. Communities contract, through Prince William County Public Schools, also includes 16 vendor partners specializing in products which Virco does not manufacture, such as science equipment, art equipment and library furniture. Each of these 16 vendor partners has been approved by Prince William County Public Schools for participation in our U.S. Communities contract under the categories listed above. Moreover, each has authorized Virco to sell their products under the terms of our U.S. Communities contract.

Please contact your Virco representative for information and pricing on these vendor partners and their products through our U.S. Communities contract.

#### **Virco Vendor Partners**

PART	CLASSIFICATION	VENDOR
1	Freestanding Classroom & School Furniture	Virco
2	Seating/Chairs	Virco, RFM Preferred Seating
3	Storage	Virco, Waddell Display Case, Republic, Diversified
4	Technology Support Furniture	Virco, Best Rite, Bretford, Diversified, Interior Concepts, Right Angle
5	Library Furniture	Virco, Brodart, Russwood
6	Science Laboratory Furniture	Virco, Diversified
7	Cafeteria Furniture	Virco, Plymold, ERG
8	Early Childhood Furniture	Virco, Wood Designs
9	Audio/Visual Furniture	Virco, Ghent Mfg, Best Rite
10	Art Instructional Furniture	Virco, Diversified
11	Educational Office Furniture	Virco, HPFI, Interior Concepts, Right Angle
12	Soft Seating	Virco, ERG, HPFI
13	Music Furniture & Storage	Virco, Wenger
14	Career and Technology Educational Furniture	Virco, Greene Mfg.
15	Related Products and Support Services	Virco, Ultra Play

#### **Factories, Showrooms and Distribution Centers**

Virco's Torrance, CA facility is the F.O.B. FACTORY AND DELIVERY LOCATION, for these states: AK, AZ, CA, CO, HI, ID, IL, IN, KY, MI, MT, NM, NV, OR, UT, WA, and WY. NOTE: Alaska and Hawaii residents contact Virco for delivered prices.

Virco Inc. 2027 Harpers Way Torrance, CA 90501 Phone: 800-448-4726 Fax: 800-258-7367

Customer Service Hours: 6:30 a.m. to 4:30 p.m. (PST)

Virco's Conway, AR facility is the F.O.B. FACTORY AND DELIVERY LOCATION, for these states: AL, AR, CT, DC, DE, FL, GA, IA, KS, LA, ME, MD, MA, MN, MO, MS, NE, ND, NH, NJ, NY, NC, OH, OK, PA, RI, SC, SD, TN, TX, VT, VA, WI, and WV.

Virco Inc. Highway 65, South Conway, AR 72032 Phone: 800-448-4726 Fax: 800-396-8232

Customer Service Hours: 7:30 a.m. to 4:30 p.m. (CST)

#### **VIRCO 2018 PRODUCT ASSORTMENT**

This price list describes Virco's large selection of educational and institutional furniture, all of which are stocked, assembled, or made year-round at our factories in Conway, Arkansas, and Torrance, California. Furniture selected from this price list falls into one of three categories for order fulfilment: Quick Ship Models are generally ready to ship in 2-3 days from order acknowledgement; Classroom Basics Models are generally ready to ship in 2-3 weeks from order acknowledgement; while Made-to-Order Models are generally ready to ship in 6-8 weeks from order acknowledgement. Custom orders and orders that require a minimum purchase quantity may require additional manufacturing time. In addition, during the heavy summer months unusually high demand for a specific item may result in longer lead times.

#### **PURCHASE ORDERS**

You can send purchase orders via email to orders@virco.com, by fax, or by phone. All purchase orders must include:

- Your complete billing information, including the billing address, the contact person and their phone number (If you know your Virco account number, please provide that as well)
- Complete shipping information (where the furniture should be sent) including physical address, the contact person and their phone number, and any special delivery requirements (may incur additional shipping charges)
- Requested delivery date range (extremely important see below)

The requested delivery date is a required element of the order. Failure to indicate a delivery date will result in the order shipping as soon as it is ready. Indication of a delivery date that is earlier than the stated lead times for the items on the order will result in the order shipping as soon as it is ready. If a specific delivery date is needed, please indicate a range of dates that are acceptable as it may not be possible to deliver on a specific date. If an order cannot be received until a certain date, please indicate a "not before" date, with the understanding that the order can arrive anytime after that date and will not necessarily arrive the next day. During our peak season of July and August, delivery dates may be extended due to heavy demand for both product and transportation. Accepting orders as soon as they are ready is the best way to ensure your order is fulfilled.

If you are seeking the fastest delivery times, order products from different groups (Quick Ship Models, Classroom Basics Models, Made-to-Order Models) on different purchase orders. Orders with product from mixed groups will be shipped when complete, which will be at the longest model lead time. Any orders for Quick Ship Models only will be shipped as soon as possible, unless otherwise requested. Due to the quick turnaround of these orders, no shipping notification will be provided. Sorry, but we cannot accept C.O.D. orders. We do accept Visa, Master Card, American Express, and Discover as forms of payment.

All orders are confirmed with a printed acknowledgement, which is mailed (or e-mailed on request) to the sold-to address within two days of receipt. Please check the acknowledgement carefully to ensure that your order has been entered correctly. We will make every effort to accommodate requested delivery dates. Some orders may ship sooner than our stated lead-times, especially during winter, spring and fall. Summer lead-times may extend one or two weeks longer than normal. Please note critical delivery dates, such as openings or special events, on your purchase order. This is essential to help us manage your end user's expectations.

#### **INVOICE TERMS**

Virco's invoice terms for credit accounts are 1%, 10 days, or Net 30 days. Customers without a Virco credit line must submit payment at the time of order entry. We also accept major credit cards.

#### **CHANGES OR CANCELLATIONS OF ORDERS**

Purchase orders acknowledged by Virco Inc. cannot be changed or cancelled without Virco Inc.'s consent, which consent may be conditioned upon Customer's agreement to pay increased or additional expenses resulting from the requested change or cancellation, including but not limited to a twenty-five percent (25%) cancellation charge if order is cancelled or changed within a minimum of twenty (20) days prior to expected delivery date as acknowledged. Products with custom options cannot be cancelled or returned.

#### **REDELIVERY AND RESTOCKING CHARGES**

When consignees refuse or are unable to accept delivered orders, we will charge 100% of the original freight cost plus demurrage charges to redeliver the order. Returned orders are subject to a minimum 20% restocking fee. Merchandise returns can only be accepted with prior authorization from Virco's Customer Service Department; moreover, all returned items must be unused and still in their original packaging. Authorization to return merchandise must be approved by Virco Customer Service no later than 90 days after initial delivery. We do not accept returns of custom-made products, and we will refuse returns that are submitted without prior authorization from Virco Customer Service.

#### **HOW TO CALCULATE YOUR PRICING:**

Start with your first column net price (\$0 - \$1,000) to identify all the model numbers you wish to purchase, and multiply the price of each model by the number of units you wish to purchase. This will give you the total value of your order. Then, use this total to identify the proper discount column you will use to obtain the correct net delivered price for each model you will purchase.

Please note: This is also the proper method to identify the correct price for orders that may require inside delivery or full service.

Example:

A customer wishes to purchase 400 - model 2018 chairs, Tailgate delivery, one location per purchase order (see page 2).

The 1st column (\$0-\$1,000) is **\$39.55** per unit.

400 chairs x **\$39.55** = \$15,820.00

This order would qualify for column 4 (\$15,001-\$40,000) discount pricing, which is \$32.77 per chair.

For inside delivery or full service, you must first calculate your order using the **net** Tailgate Delivery price.

For example, to calculate for inside delivery or full service, please use the proper discount from the List Price column:

Example: For inside delivery: \$113.00 (List Price) - 69.6% (Column 4, \$15,001-\$40,000) = **\$34.35** Example: For full service: \$113.00 (List Price) - 65.2% (Column 4, \$15,001-\$40,000) = **\$39.32** 

Net prices shown reflect tailgate delivered prices based on the following discounts from the 2018 F.O.B. Factory Virco Equipment for Educators™ List Price price list:

Customers using US Communities are entitled to discounts based on net volume. The proper way to determine the correct pricing column for a given order is as follows:

Manufacturer's Nar	ne	Percentage Discount for	Manufacturer's Price List by	Dollar Volume	
VIRCO INC.		NET ORDER SIZE	STANDARD DELIVERY (Delivered Tailgate)	INSIDE DELIVERY (No Installation)	FULL SERVICE (Delivered & Installed
ZONE 5	Column 1	\$0 to \$1,000	65.0%	58.0%	20.0%
KS, OK, MO	Column 2	\$1,001 to \$4,000	66.0%	62.6%	57.5%
,,	Column 3	\$4,001 to \$15,000	69.5%	66.5%	61.9%
	Column 4	\$15,001 to \$40,000	71.0%	69.6%	65.2%
	Column 5	\$40,001 to \$100,000	72.0%	70.6%	66.4%
	Column 6	\$100,001 to \$250,000	73.4%	70.1%	68.1%
		\$250,001 and up negotiated			

At Virco, we're committed to providing you with the highest-quality and most cost-effective delivery services. That's because your complete satisfaction - as well as the safety of our employees and of any other personnel at your facility - is of paramount importance. With that in mind, please be aware of the following IMPORTANT CONDITIONS that apply to Virco delivery services:

- STANDARD DELIVERY is included for every item in this price list. Certain Virco products such as mobile cabinets, mobile tables, teachers desks and storage equipment are too heavy for one person to unload. Standard "tailgate delivery" does not include unloading these or any other products. Please be prepared to have your own personnel meet the truck to unload and move the product to its final location.
- Virco's delivery and installation crews must have complete and unobstructed access to buildings in which they will be working. In the event of new construction,
  Virco will not install while construction employees or projects are underway; any buildings in which Virco crews will be working must be turned over to the school
  district or governmental agency. If Virco agrees to perform the installation while construction is underway, additional charges may apply. Installation while contractors are on site can cause delays; and the charge, in these cases, will be \$50.00 per man hour and will be billed to the school district or governmental agency.
- Installation charges include the delivery, set-up and placement of furniture one time only. Virco will not set furniture in place multiple times so that contractors can have sequential access to particular areas of a school. If a contractor moves Virco furniture, for any reason, the contractor will be responsible for returning it to its proper location and will assume full responsibility for any damages as a result of their actions.
- Requests for multiple deliveries due to construction delays will result in additional freight charges. Freight charges will be added to the invoice.
- In rare cases Virco may agree to work under "hard-hat" conditions. In these cases the additional labor charges indicated above will apply. Moreover, hard-hat conditions may delay Virco's attempt to quickly and efficiently perform jobs, and may also incur other charges. These charges will be determined at the job site and will vary from project to project.
- Installation projects have a project scope that includes time required (both in the number of days and hours per day) and the manpower needed. All projects use the calculation of ten-hour work days, five days a week. When construction delays cause Virco crews to work more than ten hours a day, five days a week or when Virco crews are forced to install a project in fewer days than planned, resulting in more hours worked per day all overtime charges will be charged back to the school district or governmental agency.

Note: Should Prevailing Wages be required, installation will have to be quoted for specific project.

#### STEPS TO TAKE WHEN RECEIVING SHIPMENTS

#### **VERIFY COUNT**

Make sure you receive as many cartons as are listed on the delivery receipt. If any shortage is discovered, note exactly how many cartons are short on the carrier's delivery receipt and have the driver note the shortage on your copy.

#### CAREFULLY EXAMINE EACH CARTON FOR DAMAGE

If damage is visible, note this fact on the delivery receipt and have the driver clearly note the damage on your copy. If you suspect that the carton contents may be damaged, insist that the driver remain present while you open the carton and jointly inspect the contents. Any concealed damage discovered should also be noted on the delivery receipt and on your copy. Be sure to retain your copy.

#### IMMEDIATELY AFTER DELIVERY, OPEN ALL CARTONS AND INSPECT FOR CONCEALED DAMAGE

All cartons should be opened and contents inspected for possible concealed damage.

#### REPORT ANY PROBLEMS TO VIRCO CUSTOMER SERVICE IMMEDIATELY (800-448-4726)

If damage is found, details should be reported to Virco immediately. According to ICC regulations, failure to report concealed damage within 15 calendar days of the delivery date could result in the carrier denying the claim and any replacement costs may be your responsibility.

#### STEPS TO TAKE WHEN CARRIER MAKES INSPECTION OF DAMAGED ITEMS

#### HAVE DAMAGED ITEMS IN THE RECEIVING AREA

Make certain that the damaged items have not been moved from the receiving area. Allow the inspector to inspect the damaged items, cartons, inner packing materials and freight bill. Be sure to retain your delivery receipt since it will be needed as supporting documentation when the claim is filed.

#### AFTER THE INSPECTOR FILLS OUT THE REPORT, READ IT CAREFULLY BEFORE SIGNING

If you do not agree with any statements made by the inspector on the report, do not sign it. Unless repairs will be completely satisfactory, be sure the inspector requests replacement on the inspection report. A new item can be ordered only if the report specifies "replace."

#### CONTINUE TO RETAIN DAMAGED MERCHANDISE

Even though the inspection has been completed, damaged items cannot be used or disposed of without written permission from the carrier or Virco. After the claim has been settled, the carrier will either pick-up the damaged items or send a letter asking you to dispose of the merchandise.

#### TERRITORY SALES MANAGER CONTACT AND TERRITORY INFORMATION:

#### **KANSAS**

#### **CHRISTINA BOYKIN**

ChristinaBoykin@virco.com • 1-800-448-4726, ext. 1550

Counties of Barber, Butler Chautauqua, Clark, Comanche, Cowley, Elk, Ford, Grant, Gray, Harper, Haskell, Kingman, Kiowa, Meade, Morton, Pratt, Sedgwick, Seward, Stanton, Stevens, and Summer.

#### **DAVID GOETZ**

DavidGoetz@virco.com • 1-800-448-4726, ext. 1588

Counties of Allen, Anderson, Atchison, Barton, Bourbon, Brown, Chase, Cherokee, Cheyenne, Clay, Cloud, Coffey, Crawford, Decatur, Dickenson, Doniphan, Douglas, Edwards, Ellis, Ellsworth, Finney, Franklin, Geary, Gove, Graham, Greeley, Greenwood, Hamilton, Harvey, Hodgeman, Jackson, Jefferson, Jewell, Kearny, Labette, Lane, Leavenworth, Lincoln, Linn, Logan, Lyon, Marion, Marshall, McPherson, Miami, Mitchell, Montgomery, Nemaha, Neosho, Ness, Norton, Osage, Osborne, Ottawa, Pawnee, Phillips, Pottawatomie, Rawlins, Reno, Republic, Rice, Riley, Rooks, Russell, Rush, Scott, Shawnee, Sheridan, Sherman, Smith, Stafford, Thomas, Trego, Wabaunsee, Wallace, Washington, Wichita, Wilson, Woodson, and Wyandotte.

#### **MISSOURI**

#### **DAVID GOETZ**

DavidGoetz@virco.com • 1-800-448-4726, ext. 1588

Territory: Counties of Andrew, Atchison, Barry, Barton, Bates, Benton, Buchanan, Caldwell, Carroll, Cass, Cedar, Christian, Clay, Clinton, Dade, Dallas, Daviess, Dekalb, Gentry, Green, Grundy, Harrison, Henry, Hickory, Holt, Jackson, Jasper, Johnson, Lafayette, Lawrence, Lawson, Livingston, McDonald, Mercer, Newton, Nodaway, Pettis, Platte, Polk, Saline, St. Clair, Stone, Taney, Vernon, Webster and Worth.

#### **MIKE BECKHAM**

MikeBeckham@virco.com • 800-448-4726, ext. 1503

Territory: Counties of Adair, Audrain, Bollinger, Boone, Butler, Callaway, Camden, Cape Girardeau, Carter, Chariton, Clark, Cole, Cooper, Crawford, Dent, Douglas, Dunklin, Franklin, Gasconade, Howard, Howell, Iron, Jefferson, Knox, Laclede, Lewis, Lincoln, Linn, Macon, Madison, Maries, Marion, Miller, Mississippi, Monroe, Moniteau, Montgomery, Morgan, New Madrid, Oregon, Osage, Ozark, Pemiscot, Perry, Phelps, Pike, Pulaski, Putnam, Ralls, Randolph, Reynolds, Ripley, Saint Charles, Saint Francois, Saint Louis, Sainte Genevieve, Schuyler, Scotland, Scott, Shannon, Shelby, Stoddard, Sullivan, Texas, Warren, Washington, Wayne and Wright.

#### **OKLAHOMA**

#### **CHRISTINA BOYKIN**

ChristinaBoykin@virco.com • 1-800-448-4726, ext. 1550

## **COLORS, FINISHES & LEAD-TIMES**

Virco's extensive product solutions – including custom engineered solutions – are available in a wide range of colors and finishes with corresponding lead-times as described below.

#### **QUICK SHIP**

- Specific models and color combinations for expedited delivery.
- Quick Ship Items are in stock and ready to ship quickly, usually in 2 3 days.
- To ship in 2 3 days, all models on an order must be from the Quick Ship list. If any item is not from the Quick Ship list, the entire order will be shipped at the time the longest lead item is ready.
- QUICK SHIP models selections shown on pages 2 to 13 of this price list.

#### **CLASSROOM BASICS**

- Expanded products and color combinations.
- Classroom Basics models are assembled upon receipt of an order from components we stock and are usually ready to ship in 2 - 3 weeks.
- Classroom Basics orders must consist exclusively of Quick Ship and/or Classroom Basics models and color combinations, otherwise the lead time will be extended.
- CLASSROOM BASICS models selections shown on pages 16 to 33 of this price list.

## VIRCO'S FULL PALETTE OF COLORS, FABRICS, LAMINATES AND FINISHES (MADE-TO-ORDER Models)

Virco's full palette of standard colors and finishes as shown on pages xi - xii of this price list.

- Models not included in Quick Ship or Classroom Basics are Made-to-Order (Made) and are usually ready within 6 8 weeks from order placement.
- Optional upholstery listed on page xiii may be subject to extended lead-times depending on the material suppliers inventory and/or production schedule.
- MADE-TO-ORDER models selections shown on pages 36 to 169 of this price list.

#### **CUSTOM COLORS, FABRICS, LAMINATES, FINISHES, AND MINIMUM ORDERS**

- In addition to our Stocked and Assembled palettes, we offer a broad range of colors and finishes which are available in minimum order quantities (varies by model) and/or with a set-up fee (\$250 \$1000).
- Because of the capabilities and processes available in our U.S. Factories, we have the ability to do custom color matches from samples or swatches with minimum quantities and a set-up fee (varies by model).
- On wood-substrate tables and laminated work surfaces, we offer custom patterns and edge treatments, including logo designs and school mascots with minimum quantities and a set-up fee (varies).
- Custom finishes are quoted on a project-by-project basis and require purchase of complete production including any over-runs.
- Please contact your Virco sales representative for more information.

#### **CUSTOM ENGINEERED SOLUTIONS**

- In some cases, your project may require customized engineering solutions. This is sometimes
  the case in refurbishment or retrofit projects, where a certain number of furniture pieces –
  including modified versions of standard products have to fit into an 'as-built' pre-existing space.
- Our in-house engineers and domestic factories are uniquely positioned to design, prototype, and test such solutions, to help insure that your custom requirement also meets BIFMA industry standards for safety and reliability, as well as Federal ADA guidelines and standards.
- Custom Engineered Solutions are quoted on a project-by-project basis and require minimums, setup fees, and extended lead-times.
- Please contact your Virco sales representative for more information.

#### **SOFT PLASTICS (Standard)**

(Seats and Book Boxes)

BLACK - BLK01 CHOCOLATE - BRN14 COBALT BLUE - BLU65 FOREST GREEN - GRN75 GRAPHITE - GRY41 GREEN APPLE - GRN12 NAVY - BLU51 PURPLE IRIS - PUR43 RED - RED70 SKY BLUE - BLU40 SQUASH - YLW47 WINE - RED50

#### SOFT PLASTICS (Minimums)

(Require minimum quantity/set-up fee)

ADOBE - BRN42 ARCTIC WHITE - WHT74 CORAL - RED53 CUCUMBER - GRN34 DRIFTWOOD - WHT21 DUSK - BRN55 ECLIPSE - GRY11 FUCHSIA - RED72 **GOLD FINCH - GLD22** GUAVA - RFD75 HORIZON - BLU14 HYACINTH - BLU44 **KELLY GREEN - GRN15\*** LAVENDER - PUR45 LEMON YELLOW - YLW45\* MOONSTONE - GRY05 MOSS - GRN77 PAPAYA - YLW44 PAPRIKA - ORG31 PINK - RED73 SEA MIST - GRN07 SUNSET - ORG30 TEAL - GRN11 TURQUOISE - BLU45 WILLOW - GRN13 WISTERIA - PUR65 VAPOR - GRY65 \*Not available on stools and stool tables.

## PARISON SERIES with UPHOLSTERED SEATS

ADOBE-BRN42-BRN654
ARCTIC WHITE-WHT74-BLK656
BLACK - BLK01-BLK656
CHOCOLATE-BRN14-BLK656
DRIFTWOOD WHT21-BRN655
GRAPHITE-GRY41-BLK656
HORIZON-BLU14-BLU652
NAVY-BLU51-BLU653
RED-RED70-BLK656
SEA MIST-GRN07-BLK656
SQUASH-YLW47-BLK656
SUNSET-ORG30-BLK656
TURQUOISE-BLU45-BLK656
WILLOW-GRN13-GRN651

## HARD PLASTIC & FRW™ SEATS & BACKS (Standard)

BLACK - BLK01 FOREST GREEN - GRN75 NAVY - BLU51 RED - RED70 SANDSTONE - BRN96 SKY BLUE - BLU40 WINE - RED50

# FRW™ SEATS & BACKS (Minimums)

(Require minimum quantity/set-up fee)

CHOCOLATE - BRN14 CORAL - RED53 FUCHSIA - RED72 **GRAPHITE - GRY41 GREEN APPLE - GRN12** INDIGO - BLU61 LAGOON - BLU50 MERLOT - RED60 NATURAL - BRN62 PAPAYA - YLW44 PINE - GRN85 PINK - RED73 RAVEN - BLK21 SEA MIST - GRN07 SQUASH - YLW47 STRAWBERRY - RED80

A note on ZUMAfrd™ Hard Plastic Colors: Due to the high recycled content and visible grain patterns in ZUMAfrd products, you may notice slight color variations among individual items.

# HARD PLASTIC TOPS (Standard)

FUSION MAPLE - BRN38 GREY NEBULA - GRY91 MEDIUM OAK - OAK84 SANDSTONE - BRN96

# HARD PLASTIC TOPS (Minimums)

(Require minimum quantity/set-up fee)

ASIAN SAND - MPL08 DRY CREEK PLUM - OAK72 LOOKS LIKATRE - WHT66 THUNDERSTORM - WAL77

# LAMINATES FOR STUDENT DESKS

#### (Standard)

FUSION MAPLE - MPL385 GREY NEBULA - GRY091 MEDIUM OAK - OAK084 WALNUT - WAL078

# LAMINATES FOR STUDENT DESKS (Minimums)

(Require minimum quantity/set-up fee)

ANTIQUE WHITE - WHT001 ASIAN SAND - MPL008 ATLANTIS - BLU043 BEIGE NEBULA - BRN417 **BILTMORE CHERRY - MHG588 BRONZE LEGACY - BRN416** CARMEL SAGAWOOD - WOD619 CLOUD NEBULA - BLU092 DRY CREEK PLUM - OAK072 **GRAPHITE NEBULA - BLK535** GREY - GRY005 **GREY GLACE - GRY065 HOLLYBERRY - RED431** LOOKS LIKATRE - WHT066 MARIGOLD - YLW031 NATURAL TIGRIS - BRN697 PEPPERDUST - BRN039 SHADOW - BRN415 WHITE NEBULA - GRY074 WILD CHERRY - MHG586

# LAMINATES FOR TABLES (Standard)

ASIAN SAND - MPL008
CARMEL SAGAWOOD - WOD619
DRY CREEK PLUM - OAK072
FUSION MAPLE - MPL385\*
GREY NEBULA - GRY091\*
LOOKS LIKATRE - WHT066
MEDIUM OAK - OAK084\*
WALNUT - WAL078\*
WILD CHERRY - MHG586

\*For mobile cabinets, steel-frame bookcases and 6000 Series folding tables, the standard finishes are thermofused Grey Nebula, Fusion Maple, Medium Oak and Walnut.

# LAMINATES FOR TABLES (Minimums)

(Require minimum quantity/set-up fee)

ANTIQUE WHITE - WHT001
ATLANTIS - BLU043
BEIGE NEBULA - BRN417
BILTMORE CHERRY - MHG588
BRONZE LEGACY - BRN416
CLOUD NEBULA - BLU092
GRAPHITE NEBULA - BLK535
GREY - GRY005
GREY GLACE - GRY065
HOLLYBERRY - RED431
MARIGOLD - YLW031
NATURAL TIGRIS - BRN697
PEPPERDUST - BRN039
SHADOW - BRN415
WHITE NEBULA - GRY074

#### DRY ERASE LAMINATES

(Require minimum quantity/set-up fee)

DE FOLKSTONE GRAY - GRY069 DE ICE WHITE - WHT067 DE NEUTRA - BRN068

#### WOOD STAIN FINISHES For Plywood Seats and Backs (Standard)

BLACK - BLK01 CHARCOAL GREY - GRY17 CLEAR - CLR CLASSIC BLACK - BLK16 DEEP OCEAN - BLU15 FRUIT PUNCH - RED19

# WOOD STAIN FINISHES For Plywood Seats and Backs (Minimums)

(Require minimum quantity/set-up fee)

GREEN TEA - GRN18 MUSTARD - YLW21 NATURAL BEIGE - BRN24 ORIENTAL GINGER - BRN27 PARCHMENT - WHT07 RED MAHOGANY - RED81 SMOKE - GRY22

#### FRAME FINISHES (Standard)

CHAR BLACK - BLK01 CHROME - CHRM SILVER MIST - GRY02

#### \*FRAME FINISHES (Minimums)

(Require minimum quantity/set-up fee)

ADOBE - BRN42
CLEAR COAT - CLR\*\*
ECLIPSE - GRY11
EL DORADO BRONZE - GLD93
ESPRESSO - BRN26
FOREST GREEN - GRN75
GOLDEN BRONZE - GLD91
MOONSTONE - GRY05
NATURAL STEEL - NST❖
NAVY - BLU51
RED - RED70
SQUASH - YLW47

- \*Mocha (BRN16) is only available on models 162, 165 & 168 folding chairs.
- \*\*Virco's Clear Coat is a transparent secondary powder coat finish that adds extra sheen and protection to other Virco paint finishes over which it is applied. Please note, however, that Clear Coat cannot be used as a secondary finish over Virco's Natural Steel paint finish.
- ❖ Virco's Natural Steel is a transparent gloss powder coat that is applied to a raw material frame resulting in an industrial looking finish.

#### EDGE BANDING (3/4" Profile)



- · Bookcases (Steel-Frame)
- Mobile Cabinets (Steel-Frame)
- 6000 & 62000 Series Folding Tables
- · Mobile Tables

**COLORS** 

CHAR BLACK - BLK01 FUSION MAPLE - BRN38

#### EDGE BANDING (11/8" Profile)



- 4000 Series
- 5000 Series Tables and Desks
- 540 Series
- 5700 Series
- 6800 Series
- 8700 Series
- Café Tops
- · Flip-Top Technology Tables
- HWT Series
- · Model 878 Student Desk
- Molecule Desks

#### **COLORS**

ADOBE - BRN42 CHAR BLACK - BLK01 COBALT BLUE - BLU65 FOREST GREEN - GRN75 FUSION MAPLE - BRN38 GREEN APPLE - GRN12 NAVY - BLU51 PURPLE IRIS - PUR43 RED - RED70 SKY BLUE - BLU40 SQUASH - YLW47

#### EDGE BANDING (11/8" Profile)



- CT Series
- · Lunada Tables
- Parameter® Series
- Plateau<sup>®</sup> Series
- Tetra Series
- TEXT® Series Tables
- TEXT Help Desks
- Textameter<sup>™</sup> Series
- ZBOOM DesksZUMA 2-Student & Wheelchair Desks

#### COLORS

ADOBE - BRN42
BLOND TUSCANI - BRN09
CARMEL SAGAWOOD - BRN61
CHAR BLACK - BLK01
ECLIPSE - GRY11
FUSION MAPLE - BRN38
GOLDEN ALLUSION - GLD01
MOONSTONE - GRY05
WINDSOR CHERRY - MHG67

#### **EDGE TREATMENTS**

Edge treatments for %/16" particleboard high-pressure laminated tops for single pupil desks, chair desks, combo units, and the 165 folding chair tablet arm, have the following standard color combinations:

- Grey Nebula with Black painted edge finish
- Medium Oak with Clear lacquered edge finish
- Fusion Maple with Clear lacquered edge finish
- Walnut with Clear lacquered edge finish

# LACQUERED EDGE FINISH (Standard)

BLACK - BLK01 CLEAR - CLR

## LACQUERED EDGE FINISH (Minimums)

(Require minimum quantity/set-up fee)

RED MAHOGANY - RED81 SMOKE - GRY22

#### **SURE EDGE® TREATMENT**

ADOBE - BRN42
BLOND TUSCANI - BRN09
CHAR BLACK - BLK01
COBALT BLUE - BLU65
ECLIPSE - GRY11
FOREST GREEN - GRN75
GOLDEN ALLUSION - GLD01
GREEN APPLE - GRN12
FUSION MAPLE - BRN38
MOONSTONE - GRY05
NAVY - BLU51
PURPLE IRIS - PUR43
RED - RED70
SKY BLUE - BLU40
SQUASH - YLW47

#### VINYL UPHOLSTERY

LINEN BLACK - BLK149
LINEN BURGUNDY - RED140
LINEN GREY - GRY142
LINEN SLATE BLUE - BLU141
LINEN TAN - BRN146
SELECT BLACK - BLK134\*
SELECT BROWN - BRN136\*
SELECT RED - RED130\*
SELECT SILVER MIST - GRY132\*
ULTRATEXHYDE CARIB - BLU151

\*SELECT vinyl is only available for use with models 168, 8917 and 8926.

#### **FABRIC UPHOLSTERY (Standard)**

CONFETTI BURGUNDY - RED216 **CONFETTI GREY - GRY215** CONFETTI NAVY - BLU214 CONFETTI BLACK - BLK258 EXPRESS 2334 ONYX - BLK261 EXPRESS 2334 GRAPHITE - GRY265 EXPRESS 2334 QUARRY BLUE - BLU263 EXPRESS 2334 MIDNIGHT - BLU266 EXPRESS 2334 MULBERRY - RED267 EXPRESS 6600 BLACK - BLK259 EXPRESS 6600 GREY - GRY259 PACIFICA GRAPHITE - GRY212 PACIFICA BLUE SAPPHIRE - BLU211 SEDONA JAVA - BRN202 SEDONA LODEN - GRN203 SEDONA OCEAN - BLU205 SEDONA PASSION - RED208 SEDONA RUBY - RED201 SEDONA SAILOR - BLU204 SEDONA WINTERGREEN - GRN206

#### **FABRIC UPHOLSTERY (Minimums)**

(Require minimum quantity/set-up fee)

EXPRESS 2334 GOOSE - BRN262 EXPRESS 2334 WILLOW - GRN264 PACIFICA WINEBERRY - RED213

# **OPTIONAL UPHOLSTERY (Require minimum quantity/set-up fee)**

#### **GROUP A UPHOLSTERY**

Includes C.O.M. fabric (Customers Own Material)

 Pattern (Swatch Card)
 Mill

 Ranchide
 Intex Plastics

 Sherpa/Shire
 Absecon Mills

 Ultratexhyde
 Intex Plastics

### GROUP B UPHOLSTERY

 Pattern (Swatch Card)
 Mill

 Interweave
 TAHOE LLC FABRICS

 Neptune
 TAHOE LLC FABRICS

 Tea Time, Fandango, Gavotte
 Culp Contract Fabrics

 Venus
 TAHOE LLC FABRICS

## GROUP C UPHOLSTERY

Pattern (Swatch Card)	Mill
Dolphin (Design Medium)	Uniroyal Naugahyde
Enigma	Douglass Industries
Maze	Douglass Industries
Open House 2334	Guilford of Maine
Universal (Design Medium)	Uniroyal Naugahyde

## GROUP D UPHOLSTERY

Pattern (Swatch Card)	Mill
All American (Design Medium)	Uniroyal Naugahyde
Allure (Design Medium)	Uniroyal Naugahyde
Bamboo	Geo. Sheard Fabrics
Bounce (Classic Impressions)	Douglass Industries
Bourbon Street (Design Medium)	Uniroyal Naugahyde
Burkshire (Design Medium)	Uniroyal Naugahyde
Canyon (Studio)	Nassimi
Chameã II (Design Medium)	Uniroyal Naugahyde
Electricity (Classic Impressions)	Douglass Industries
English Pub (Design Medium)	Uniroyal Naugahyde
Eternity (Classic Impressions)	Douglass Industries
Expressions (Design Medium)	Uniroyal Naugahyde
Frequent (Classic Impressions)	Douglass Industries
Gradient (Classic Impressions)	Douglass Industries
Link (Classic Impressions)	Douglass Industries
Marblestone (Design Medium)	Uniroyal Naugahyde
NaugaLeather (Design Medium)	Uniroyal Naugahyde
NaugaSoft (Design Medium)	Uniroyal Naugahyde
Neochrome III (Design Medium)	Uniroyal Naugahyde
Pacifica (Virco Standard Upholstery)	Geo. Sheard Fabrics
Persuasion (Studio)	Nassimi
Phoenix (Studio)	Nassimi
Quadra	Geo. Sheard Fabrics
Quartz	Geo. Sheard Fabrics
Rouge II (Design Medium)	Uniroyal Naugahyde
Smarties	Geo. Sheard Fabrics
Spirit Millennium (Design Medium)	Uniroyal Naugahyde
Spout (Classic Impressions)	Douglass Industries
Sta-Soft (Design Medium)	Uniroyal Naugahyde
Stratford (Design Medium)	Uniroyal Naugahyde
Tekno	Geo. Sheard Fabrics
Twilight (Design Medium)	Uniroyal Naugahyde
Vibe (Studio)	Nassimi
Zodiac (Design Medium)	Uniroyal Naugahyde

X

## **TABLE OF CONTENTS**

ART FURNITURE & EQUIPMENT	122
BUILDING SERVICES	135-136
CAFE TABLE AND SEATING	112-117
Analogy Series Stools	116
Café Table Tops & Bases	112-113
Civitas Café Table Tops & Bases	114-115
Civitas Plywood Series	116
Lunada® Series Café Table Bases	113
Sage™ Series Stools	116
ZUMA® Series Stools	117
ZUMAfrd™ Series Stools	117
CLASSROOM BASICS	14-33
CLASSROOM FURNITURE	36-77
120 Series	
121 Series	
122 Series	
123 Series	
125 Series	
2000 Series	•
3000 Series	
3300 Series	
5000 Series	
540 Series	
72 Series	
723 Series	
751 Series Lift-Lid Desks	
765 Series Jr. Executive Desks	
785 Series Open-Front Desks	
7900 Series Desks	
871 Series Cantilever-Leg Desks	
873 Series	
9000 Series	
Analogy™ Series	
Civitas™ Series	
Instructor Media Towers and Stations	
I.Q.® Series	
Metaphor® Series	
Metonymy Series	
Molecule Series	
N2 Series	
Parison Series	
Sage™ Series	
Sigma® Series	
Telos® Series	
Tetra™ Series	
Textameter™ Series	
Text® Series (Student Desks)	
ZUMA® Series	
ZUMAfrd™ Series	66

EARLY CHILDHOOD FURNITURE & EQUIPMENT	123-126
Art Stations	124
Book Display Stands	
Play Time	
Play Time Seating	
Storage Cabinets	
Storage Lockers	126
Teaching and Learning Rugs	123
Teaching Easels	124
Wood Chairs and Tables	123
Wood Rockers	
HANDLING & STORAGE EQUIPMENT	13, 166-167
LIBRARY FURNITURE & EQUIPMENT	118-121
Circulation Desk Components & Stands	
Library Book Cart	
Library Shelving	120-121
Library Tables & Chairs	
Literature Racks	
Mail and Literature Sorter	
Plateau® Library & Technology Tables	118-119
Library Step Stool	
MULTI-PURPOSE CHAIRS	127-132
190 Series Folding Chairs	
8800 Series - Comfort Stacker™	
8800 Series - Convention Center Stack Chair	•
8900 Series	
Folding Chairs	
Sage Contract Series	
Ultrastack™ Chair	
Virtuoso® Series	

## **TABLE OF CONTENTS**

OFFICE & ADMINISTRATION FURNITURE137-165	TABLES 78	-111
4300 Series	4000 Series	<del>)</del> -81
4400 Series	5000 Series	2-83
53 Series	5700 Series	5, 84
53 Series Lateral Files	6000 Series	109
53 Series Vertical Files31, 159	62000 Series	.110
53 Series Metal Storage Cabinets	6800 Series	7, 90
53 Series Wardrobe Towers	7900 Series	. 111
54 Series Vertical Files	8700 Series Computer Tables	5-87
Bookcases	Core-a-Gator® Folding Tables	110
Divider Panels137	CT Series	.102
Fire-Resistant Vertical File160	Flip-Top Technology Tables11, 27,	103
Lounge & Reception Furniture	Future Access® Series84	1-85
Mesh-Back Office Chairs	HWT Technology Tables	104
Mobile Storage Cabinets	Lunada® Series	90
Parameter® Series140-153	Makerspace Series Tables	78
Plateau Series Bookcases157	MT Series Mobile Tables27,	105
Plateau® Series Office Solutions138-139	MTB Series Bench Tables11, 28,	106
Plateau Series Mobile Storage Cabinets	MTC Convertible Bench Tables	108
TEXT® Series Help Desks154-155	MTS Series Stool Tables	-108
OPTIONAL ACCESSORIES	Plateau® Series	1-93
	Science Lab Demonstration Table	89
PRESENTATION FURNITURE & EQUIPMENT	Steel-Frame Science Tables	i, 89
AV Carts	Study Carrels	87
Lecterns	Tetra™ Series99	3-95
Plateau® Presentation Station	Text Series Tables	5-99
Presentation Stations	Text Series Tables with Post-Formed Tops	.101
Presentation Furniture	Text Series Tilt-Top Tables	100
Projection Screens	Text Series Hinged Wire Trough Tables	.101
TEXT® Presentation Station133	Wood-Frame Science Tables	i, 88
QUICK SHIP MODELS1-13	PRODUCT INDEX	-175
	GENERAL INFORMATION	
	VIRCO & THE ENVIRONMENT	

# 2018 QUICK SHIP MODELS PRODUCT LISTINGS

Pages 2-13



In this section you will find a selection of models and colors that Virco can ship quickly, usually within 3 business days or less as part of our Stocked program. See below for program details.

- These product and color combinations are the best choice for last-minute orders or those requiring expedited delivery.
- The colors in this program are broadly applicable for many venues and settings.
- Quick Ship models ship within 3 business days or less, under most circumstances.
- To receive this expedited service, Quick Ship model orders must consist exclusively of Quick Ship models and color combinations or the lead time will be extended.
- Orders with a mixture of Quick Ship and non-Quick Ship items will ship within 2 6 weeks or less of order entry, depending on the models ordered. Custom models may take longer.

1

<b>QUICK SHIP M</b>	ODELS						SOLD IN F	ULL CARTON	S ONL
		List Price			(Tailgate	Net Price)			Unit
Model No.	Description	F.O.B. Warehouse	\$0- \$1,000	\$1,001- \$4,000	\$4,001- \$15,000	\$15,001- \$40,000	\$40,001- \$100,000	\$100,001- \$250,000	Pe Ctn
400 CEDIEC CAR	1-								
120 SERIES - Stoo	polypropylene seat, steel-base swivel glides.								
1201927SG-BLU51-CHRM	19"-27" adjustable seat height.	195.00	68.25	66.30	59.48	56.55	54.60	51.87	2
	Colors: Navy seat/Chrome frame								
121 SERIES - Stoo	S (Martest® 21 Hard Plastic)								
	21 hard plastic seat, nylon-base swivel glides.								
12118-BRN96-CHRM	17 <sup>9</sup> / <sub>•</sub> " seat height. Colors: Sandstone seat/Chrome frame	242.00	84.70	82.28	73.81	70.18	67.76	64.37	2
12124-BRN96-CHRM	23 <sup>7</sup> /s" seat height.	252.00	88.20	85.68	76.86	73.08	70.56	67.03	2
12130-BRN96-CHRM	Colors: Sandstone seat/Chrome frame	262.00	02.05	90.40	90.22	76.07	72.64	60.06	_
1213U-BRN96-CHRM	29 <sup>3</sup> / <sub>*</sub> " seat height. Colors: Sandstone seat/Chrome frame	263.00	92.05	89.42	80.22	76.27	73.64	69.96	2
1211927SG-BRN96-CHRM	19"-27" adjustable seat height, steel-base swivel glides only. Colors: Sandstone seat/Chrome frame	263.00	92.05	89.42	80.22	76.27	73.64	69.96	2
122 SERIES - Stoo	le .	,							
	with a Masonite® inset, steel-base swivel glides.								
1221927SG - GRY02	19"-27" adjustable seat height, steel-base swivel glides only.	196.00	68.60	66.64	59.78	56.84	54.88	52.14	2
	Colors: Silver Mist frame								
2000 SERIES - 4-L	eg Stack Chairs								
Tubular steel frame, one-piece molded	polypropylene shell, nylon-base swivel glides.								
2012-BLK01-CHRM	12" seat height. Colors: Black seat/Chrome frame	95.00	33.25	32.30	28.98	27.55	26.60	25.27	4
2012-BLU51-CHRM	12" seat height.	1							
2014-BLK01-CHRM	Colors: Navy seat/Chrome frame  14" seat height.	95.00	33.25	32.30	28.98	27.55	26.60	25.27	4
2014-BLU51-CHRM	Colors: Black seat/Chrome frame  14" seat height.	-							
204C DLVO4 OLIDM	Colors: Navy seat/Chrome frame  16" seat height.	108.00	37.80	36.72	32.94	31.32	30.24	28.73	4
2016-BLK01-CHRM	Colors: Black seat/Chrome frame	100.00	37.00	30.72	32.94	31.32	30.24	20.73	4
2016-BLU51-CHRM	16" seat height. Colors: Navy seat/Chrome frame								
2018-BLK01-CHRM	18" seat height. Colors: Black seat/Chrome frame	113.00	39.55	38.42	34.47	32.77	31.64	30.06	4
2018-BLU51-CHRM	18" seat height. Colors: Navy seat/Chrome frame								
	Colors. Navy Searchonie Iranie								
2000 SERIES - Mol	bile Task Chairs								
Tubular steel legs, one-piece, extra-larg	e shell molded polypropylene shell, seat and back pads, four 2" dual-v	vheel swivel cast		T	ble chromed.		th carpeted and	d non-carpeted	_
2050ELP-BLU51-BLU204-CHRM	19" seat height, extra-large seat.  Colors: Navy seat/Sedona Sailor fabric/Chrome frame	246.00	86.10	83.64	75.03	71.34	68.88	65.44	2
3000 SERIES - 4-L	eg Stack Chairs	,			,				
	21 hard plastic seat and back, nylon-base swivel glides.								
3012-BLU51-CHRM	12" seat height. Colors: Navy seat/Chrome frame	202.00	70.70	68.68	61.61	58.58	56.56	53.73	4
3014-BLU51-CHRM	14" seat height.	202.00	70.70	68.68	61.61	58.58	56.56	53.73	4
3016-BLU51-CHRM	Colors: Navy seat/Chrome frame  16" seat height.	216.00	75.60	73.44	65.88	62.64	60.48	57.46	4
3018-BLU51-CHRM	Colors: Navy seat/Chrome frame  18" seat height.	222.00	77.70	75.48	67.71	64.38	62.16	59.05	4
	Colors: Navy seat/Chrome frame								
3000 SERIES - Cha	air Desks								
Tubular steel frame, molded Martest®	21 hard plastic seat and back, nylon-base swivel glides. Models are a	vailable with an	RW™ hard pl	astic work surfa	ace.				
3400BRM-BLU51-BRN96-CHRM	18" x 24" hard plastic top, bookrack. Colors: Navy seat/Sandstone top/Chrome frame	494.00	172.90	167.96	150.67	143.26	138.32	131.40	2
3700BRM-BLU51-BRN96-CHRM	14½" x 20" x 28" hard plastic top, bookrack	485.00	169.75	164.90	147.93	140.65	135.80	129.01	3



 $14^{1/2}$ " x 20" x 28" hard plastic top, bookrack.

Colors: Navy seat/Sandstone top/Chrome frame

485.00

169.75

164.90

147.93

140.65

135.80

129.01

2

3700BRM-BLU51-BRN96-CHRM

<b>QUICK SHIP MOD</b>	ELS						SOLD IN F	ULL CARTONS	S ONLY
		List Price			(Tailgate	Net Price)			Units
		F.O.B.	\$0-	\$1,001-	\$4,001-	\$15,001-	\$40,001-	\$100,001-	Per
Model No.	Description	Warehouse	\$1,000	\$4,000	\$15,000	\$40,000	\$100,000	\$250,000	Ctn.







R	9010-BLK01-CHRM	10" seat height. Colors: Black seat/Chrome frame	95.00	33.25	32.30	28.98	27.55	26.60	25.27	4	
1	9010-BLU51-CHRM	10" seat height. Colors: Navy seat/Chrome frame									
	9012-BLK01-CHRM	12" seat height. Colors: Black seat/Chrome frame	95.00	33.25	32.30	28.98	27.55	26.60	25.27	4	
	9012-BLU51-CHRM	12" seat height. Colors: Navy seat/Chrome frame									
ì	9014-BLK01-CHRM	14" seat height. Colors: Black seat/Chrome frame	95.00	33.25	32.30	28.98	27.55	26.60	25.27	4	
1	9014-BLU51-CHRM	14" seat height. Colors: Navy seat/Chrome frame									
	9016-BLK01-CHRM	16" seat height. Colors: Black seat/Chrome frame	108.00	37.80	36.72	32.94	31.32	30.24	28.73	4	
	9016-BLU51-CHRM	16" seat height. Colors: Navy seat/Chrome frame									
1	9018-BLK01-CHRM	18" seat height. Colors: Black seat/Chrome frame	113.00	39.55	38.42	34.47	32.77	31.64	30.06	4	
1	9018-BLU51-CHRM	18" seat height. Colors: Navy seat/Chrome frame									

#### 9000 SERIES - Mobile Task Chairs

9000 SERIES - 4-Leg Stack Chairs Tubular steel frame, one-piece molded polyethylene shell, nylon-base swivel glides.

Tubular steel legs, one-piece, molded polyethylene shell, four 2" dual-wheel swivel casters. Chairs with seat and back pads consist of polyurethane foam covered with fabric. Metal surfaces are available chromed. For use on both carpeted and non-carpeted floors.



9050P-BLK01-BLK259-CHRM	18" seat height, upholstered seat and back pads. Colors: Black seat/Express Black fabric/Chrome frame	221.00	77.35	75.14	67.41	64.09	61.88	58.79	2
9050P-BLU51-BLU204-CHRM	18" seat height, upholstered seat and back pads. Colors: Navy seat/Sedona Sailor fabric/Chrome frame								





9000 SERIES - Chair Desks

Tubular steel frame, one-piece molded polyethylene shell. Models are available with a particleboard-core high-pressure laminate work surface with beveled and lacquer-sealed edges. Nylon-base swivel glides. 18" x 24" laminate top, bookrack. 127.75 124.10 111.33 105.85 102.20 97.09 9400BR-BLU51-OAK084CLR-CHRM 365.00 2  ${\tt Colors: Navy seat/Medium \ Oak \ top/Clear \ lacquer \ edge/Chrome}$ frame 9700BR-BLU51-OAK084CLR-CHRM 20" x 251/2" x 12" laminate top, bookrack. 349.00 122.15 118.66 106.45 101.21 97.72 92.83 2 Colors: Navy seat/Medium Oak top/Clear lacquer edge/Chrome











	ANALOGY <sup>TM</sup> SERIES - Tubular steel frame, one-piece molded polyp									
7	AN14-BLK01-CHRM	14" seat height. Colors: Black seat/Chrome frame	137.00	47.95	46.58	41.79	39.73	38.36	36.44	5
-1	AN14-BLU51-CHRM	14" seat height. Colors: Navy seat/Chrome frame								
7	AN16-BLK01-CHRM	16" seat height. Colors: Black seat/Chrome frame	158.00	55.30	53.72	48.19	45.82	44.24	42.03	5
	AN16-BLU51-CHRM	16" seat height. Colors: Navy seat/Chrome frame								
<b>'</b>	AN18-BLK01-CHRM	18" seat height. Colors: Black seat/Chrome frame	179.00	62.65	60.86	54.60	51.91	50.12	47.61	4
	AN18-BLU51-CHRM	18" seat height. Colors: Navy seat/Chrome frame								
	AN18EL-BLK01-CHRM	181/z" seat height, extra-large seat. Colors: Black seat/Chrome frame	205.00	71.75	69.70	62.53	59.45	57.40	54.53	4
	AN18EL-BLU51-CHRM	181/2" seat height, extra-large seat. Colors: Navy seat/Chrome frame								

<b>QUICK SHIP MOD</b>						SOLD IN F	ULL CARTONS	S ONLY	
		List Price	(Tailgate Net Price)				Units		
		F.O.B.	\$0-	\$1,001-	\$4,001-	\$15,001-	\$40,001-	\$100,001-	Per
Model No.	Description	Warehouse	\$1,000	\$4,000	\$15,000	\$40,000	\$100,000	\$250,000	Ctn.

137.00

137.00

158.00

179.00

47.95

47.95

55.30

62.65

46.58

46.58

53.72

60.86

41.79

48.19

54.60

39.73

45.82

51.91

38.36

38.36

44.24

50.12

5

5

4

4

42.03

47.61



N912-BLK01-CHRM

N912-BLU51-CHRM N914-BLK01-CHRM

N914-BLU51-CHRM

N916-BLK01-CHRM

N916-BLU51-CHRM

N918-BLK01-CHRM

N918-BLU51-CHRM

**METAPHOR® SERIES - 4-Leg Stack Chairs** Tubular steel frame, one-piece molded polypropylene shell, nylon-base swivel glides.

121/2" seat height.

141/2" seat height.

161/2" seat height.

161/2" seat height. Colors: Navy seat/Chrome frame

18" seat height.

18" seat height. Colors: Navy seat/Chrome frame

**N2 SERIES - 4-Leg Stack Chairs** 

Colors: Black seat/Chrome frame 121/2" seat height. Colors: Navy seat/Chrome frame

Colors: Black seat/Chrome frame 141/2" seat height.
Colors: Navy seat/Chrome frame

Colors: Black seat/Chrome frame

Colors: Black seat/Chrome frame





	111		
1	1	7	1

	111		
[	1	/	1



	METAPHOR® SERIES - Mobile Task Chairs									
	One-piece molded polypropylene shell, pneumatic cylinder. Chair swivels 360°. Pedestal base has a five-prong construction. Five 2" diameter, dual-wheel, hooded swivel casters.									
	N9TASK18-BLK01-BLK01	15"-193/s" seat height. Colors: Black seat/Char Black base	470.00	164.50	159.80	143.35	136.30	131.60	125.02	1
>	N9TASK18-BLU51-BLK01	15"-19%" seat height.								









7	



	Tubular steel frame, one-piece molded polyp	ropylene shell, nylon-base swivel glides.								
7	N212-BLK01-CHRM	12" seat height. Colors: Black seat/Chrome frame	95.00	33.25	32.30	28.98	27.55	26.60	25.27	4
-7	N212-BLU51-CHRM	12" seat height. Colors: Navy seat/Chrome frame								
	N214-BLK01-CHRM	141/2" seat height. Colors: Black seat/Chrome frame	95.00	33.25	32.30	28.98	27.55	26.60	25.27	4
	N214-BLU51-CHRM	141/2" seat height. Colors: Navy seat/Chrome frame								
	N216-BLK01-CHRM	161/z" seat height. Colors: Black seat/Chrome frame	108.00	37.80	36.72	32.94	31.32	30.24	28.73	4
	N216-BLU51-CHRM	161/z" seat height. Colors: Navy seat/Chrome frame								
	N218-BLK01-CHRM	18" seat height. Colors: Black seat/Chrome frame	113.00	39.55	38.42	34.47	32.77	31.64	30.06	4
	N218-BLU51-CHRM	18" seat height. Colors: Navy seat/Chrome frame								
	N218EL-BLK01-CHRM	181/l" seat height, extra-large seat. Colors: Black seat/Chrome frame	140.00	49.00	47.60	42.70	40.60	39.20	37.24	4
	N218EL-BLU51-CHRM	18¹/," seat height, extra-large seat. Colors: Navy seat/Chrome frame								







	SAGE™ SERIES - 4-Le	eg Stack Chairs										
	Tubular steel frame, one-piece molded polypropylene shell, nylon-base swivel glides.											
	SG413-BLK01-CHRM	13" seat height. Colors: Black seat/Chrome frame	238.00	83.30	80.92	72.59	69.02	66.64	63.31	5		
	SG413-BLU51-CHRM	13" seat height. Colors: Navy seat/Chrome frame										
	SG415-BLK01-CHRM	15" seat height. Colors: Black seat/Chrome frame	244.00	85.40	82.96	74.42	70.76	68.32	64.90	5		
	SG415-BLU51-CHRM	15" seat height. Colors: Navy seat/Chrome frame										
	SG418-BLK01-CHRM	18" seat height. Colors: Black seat/Chrome frame	272.00	95.20	92.48	82.96	78.88	76.16	72.35	4		
1	SG418-BLU51-CHRM	18" seat height. Colors: Navy seat/Chrome frame										

<b>QUICK SHIP MOD</b>	QUICK SHIP MODELS			SOLD IN FULL CAR							
		List Price	(Tailgate Net Price)				Units				
		F.O.B.	\$0-	\$1,001-	\$4,001-	\$15,001-	\$40,001-	\$100,001-	Per		
Model No.	Description	Warehouse	\$1,000	\$4,000	\$15,000	\$40,000	\$100,000	\$250,000	Ctn.		

#### SAGE™ SERIES - Mobile Task Chairs

One-piece molded polypropylene shell with a seat pad that consists of polyurethane foam covered with fabric, pneumatic cylinder. Chair swivels 360°. Pedestal base has a five-prong construction. Five 2" diameter, dual-wheel, hooded swivel casters.



SGTASK18P-BLK01-BLK261-BLK01	16"-201/2" seat height, upholstered padded seat. Colors: Black Seat/Onyx Pad/Char Black Base	586.00	205.10	199.24	178.73	169.94	164.08	155.88	1
SGTASK18P-BLU51-BLU266-BLK01	16"-201/;" seat height, upholstered padded seat. Colors: Navy Seat/Express Midnight Pad/Char Black Base								

69.36

62 22

59 16

#### **ZUMA® SERIES - 4-Leg Stack Chairs**

Tubular steel frame, one-piece molded polypropylene shell, nylon-base swivel glides.

13" seat height



ZU413-BLKU1-CHKM	Colors: Black seat/Chrome frame	204.00	71.40	09.30	02.22	39.10	57.12	34.20	3	
ZU413-BLU51-CHRM	13" seat height. Colors: Navy seat/Chrome frame									
ZU413-BLU65-CHRM	13" seat height. Colors: Cobalt Blue seat/Chrome frame									
ZU415-BLK01-CHRM	15" seat height. Colors: Black seat/Chrome frame	215.00	75.25	73.10	65.58	62.35	60.20	57.19	5	
ZU415-BLU51-CHRM	15" seat height. Colors: Navy seat/Chrome frame									
ZU415-BLU65-CHRM	15" seat height. Colors: Cobalt Blue seat/Chrome frame									
ZU418-BLK01-CHRM	18" seat height.	236.00	82.60	80.24	71.98	68.44	66.08	62.78	4	



ZU418-BLKU1-CHRM	Colors: Black seat/Chrome frame	230.00	02.00	00.24	71.90	00.44	00.00	02.70	ľ
ZU418-BLU51-CHRM	18" seat height. Colors: Navy seat/Chrome frame								
ZU418-BLU65-CHRM	18" seat height. Colors: Cobalt Blue seat/Chrome frame								

#### **ZUMA® SERIES - Floor Rocker**

Ergonomically contoured polypropylene shell with a color-coordinated base. The base is covered with a non-marring black padded cushion for a smooth rock. Rockers provide a gentle back-and-forth motion and encourage healthy sitting. Approximate seat height is 5%".



ZFLROCK18-BLK01	5th Grade and up. Overall dimensions: 18"W x 22½"D x 19½"H. Colors: Black seat	236.00	82.60	80.24	71.98	68.44	66.08	62.78	1
ZFLROCK18-BLU51	5th Grade and up. Overall dimensions: 18"W x 22½"D x 19½"H. Colors: Navy seat								
ZFLROCK18-BLU65	5th Grade and up. Overall dimensions: 18"W x 22½"D x 19½"H. Colors: Cobalt Blue seat								

#### **ZUMA® SERIES - Student Desks**

Tubular steel frame, rectangular Fortified Recycled Wood<sup>IM</sup> (FRWIM) hard plastic work surface which includes a pencil groove. Nylon-base swivel glide. Plastic Book Box: A 17½"W x 16"D x 4%"H rectangular book box consisting of molded polypropylene.



		0 1 31 13								
	ZADJ2026BOXM-BLK01-BRN38-BLK01	20"D x 261/s"W x 22"-34"H, plastic book box. Colors: Black book box/Fusion Maple top/Char Black frame	403.00	141.05	137.02	122.92	116.87	112.84	107.20	2
	ZADJ2026BOXM-BLU51-BRN38-GRY02	20"D x 261/s"W x 22"-34"H, plastic book box. Colors: Navy book box/Fusion Maple top/Silver Mist frame								
	ZADJ2026BOXM-BLU65-BRN38-GRY02	20"D x 261/s"W x 22"-34"H, plastic book box. Colors: Cobalt Blue book box/Fusion Maple top/Silver Mist frame								
Ì	ZADJ2026M-BRN38-GRY02	20"D x 261/s"W x 22"-34"H.	372.00	130.20	126.48	113.46	107.88	104.16	98.95	2



#### ZUMA® SERIES - ZBOOM Desks (28" x 28" Top)

Tubular steel frame, boomerang-shaped Fortified Recycled Wood™ (FRW™) hard plastic work surface. Work surface enables 4-desk clusters for collaborative learning activities. Nylon-base swivel glides. Plastic Book Box: A 17½"W x 16"D x 4½"H rectangular book box consisting of molded polypropylene.



	3								
ZBOOMBBM-BLK01-BRN38-BLK01	Plastic book box. Colors: Black book box/Fusion Maple top/Char Black frame	478.00	167.30	162.52	145.79	138.62	133.84	127.15	2
ZBOOMBBM-BLU51-BRN38-GRY02	Plastic book box. Colors: Navy book box/Fusion Maple top/Silver Mist frame								
ZBOOMBBM-BLU65-BRN38-GRY02	Plastic book box. Colors: Cobalt Blue book box/Fusion Maple top/Silver Mist frame								

<b>QUICK SHIP MOD</b>	ELS						SOLD IN F	FULL CARTONS	S ONLY
		List Price			(Tailgate	Net Price)			Units
		F.O.B.	\$0-	\$1,001-	\$4,001-	\$15,001-	\$40,001-	\$100,001-	Per
Model No.	Description	Warehouse	\$1,000	\$4,000	\$15,000	\$40,000	\$100,000	\$250,000	Ctn.

## **ZUMA SERIES - Trapezoid Shaped Student Desks**

Tubular steel frame. FRWTM hard plastic work surface which includes a pencil groove. Six desks can be clustered into a 6-foot hexagon (HEX model numbers) for collaborative learning activities. Nylon-base swivel glides. Plastic Book Box: A 17½"W x 16"D x 4¾"H rectangular book box consisting of molded polypropylene



Į	glides. Tidstic book box. A 17/2 W X To B X	+/4 Trictangular book box consisting of molaca polypropylene.								
	ZHEXBOXM-BLK01-BRN38-BLK01	Plastic book box, 22"-34"H. Colors: Black book box/Fusion Maple top/Char Black frame	369.00	129.15	125.46	112.55	107.01	103.32	98.15	2
	ZHEXBOXM-BLU51-BRN38-GRY02	Plastic book box, 22"-34"H. Colors: Navy book box/Fusion Maple top/Silver Mist frame								
	ZHEXBOXM-BLU65-BRN38-GRY02	Plastic book box, 22"-34"H. Colors: Cobalt Blue book box/Fusion Maple top/Silver Mist frame								

#### **ZUMA SERIES - Lab Stools (Adjustable-Height)**

One-piece molded polypropylene shell, pneumatic cylinder. Chair swivels 360°. Pedestal base has a five-prong construction. Adjustable 18" diameter Chrome footring. Five 2" diameter, dual-wheel, hooded swivel casters. Seat height adjusts from 191/2" to 27", the footring is adjustable from 8" to 14". The overall height is adjustable from 341/2" to 42".



ZLAB-BLK01-BLK01	191/z"-27" seat height. Colors: Black seat/Char Black base	586.00	205.10	199.24	178.73	169.94	164.08	155.88	1
ZLAB-BLU51-BLK01	191/;"-27" seat height. Colors: Navy seat/Char Black base								
ZLAB-BLU65-BLK01	191/z"-27" seat height. Colors: Cobalt Blue seat/Char Black base								

#### **ZUMA SERIES - Rocking Chairs**



Tubular steel frame, one-piece molded polypr	opylene shell. Four nylon glides, two of which cover the ends of t	he frame tube	s. Recommen	ided for use on	carpeted surfa	aces only. Met	al surfaces are	chromed.	
ZROCK18-BLK01-CHRM	17 <sup>5</sup> /s" seat height. Colors: Black seat/Chrome frame	331.00	115.85	112.54	100.96	95.99	92.68	88.05	2
ZROCK18-BLU51-CHRM	17 <sup>5</sup> /s" seat height. Colors: Navy seat/Chrome frame								
ZROCK18-BLU65-CHRM	175/s" seat height. Colors: Cobalt Blue seat/Chrome frame								

#### **ZUMA SERIES - Mobile Task Chairs**



	One-piece molded polypropylene shell, pneu	ımatic cylinder. Chair swivels 360°. Pedestal base has a five-pro	ng construction	n. Five 2" diar	neter, dual-wh	eel, hooded sv	vivel casters.			
	ZTASK18-BLK01-BLK01	16"-201/2" seat height. Colors: Black seat/Char Black base	507.00	177.45	172.38	154.64	147.03	141.96	134.86	1
12.00	ZTASK18-BLU51-BLK01	16"-201/2" seat height. Colors: Navy seat/Char Black base								
	ZTASK18-BLU65-BLK01	16"-201/2" seat height. Colors: Cobalt Blue seat/Char Black base								

#### 751 SERIES - Student Desks (18" x 24" Top)

Tubular steel frame, enclosed steel book box with a lift-lid top. Adjustable top height range of 22" to 30". Book box dimensions are 23½"W x 17½"D x 5"H. Models are available with a particleboard-core highpressure laminate work surface with beveled and lacquer-sealed edges. Four nylon-base swivel glides, one of which is adjustable. Models are available with a book box and upper legs with a powder coat finish and chrome lower legs.



751MBB-BLK01-OAK084CLR-BLK01	Laminate top.	363.00	127.05	123.42	110.72	105.27	101.64	96.56	2
	Colors: Black book box/Medium Oak top/Clear lacquer edge/								
	Char Black frame								

#### 765 SERIES - Student Desks

Tubular steel frame, large steel book compartment and a 15" x 31" polyethylene modesty panel. The double-level book compartment consists of steel and has the following dimensions: inside width: 11¼"; overall depth: 151/2", overall inside height: 141/2; inside height, top level: 41°, inside height, top level: 41°, inside height, top level: 41°, inside height a particleboard-core high-pressure laminate work surface with beveled and lacquer-sealed edges. Four nylon-base swivel glides, one of which is adjustable. The book box and upper legs are available with a powder coat finish. The lower legs are chromed.



765MBB-OAK084CLR-BLK01	Laminate top.	337.00	117.95	114.58	102.79	97.73	94.36	89.64	1	l
	Colors: Medium Oak top/Clear lacquer edge/Char Black frame							1		ı
								1		l

<b>QUICK SHIP MOD</b>	ELS						SOLD IN F	ULL CARTONS	S ONLY
		List Price			(Tailgate	Net Price)			Units
		F.O.B.	\$0-	\$1,001-	\$4,001-	\$15,001-	\$40,001-	\$100,001-	Per
Model No.	Description	Warehouse	\$1,000	\$4,000	\$15,000	\$40,000	\$100,000	\$250,000	Ctn.

#### 785 SERIES - Student Desks (18" x 24" Top)

Tubular steel frame, open-front book box. Adjustable top height range of 22" to 30". Book box dimensions are 21"W x 16"D x 41/8"H. Models are available with an FRWTM hard plastic work surface, or a particleboardcore high-pressure laminate work surface with beveled and lacquer-sealed edges. Four nylon-base swivel glides, one of which is adjustable.



785-BLK01-OAK084CLR-BLK01	Laminate top, plastic book box. Colors: Black book box/Medium Oak top/Clear lacquer edge/ Char Black frame	185.00	64.75	62.90	56.43	53.65	51.80	49.21	2
785-BLK01-GRY091BLK01-BLK01	Laminate top, plastic book box. Colors: Black book box/Grey Nebula top/Char Black lacquer edge/Char Black frame								
785-BLK01-MPL385CLR-BLK01	Laminate top, plastic book box. Colors: Black book box/Fusion Maple top/Clear lacquer edge/ Char Black frame								
785M-BLK01-BRN96-BLK01	Hard plastic top, plastic book box. Colors: Black book box/Sandstone top/Char Black frame	235.00	82.25	79.90	71.68	68.15	65.80	62.51	2
785MBB-BLK01-OAK084CLR-BLK01	Laminate top, metal book box. Colors: Black book box/Medium Oak top/Clear lacquer edge/ Char Black frame	195.00	68.25	66.30	59.48	56.55	54.60	51.87	2
785MBB-BLK01-GRY091BLK01-BLK01	Laminate top, metal book box. Colors: Black book box/Grey Nebula top/Char Black lacquer edge/Char Black frame								
785MBB-BLK01-MPL385CLR-BLK01	Laminate top, metal book box. Colors: Black book box/Fusion Maple top/Clear lacquer edge/ Char Black frame								
785MBBM-BLK01-BRN96-BLK01	Hard plastic top, metal book box. Colors: Black book box/Sandstone top/Char Black frame	245.00	85.75	83.30	74.73	71.05	68.60	65.17	2

#### **TEXT® SERIES - Student Desks**

Tubular steel frame. Models are available with a 21%" x 28", %" thick FRW™ hard plastic work surface. Metal surfaces are available with a powder coat finish. Nylon glides.

	· · · · · · · · · · · · · · · · · · ·					, ,			
TD2128YADJM-BRN38-GRY02	ी," hard plastic top. Colors: Fusion Maple top/Silver Mist frame	586.00	205.10	199.24	178.73	169.94	164.08	155.88	1



#### 540 SERIES - Teacher Desks

Single-pedestal, 30" x 48" teacher desk features a locking box and file drawer, and an independent locking center drawer. Double-pedestal, 30" x 60" teacher desk features an independent locking center drawer, and two hanging box/file drawers with independent locks. Models are available with a 1%" thick particleboard-core high-pressure laminate work surface with 1%" profile T-mold edge banding. Four adjustable nylon glides. Metal surfaces are available with a powder coat finish, legs are available chromed.



543-OAK084BLK01-BLK01	Single-pedestal, 48°L x 30°D x 29 % H. Colors: Medium Oak top/Char Black banding/Char Black frame	1596.00	558.60	542.04	486.78	402.84	440.88	424.54		
546-OAK084BLK01-BLK01	Double-pedestal, 60"L x 30"D x 29%"H. Colors: Medium Oak top/Char Black banding/Char Black frame	2220.00	777.00	754.80	677.10	643.80	621.60	590.52	1	



#### **4400 SERIES**



lask seating, Black mesh mid-back, molded foam Black fabric seat, height and width adjustable arms, seat slider, tilt tension control, 4 paddle task mechanism, dual wheel casters. Seat: 19"D x 21"W x 18"-22%"H								Ή.	
4445A-MM4533M-BLACK	Task seating, Black mesh mid-back, molded foam Black fabric seat, height and width adjustable arms, seat slider, tilt tension control, 4 paddle task mechanism, dual wheel casters. Seat: 19"D x 21"W x 18'/4"-22'/4"H. Colors: Black/Char Black base	1296.00	453.60	440.64	395.28	375.84	362.88	344.74	1

<b>QUICK SHIP MOD</b>	ELS						SOLD IN F	ULL CARTONS	S ONLY
		List Price	(Tailgate Net Price)					No. of	
		F.O.B.	\$0-	\$1,001-	\$4,001-	\$15,001-	\$40,001-	\$100,001-	Otns.
Model No.	Description	Warehouse	\$1,000	\$4,000	\$15,000	\$40,000	\$100,000	\$250,000	PerUnit

#### **4000 SERIES - Activity Tables** Tubular steel legs. Models are available with a 11/8" thick particleboard-core high-pressure laminate work surface with 11/8" profile T-mold edge banding. Nylon-base swivel glides. Leg Options: Short adjustable legs enabling a top height of 17" to 25" in one-inch increments. Models with short adjustable legs include the letters LO. Standard upper legs are available with a powder coat finish, while standard lower legs are chromed; this metal finish combination also applies to optional short legs. 24" x 48", standard legs, 22"-30" height. 281.00 2 482448-GRY091BI K01-BI K01 81.49 78.68 74.75 Colors: Grey Nebula laminate/Char Black banding/Char Black frame 24" x 48", standard legs, 22"-30" height. Colors: Medium Oak laminate/Char Black banding/Char Black 482448-OAK084BLK01-BLK01 482448LO-GRY091BLK01-BLK01 24" x 48", short legs, 17"-25" height. 101.85 98.94 84.39 81.48 2 291.00 88.76 Colors: Grey Nebula laminate/Char Black banding/Char Black frame 482448LO-OAK084BLK01-BLK01 24" x 48", short legs, 17"-25" height. Colors: Medium Oak laminate/Char Black banding/Char Black 24" x 60", standard legs, 22"-30" height. 344.00 120.40 116.96 104.92 99.76 96.32 2 482460-GRY091BLK01-BLK01 91.50 Colors: Grey Nebula laminate/Char Black banding/Char Black 482460-OAK084BLK01-BLK01 24" x 60", standard legs, 22"-30" height. Colors: Medium Oak laminate/Char Black banding/Char Black 482460LO-GRY091BLK01-BLK01 24" x 60", short legs, 17"-25" height. 354.00 123.90 120.36 107.97 102.66 99.12 94.16 2 Colors: Grey Nebula laminate/Char Black banding/Char Black 482460LO-OAK084BLK01-BLK01 24" x 60", short legs, 17"-25" height. Colors: Medium Oak laminate/Char Black banding/Char Black 483060-GRY091BLK01-BLK01 30" x 60", standard legs, 22"-30" height. 355 00 124 25 120 70 108 28 102 95 99 40 94 43 2 Colors: Grey Nebula laminate/Char Black banding/Char Black 30" x 60", standard legs, 22"-30" height. 483060-OAK084BLK01-BLK01 Colors: Medium Oak Jaminate/Char Black banding/Char Black 30" x 60", short legs, 17"-25" height. Colors: Grey Nebula laminate/Char Black banding/Char Black 483060LO-GRY091BLK01-BLK01 365.00 127.75 124.10 111.33 105.85 102.20 97.09 2 30" x 60", short legs, 17"-25" height. Colors: Medium Oak laminate/Char Black banding/Char Black 483060LO-OAK084BLK01-BLK01 30" x 72", standard legs, 22"-30" height. Colors: Grey Nebula laminate/Char Black banding/Char Black 483072-GRY091BLK01-BLK01 397.00 138.95 134.98 121.09 115.13 111.16 105.60 2 30" x 72", standard legs, 22"-30" height. 483072-OAK084BI K01-BI K01 Colors: Medium Oak laminate/Char Black banding/Char Black 30" x 72", short legs, 17"-25" height. Colors: Grey Nebula laminate/Char Black banding/Char Black 483072LO-GRY091BLK01-BLK01 407 00 142 45 138 38 124 14 118.03 113.96 108 26 2 30" x 72", short legs, 17"-25" height. 483072LO-OAK084BLK01-BLK01

Colors: Medium Oak laminate/Char Black banding/Char Black

Colors: Medium Oak laminate/Char Black banding/Char Black

Colors: Grey Nebula laminate/Char Black banding/Char Black

36" x 72", standard legs, 22"-30" height.

48" round, standard legs, 22"-30" height.

CREENGUARD  RESULT A HAVE  RESULT A	Products on this page are Greenguard® certified.

142 45

138 38

124 14

118 03

120.93

124 12

113 96

116.76

119.84

407 00

483672-GRY091BLK01-BLK01

4848R-OAK084BLK01-BLK01

2

2

2

108 26

110.92

113 85

<b>QUICK SHIP FUR</b>	NITURE						SOLD IN F	ULL CARTONS	SONLY
		List Price	(Tailgate Net Price)						No. of
		F.O.B.	\$0-	\$1,001-	\$4,001-	\$15,001-	\$40,001-	\$100,001-	Ctns.
Model No.	Description	Warehouse	\$1,000	\$4,000	\$15,000	\$40,000	\$100,000	\$250,000	PerUnit

4000	O SERIES - Activi	ity Tables continued									
4848RLC	O-GRY091BLK01-BLK01	48" round, short legs, 17"-25" height. Colors: Grey Nebula laminate/Char Black banding/Char Black frame	438.00	153.30	148.92	133.59	127.02	122.64	116.51		
1848RLC	O-OAK084BLK01-BLK01	48" round, short legs, 17"-25" height. Colors: Medium Oak laminate/Char Black banding/Char Black frame									
48KID72	P-GRY091BLK01-BLK01	48" x 72" kidney, standard legs, 22"-30" height. Colors: Grey Nebula laminate/Char Black banding/Char Black frame	705.00	246.75	239.70	215.03	204.45	197.40	187.53		
48KID72	P-OAK084BLK01-BLK01	48" x 72" kidney, standard legs, 22"-30" height. Colors: Medium Oak laminate/Char Black banding/Char Black frame									
48KID72	PLO-GRY091BLK01-BLK01	48" x 72" kidney, short legs, 17"-25" height. Colors: Grey Nebula laminate/Char Black banding/Char Black frame	715.00	250.25	243.10	218.08	207.35	200.20	190.19		
48KID72	PLO-OAK084BLK01-BLK01	48" x 72" kidney, short legs, 17"-25" height. Colors: Medium Oak laminate/Char Black banding/Char Black frame									
48TRAP	60-GRY091BLK01-BLK01	30" x 60" trapezoid, standard legs, 22"-30" height. Colors: Grey Nebula laminate/Char Black banding/Char Black frame	408.00	142.80	138.72	124.44	118.32	114.24	108.53		
48TRAP	60-OAK084BLK01-BLK01	30" x 60" trapezoid, standard legs, 22"-30" height. Colors: Medium Oak laminate/Char Black banding/Char Black frame									
48TRAP	60LO-GRY091BLK01-BLK01	30" x 60" trapezoid, short legs, 17"-25" height. Colors: Grey Nebula laminate/Char Black banding/Char Black frame	418.00	146.30	142.12	127.49	121.22	117.04	111.19		
48TRAP	60LO-OAK084BLK01-BLK01	30" x 60" trapezoid, short legs, 17"-25" height. Colors: Medium Oak laminate/Char Black banding/Char Black frame									
48FLRLE	EG-CHRM	Adjustable Floor Table Leg Kit. The legs enable a table top height from 14%"-22%" and can be attached to a variety of 4000 Series table top shapes and sizes.  Color: Chrome	72.00	25.20	24.48	21.96	20.88	20.16	19.15		
UBOOK-	-BLK01	Plastic book box, 15½"W x 4½"H x 13½"D. w12 Units per carton. Colors: Black	32.00	11.20	10.88	9.76	9.28	8.96	8.51		

### 5000 SERIES - Activity Tables

Tubular steel thick profile legs. Models are available with an 1½" thick particleboard-core high-pressure laminate work surface with 1½" profile T-mold edge banding. Upper legs have a powder coat finish with chrome lower legs.

	lower legs.									
M	503060ADJ-MPL385BRN38-GRY02	30" x 60", 24"-32" adjustable height. Colors: Fusion Maple laminate/Fusion Maple banding/Silver Mist frame	506.00	177.10	172.04	154.33	146.74	141.68	134.60	2
	503072ADJ-MPL385BRN38-GRY02	30" x 72", 24"-32" adjustable height. Colors: Fusion Maple laminate/Fusion Maple banding/Silver Mist frame	550.00	192.50	187.00	167.75	159.50	154.00	146.30	2
	50NEST54ADJ-MPL385BRN38-GRY02	54" nest, 24"-32" adjustable height. Colors: Fusion Maple laminate/Fusion Maple banding/Silver Mist frame	493.00	172.55	167.62	150.37	142.97	138.04	131.14	2
$\prod \prod$	50SL3054ADJ-MPL385BRN38-GRY02	30" x 54" slide, 24"-32" adjustable height. Colors: Fusion Maple laminate/Fusion Maple banding/Silver Mist frame	528.00	184.80	179.52	161.04	153.12	147.84	140.45	2

<b>QUICK SHIP FURI</b>	NITURE						SOLD IN F	ULL CARTONS	SONLY
		List Price	(Tailgate Net Price)					No. of	
		F.O.B.	\$0-	\$1,001-	\$4,001-	\$15,001-	\$40,001-	\$100,001-	Ctns.
Model No.	Description	Warehouse	\$1,000	\$4,000	\$15,000	\$40,000	\$100,000	\$250,000	PerUnit

#### **6000 SERIES FOLDING TABLES**

Tubular steel legs. Models are available with a ¾" thick particleboard-core top with a fused-on melamine surface and ¾" profile T-mold edge banding.

The folding mechanism includes a gravity-fed safety lock. Because the safety lock is permanently attached, a formed tab on the lock arm permits the hinge to fold in only one direction. Spring clips are formed from tempered steel to accept the cross brace of the leg unit. Each spring clip is housed in an injection-molded polyethylene shell to help protect hands from sharp edges. Each table has two spring clips.

Patented steel aprons consists of four machine formed steel segments with no exposed sharp edges. The outer edge is rolled to form a strong and smooth flange. Apron ends are inserted into patented corner supports formed of injection-molded polyethylene which completely enclose the ends of the steel aprons. A high-impact stacking bumper attaches to the outer edge of the corner support to facilitate stacking. Metal surfaces are

available with a powder coat linish.									
601860-GRY091BLK01-BLK01	18"W x 60"L x 29"H. Colors: Grey Nebula laminate/Char Black banding/Char Black frame	322.00	112.70	109.48	98.21	93.38	90.16	85.65	1
601872-GRY091BLK01-BLK01	18"W x 72"L x 29"H. Colors: Grey Nebula laminate/Char Black banding/Char Black frame	335.00	117.25	113.90	102.18	97.15	93.80	89.11	1
601896-GRY091BLK01-BLK01	18"W x 96"L x 29"H. Colors: Grey Nebula laminate/Char Black banding/Char Black frame	368.00	128.80	125.12	112.24	106.72	103.04	97.89	1
603060-GRY091BLK01-BLK01	30"W x 60"L x 29"H. Colors: Grey Nebula laminate/Char Black banding/Char Black frame	362.00	126.70	123.08	110.41	104.98	101.36	96.29	1
603072-GRY091BLK01-BLK01	30"W x 72"L x 29"H. Colors: Grey Nebula laminate/Char Black banding/Char Black frame	377.00	131.95	128.18	114.99	109.33	105.56	100.28	1
6060R-GRY091BLK01-BLK01	60" round x 29"H. Colors: Grey Nebula laminate/Char Black banding/Char Black frame	646.00	226.10	219.64	197.03	187.34	180.88	171.84	1

#### 8700 SERIES - Computer Tables

Tubular steel pedestal legs. Models are available with a 11/8" thick particleboard-core high-pressure laminate work surface with 11/8" profile T-mold edge banding. Adjustable top height range of 22" to 30". Four adjustable nylon-base swivel glides. The upper legs are available with a powder coat finish. The lower legs are chromed.

	872448-GRY091BLK01-BLK01	24"W x 48"L x 22"-30"H. Colors: Grey Nebula laminate/Char Black banding/Char Black frame	465.00	162.75	158.10	141.83	134.85	130.20	123.69	3
	872448-OAK084BLK01-BLK01	24"W x 48"L x 22"-30"H. Colors: Medium Oak laminate/Char Black banding/Char Black frame								
	872460-GRY091BLK01-BLK01	24"W x 60"L x 22"-30"H. Colors: Grey Nebula laminate/Char Black banding/Char Black frame	523.00	183.05	177.82	159.52	151.67	146.44	139.12	3
	872460-OAK084BLK01-BLK01	24"W x 60"L x 22"-30"H. Colors: Medium Oak laminate/Char Black banding/Char Black frame								
Γ,	873060-GRY091BLK01-BLK01	30"W x 60"L x 22"-30"H. Colors: Grey Nebula laminate/Char Black banding/Char Black frame	607.00	212.45	206.38	185.14	176.03	169.96	161.46	3
	873060-OAK084BLK01-BLK01	30"W x 60"L x 22"-30"H. Colors: Medium Oak laminate/Char Black banding/Char Black frame								
	873072-GRY091BLK01-BLK01	30"W x 72"L x 22"-30"H. Colors: Grey Nebula laminate/Char Black banding/Char Black frame	736.00	257.60	250.24	224.48	213.44	206.08	195.78	3
	873072-OAK084BLK01-BLK01	30"W x 72"L x 22"-30"H. Colors: Medium Oak laminate/Char Black banding/Char Black frame								
P	TWMP60-BLK01	Wire management/modesty panel, for 60" rectangular tables. Colors: Char Black	337.00	117.95	114.58	102.79	97.73	94.36	89.64	1

<b>QUICK SHIP MOD</b>	ELS						SOLD IN F	ULL CARTONS	S ONLY
		List Price			(Tailgate	Net Price)			No. of
		F.O.B.	\$0-	\$1,001-	\$4,001-	\$15,001-	\$40,001-	\$100,001-	Ctns.
Model No.	Description	Warehouse	\$1,000	\$4,000	\$15,000	\$40,000	\$100,000	\$250,000	PerUnit

#### **FLIP-TOP TECHNOLOGY TABLES**

Tubular steel frame. Models feature a convenient 6" deep lockable flip-top compartment for enhanced wire and cable management. Depending on its dimensions, the top has one, two or three scalloped wire management cut outs for ease of passing wires and cables into the flip-top compartment. A master-keyed lock secures the flip-top compartment. Models are available with a 1½" thick particleboard-core high-pressure laminate work surface with 1½" profile T-mold edge banding. Adjustable top height range of 24" to 34". Four adjustable nylon glides. The upper legs are available with a powder coat finish. The lower legs are chromed.





FTT2460-GRY091BLK01-BLK01	24"W x 60"L x 18"D. Colors: Grey Nebula laminate/Char Black banding/Char Black frame	893.00	312.55	303.62	272.37	258.97	250.04	237.54	3
FTT2460-OAK084BLK01-BLK01	24"W x 60"L x 18"D. Colors: Medium Oak laminate/Char Black banding/Char Black frame								
FTT3060-GRY091BLK01-BLK01	30"W x 60"L x 24"D. Colors: Grey Nebula laminate/Char Black banding/Char Black frame	981.00	343.35	333.54	299.21	284.49	274.68	260.95	3
FTT3060-OAK084BLK01-BLK01	30"W x 60"L x 24"D. Colors: Medium Oak laminate/Char Black banding/Char Black frame								

#### STEEL-FRAME SCIENCE TABLES

Steel-frame, apron and heavy-gauge tubular steel legs. Four adjustable nylon glides. Chemsurf Top: 1\%" thick and consists of a medium-density fiberboard core surfaced with an acid- and chemical-resistant Chemsurf high-pressure laminate. Edges have a urethane-based Sure Edge® finish. Metal surfaces are available with a powder coat finish.





S245430CSAE-BLK577BLK01-BLK01	54"W x 24"D x 30"H. Colors: Black Chem Surf/Black frame	1220.00	427.00	414.80	372.10	353.80	341.60	324.52	2
S246030CSAE-BLK577BLK01-BLK01	60"W x 24"D x 30"H. Colors: Black Chem Surf/Black frame	1223.00	428.05	415.82	373.02	354.67	342.44	325.32	2

#### **WOOD-FRAME SCIENCE TABLES**

Wood-frame, apron and legs, 30" fixed-height. Epoxy Resin Top: 1" thick and consists of heavy-duty, heat- and chemical-resistant epoxy resin. The molded epoxy resin top is monolithic and non-porous. Wood components are finished with multiple coats of natural chemically resistant catalyzed varnish. Tables are equipped with four adjustable nylon glides; each table also includes four removable nylon boots.



SCI245430EP-BLK01-OAK083	54"L x 24"W x 30"H. Colors: Black Epoxy top and edge/Natural Oak frame	2358.00	825.30	801.72	719.19	683.82	660.24	627.23	1
SCI246030EP-BLK01-OAK083	60"L x 24"W x 30"H. Colors: Black Epoxy top and edge/Natural Oak frame	2520.00	882.00	856.80	768.60	730.80	705.60	670.32	1

#### MTB SERIES MOBILE BENCH TABLES

Tubular steel frame, heavy-duty mobile folding bench tables have an automatic locking feature, as well as a safety clearance between table sections to help protect hands during opening. The tables also have a torsion bar for ease of operation, and are free-standing when closed. Tops and benches are available with a ¾" thick particleboard-core high-pressure laminate work surface with ¾" profile T-mold edge banding. In the folded position, tables rest on four 3½" swivel casters. Middle legs have a 1" rubber crutch tip. The table automatically locks in the open and closed positions. The center hinge operates vertically in order to self clean and minimize trapping of food. The top support apron is available with a powder coat finish.



MTB172912-GRY091BLK01-CHRM	Seats 12-16, laminate top with T-mold edge banding. Grades 5 - Adult. Colors: Grey Nebula laminate/Char Black banding/Chrome frame	4392.00	1537.20	1493.28	1339.56	1273.68	1229.76	1168.27	1
MTB172912-OAK084BLK01-CHRM	Seats 12-16, laminate top with T-mold edge banding. Grades 5 - Adult. Colors: Medium Oak laminate/Char Black banding/Chrome frame								

#### MTS SERIES MOBILE STOOL TABLES

Tubular steel frame, heavy-duty mobile folding stool tables have an automatic locking feature, as well as a safety clearance between table sections to help protect hands during opening. The tables also have a torsion bar for ease of operation, and are free-standing when closed. Tops are available with a %" thick particleboard-core high-pressure laminate work surface with %" profile T-mold edge banding. Each seat has its own direct-to-floor load-bearing column and provides its own support without the need of cross members running between seats. Each seat has its own place to enter and exit. Round stool tops are 13" in diameter, injection-molded from a high-impact ABS material. In the folded position, tables rest on four 3½" swivel casters. Middle legs have a 1" rubber crutch tip. The table automatically locks in the open and closed positions. The center hinge operates vertically in order to self clean and minimize trapping of food. The top support apron is available with a powder cost finish.



MTS17291212- BLU51-GRY091BLK01-CHRM	12 stools, laminate top with T-mold edge banding. Grades 5 - Adult. Colors: Navy stool/Grey Nebula laminate/Char Black banding/ Chrome frame	4392.00	1537.20	1493.28	1339.56	1273.68	1229.76	1168.27	4	
MTS17291212- BLU51-OAK084BLK01-CHRM	12 stools, laminate top with T-mold edge banding. Grades 5 - Adult. Colors: Navy stool/Medium Oak laminate/Char Black banding/ Chrome frame									

<b>QUICK SHIP MO</b>	DELS							SOLD IN F	ULL CARTONS	ONLY
		ı	List Price			(Tailgate I	Net Price)			Units
			F.O.B.	\$0-	\$1,001-	\$4,001-	\$15,001-	\$40,001-	\$100,001-	Per
Model No.	Description	l w	Warehouse	64.000	04.000	645.000	040.000	0400 000	*050.000	Ctn

#### MTC SERIES CONVERTIBLE BENCH TABLES


Tubular steel frame. This mobile bench and table unit changes quickly and easily from a table and bench configuration to a bench with a full backrest. When used as a table and bench, the unit features a bench height of 15" and a top height of 27", or a bench height of 17" and a top height of 29". Benches and tops are available with a ¾" thick particleboard-core high-pressure laminate work surface with ¾" profile T-mold edge banding. The bench measures 96"L x 12"W; and the top measures 96"L x 15"W.

Table and bench height adjustment are made by a telescoping foot tube assembly secured to the table frame. Two adjustment positions are provided: one achieves a 15" bench height and a 27" top height; the other achieves a 17" bench height and a 29" top height. The base frame is mounted on four 4" swivel casters, two with locks. The apron, frame and links are powder coated. The foot tube assembly are chrome-plated.

$\overline{V}$	
1	TH
	1

MTC8-GRY091BLK01-BLK01	Laminate top with T-mold edge banding.	2237.00	782.95	760.58	682.29	648.73	626.36	595.04	1
	Colors: Grey Nebula laminate/Char Black banding/Char Black								
	frame								

#### **FOLDING CHAIRS**











Į	euge. Wetai surfaces are available with a pow	raci coat iiiioii.								
	162-BLK01	Front and rear leg braces. Colors: Char Black	83.00	29.05	28.22	25.32	24.07	23.24	22.08	4
`	162-BRN16	Front and rear leg braces. Colors: Mocha								
	162-GRY02	Front and rear leg braces. Colors: Silver Mist								
	167-GLD91	One front and two rear leg braces. Colors: Golden Bronze	89.00	31.15	30.26	27.15	25.81	24.92	23.67	4
	168-BRN136-BRN16	Vinyl upholstered seat and back. Colors: Select Brown vinyl/Mocha frame	122.00	42.70	41.48	37.21	35.38	34.16	32.45	4
٠ [	168-GRY132-GRY02	Vinyl upholstered seat and back. Colors: Select Silver Mist vinyl/Silver Mist frame								
	188-BLU204-GRY02	Fabric upholstered seat and back. Colors: Sedona Sailor fabric/Silver Mist frame	127.00	44.45	43.18	38.74	36.83	35.56	33.78	4



8900 SERIES CHAIRS	5								
Tubular steel frame. Upholstered seat and b	ack. Each chair has six high-impact clear PVC plastic stack bumper	rs.							
8915-BLK259-BLK01	Rounded back, crown seat, 2" seat thickness, rocker glides. Colors: Express Black fabric/Char Black frame	175.00	61.25	59.50	53.38	50.75	49.00	46.55	4
8915-RED201-BLK01	Rounded back, crown seat, 2" seat thickness, rocker glides. Colors: Sedona Ruby fabric/Char Black frame								
8915-BLU204-BLK01	Rounded back, crown seat, 2" seat thickness, rocker glides. Colors: Sedona Sailor fabric/Char Black frame								
8926-BLU151-CHRM	Trapezoidal back, dome seat, 2" seat thickness. Colors: Ultratexhyde Carib vinyl/Chrome frame	170.00	59.50	57.80	51.85	49.30	47.60	45.22	4
8926-BLK149-BLK01	Trapezoidal back, dome seat, 2" seat thickness. Colors: Linen Black vinyl/Char Black frame								
8926-RED140-BLK01	Trapezoidal back, dome seat, 2" seat thickness. Colors: Linen Burgundy vinyl/Char Black frame								

#### **METAL BOOKCASES**

All steel construction. Models are available in five height sizes. Shelves for all bookcases are constructed of steel and are adjustable in ½" increments. Shelves are 11" x 35"½" x ¾". Four steel shelf clips are included for use with each adjustable shelf. Metal surfaces are available with a powder coat finish.

110	•	
22		
	70	-
	<u>86.</u>	23
m		
		$^{\circ}$

BCM3652-BLK01	36¹/s"W x 12¹/."D x 52¹/.4"H with four shelves (3 adj.). Colors: Char Black	788.00	275.80	267.92	240.34	228.52	220.64	209.61	1

#### **54 SERIES VERTICAL FILES**

All steel vertical files with deluxe steel ball bearing slides for organizing letter and legal size documents. All models are equipped with an anti-tip feature to allow only one drawer at a time to extend, and integrated drawer pulls. Vertical files are equipped with full-extension steel ball-bearing slides on all drawers, which also have a pull and label holder. A core-removable lock secures all drawers with one lock assembly ("gang locking"). Metal surfaces are available with a powder coat finish. A counterweight is included with each vertical file model to help prevent tipping when drawers are fully extended.

54VF154D-BLK01	15"W x 261/2"D x 521/8"H, 4 letter-sized drawers with lock. Colors:	1492.00	522.20	507.28	455.06	432.68	417.76	396.87	1
	Char Black								

<b>QUICK SHIP MOD</b>	QUICK SHIP MODELS SOLD IN FULL CARTONS ONLY									
		List Price	(Tailgate Net Price)					No. of		
		F.O.B.	\$0-	\$1,001-	\$4,001-	\$15,001-	\$40,001-	\$100,001-	Ctns.	
Model No.	Description	Warehouse	\$1,000	\$4,000	\$15,000	\$40,000	\$100,000	\$250,000	PerUnit	

#### **MOBILE STORAGE CABINETS**

Cabinets have a steel frame. Outer and inner panels are available with a ¾" thick particleboard core with thermofused melamine with ¾" profile T-mold edge banding. A magnetic catch secures each door in a closed position. Each door has a steel disc tumbler lock that pivots up into a slit in the steel frame for secure locking strength. Steel shelves adjust in ½" increments with steel dips that lock into steel adjusting strips. Pull handles are ¾" chromed tubular steel and are recessed in down position and pivot upward and lock in operating position. Cabinets are equipped with (2) 5" swivel casters with a tread lock brake and (2) 5" swivel casters with a tread lock brake and (2) 5" swivel casters without a brake. Casters have a 2" tread width. Metal surfaces are available with a powder coat finish.





ers without a brake. Casters have a 2" tread w	rioth. Metal surfaces are available with a powder coat finish.								
2501-OAK084BLK01-BLK01	48"W x 28"D x 66"H, four adjustable steel shelves, two hinged doors.	4479.00	1567.65	1522.86	1366.10	1298.91	1254.12	1191.41	3
2513-OAK084BLK01-BLK01	$48\text{"W} \times 28\text{"D} \times 66\text{"H}$ , two adjustable steel shelves, two 13%-"W $\times$ 19%-"D x 11½-"H file drawers, two one 12" coat rod, 44"W x $24\text{½-"D} \times 3\text{½-"H}$ , paper drawers, one 8"W x 11"H vanity mirror, two hinged doors.	6180.00	2163.00	2101.20	1884.90	1792.20	1730.40	1643.88	1











		doors.								
	2513-OAK084BLK01-BLK01	$48"W \times 28"D \times 66"H$ , two adjustable steel shelves, two 13%-"W $\times$ 19%-"D $\times$ 11%-"H file drawers, two one 12" coat rod, 44"W $\times$ 24%-"D $\times$ 3%-"H, paper drawers, one 8"W $\times$ 11"H vanity mirror, two hinged doors.	6180.00	2163.00	2101.20	1884.90	1792.20	1730.40	1643.88	1
	CHAIR and TABLE TR	RUCKS								
	All steel frames. Chair trucks are available wit	th a powder coat finish.								
8	HCT8-BLK01	Chair truck/storage cart for models 162, 167, 168, 188 folding chairs, 42 chair capacity. 100"L x 21W" x 38"/4"H (handle). Colors: Char Black	978.00	342.30	332.52	298.29	283.62	273.84	260.15	1
	HCT6072-BLK01	Chair truck/storage cart for models 162, 167, 168, 188 folding chairs, rack style, 84 chair capacity. 68"L x 303/4"W x 80"H (loaded). 68"L x 303/4"W x 633/4"H (unloaded). Colors: Char Black	1649.00	577.15	560.66	502.95	478.21	461.72	438.63	1
^	HCT789-BLK01	Chair truck for selected Virco stack chairs, standard 2-wheel. 40³/s"L x 20°/s"W x 61"H. Colors: Char Black	615.00	215.25	209.10	187.58	178.35	172.20	163.59	1
	HRTT1-BLK01	Table truck/storage cart for round and oval tables, stores 10 traditional or 7 Core-a-Gator® tables. 72"L x 30"W x 55"H.  Colors: Char Black	2279.00	797.65	774.86	695.10	660.91	638.12	606.21	1
	HTT6-BLK01	Table truck/storage cart. Capacity for models 601872, 602472, 603072, 623072 is 15 tables; Capacity for model 603672 is 13 tables; Capacity for models 611872, 612472, 613072, 613672 is 12 tables. 77½"L x 31½"W x 48½"H. Colors: Char Black	1162.00	406.70	395.08	354.41	336.98	325.36	309.09	1
	HTT8-BLK01	Table truck/storage cart. Capacity for models 601896, 602496, is 15 tables; Capacity for model 623096 is 14 tables; Capacity for model 623096 is 14 tables; Capacity for models 603096, 613096, 613096, 613096 is 12 tables; Capacity for model 603696 is 11 tables. 1017/s" x 311/s"W x 481/s"H. Colors: Char Black	1302.00	455.70	442.68	397.11	377.58	364.56	346.33	1

# 2018 CLASSROOM BASICS PRODUCT LISTINGS

Pages 16-33



In this section you will find a selection of models and colors that Virco can ship within 3 weeks. During our peak season, July and August, some product combinations may take longer to ship.

See below for program details.

- Expanded products and color combinations.
- CLASSROOM BASICS models are assembled upon receipt of an order from components we stock and are usually ready to ship in 2 3 weeks.
- Classroom Basics orders must consist exclusively of Quick Ship and/or Classroom Basics models and color combinations or the lead time will be extended.

## **CLASSROOM BASICS COLORS**

#### **SOFT PLASTIC for Seats**

BLACK - BLK01 COBALT BLUE - BLU65 GRAPHITE - GRY41 GREEN APPLE - GRN12 NAVY - BLU51 PURPLE IRIS - PUR43 RED - RED70 SKY BLUE - BLU40 SQUASH - YLW47 WINE - RED50

# SOFT PLASTIC for Book Boxes, Chair Desks and Mobile Stool Tables

BLACK - BLK01 COBALT BLUE - BLU65 NAVY - BLU51

#### **HARD PLASTIC for Seats & Backs**

BLACK - BLK01 FOREST GREEN - GRN75 NAVY - BLU51 RED - RED70 SANDSTONE - BRN96 SKY BLUE - BLU40 WINE - RED50

#### **HARD PLASTIC for Chair Desks and Student Desks**

FUSION MAPLE - BRN38 GREY NEBULA - GRY91 MEDIUM OAK - OAK84 SANDSTONE - BRN96

## LAMINATES for Bookcases, Mobile Storage Cabinets, Student Desks and Tables

FUSION MAPLE - MPL385 GREY NEBULA - GRY091 MEDIUM OAK - OAK084 WALNUT - WAL078

# LAMINATES for Chair Desks, Mobile Bench and Stool Tables, and Convertible Bench Tables

FUSION MAPLE - MPL385 GREY NEBULA - GRY091 MEDIUM OAK - OAK084

#### **SOFT PLASTIC/FABRIC PADDED SEATS:**

9000 and 2000 Series Padded Seats BLACK - BLK01-BLK259

FOREST GREEN - GRN75-GRN203 GRAPHITE - GRY41-GRY259 NAVY - BLU51-BLU204 WINE - RED50-RED201

#### Sage Series Padded Seats

BLACK - BLK01-BLK261 NAVY - BLU51-BLU266 WINE - RED50-RED267

#### **EDGE BANDING and Sure Edge Finish**

CHAR BLACK - BLK01 FUSION MAPLE - BRN38

#### LACQUER EDGE

BLACK - BLK01 CLEAR - CLR

#### **VINYL UPHOLSTERY**

LINEN BLACK - BLK149
LINEN BURGUNDY - RED140
SELECT BLACK - BLK134\*
SELECT BROWN - BRN136\*
SELECT SILVER MIST - GRY132\*
ULTRATEXHYDE CARIB - BLU151

\*SELECT vinyl is only available for use with models 168, 8917 and 8926.

#### **FABRIC UPHOLSTERY**

EXPRESS 2334 ONYX - BLK261 EXPRESS 2334 MIDNIGHT - BLU266 EXPRESS 6600 BLACK - BLK259 SEDONA RUBY - RED201 SEDONA SAILOR - BLU204

#### FRAME FINISHES

CHAR BLACK - BLK01 SILVER MIST - GRY02

# Classroom Chairs, Stools, Chair Desks, Mobile Bench and Stool Tables, and Convertible Bench Tables

CHROME - CHRM

#### **Folding Chairs**

EL DORADO BRONZE - GLD93 GOLDEN BRONZE - GLD91 MOCHA - BRN16

<b>CLASSROOM BAS</b>	CLASSROOM BASICS						SOLD IN F	ULL CARTONS	S ONLY
		List Price	(Tailgate Net Price)					Units	
		F.O.B.	\$0-	\$1,001-	\$4,001-	\$15,001-	\$40,001-	\$100,001-	Per
Model No.	Description	Warehouse	\$1,000	\$4,000	\$15,000	\$40,000	\$100,000	\$250,000	Ctn.

120 SERIES - Stools										
Tubular steel frame, one-piece molded polyp	ropylene seat, nylon-base swivel glides. Optional felt-base glides	are available.	Metal surfaces	are available	chromed.					
12018	17 <sup>7</sup> /s" seat height.	174.00	60.90	59.16	53.07	50.46	48.72	46.28	2	
12024	23 <sup>7</sup> /s" seat height.	185.00	64.75	62.90	56.43	53.65	51.80	49.21	2	
1201927SG	19"-27" adjustable seat height.	195.00	68.25	66.30	59.48	56.55	54.60	51.87	2	
Falt Rasa Glidas Add "EG" to the model no	It Reco Glidar, Add "EG" to the model no (e.g., 12018EG). Not available on model 1201027CG									

121 SERIES - Stools (N	, , , , , , , , , , , , , , , , , , ,			10.1					
Tubular steel frame, molded Martest® 21 or F	ortified Recycled WoodTM (FRWTM) hard plastic seat, nylon-base	swivel glides.	Optional felt-b	oase glides are	available. Me	etal surfaces are	e available chro	med.	
12118	173/4" seat height.	242.00	84.70	82.28	73.81	70.18	67.76	64.37	2
12124	237/6" seat height.	252.00	88.20	85.68	76.86	73.08	70.56	67.03	2
12130	29³/₄" seat height.	263.00	92.05	89.42	80.22	76.27	73.64	69.96	2
1211927SG	19"-27" adjustable seat height, steel-base swivel glides only.	263.00	92.05	89.42	80.22	76.27	73.64	69.96	2
Felt-Base Glides - Add "FG" to the model no	olt-Base Glides - Add "FG" to the model no. (e.g., 12118FG). Not available on model 1211927SG.								

	122 SERIES - Stools									
	Tubular steel frame, formed steel seat with a steel frame powder coat finish.	Masonite® inset, nylon-base swivel glides. Optional felt-base glides.	les are available	e for models 1	2218, 12224	and 12230 on	ly. Metal surfa	ces are availab	ile with a Silver	r Mist
	12218	17³/e" seat height.	175.00	61.25	59.50	53.38	50.75	49.00	46.55	2
1	12224	23³/e" seat height.	186.00	65.10	63.24	56.73	53.94	52.08	49.48	2
1	12230	29³/s" seat height.	196.00	68.60	66.64	59.78	56.84	54.88	52.14	2
1	1221927SG	19"-27" adjustable seat height, steel-base swivel glides only.	196.00	68.60	66.64	59.78	56.84	54.88	52.14	2
1	1222533SG	25"-33" adjustable seat height, steel-base swivel glides only.	207.00	72.45	70.38	63.14	60.03	57.96	55.06	2
	Felt-Base Glides - Add "FG" to the model no	. (e.g., 12218FG). Not available on models 1221927SG and 12	222533SG.							

125 SERIES - Stools									
Tubular steel frame, 1" thick wooden seat, nyl	on-base swivel glides. Black frame with Chrome lower legs. Ligh	nt Oak seat and	backrest.						
1251836	18"-291/2" seat height. Light Oak with Black frame, Chrome lower legs.	568.00	146.42	146.42	138.82	138.82	129.31	129.31	1
1251836B	18"-29"/:" seat height, with backrest. Light Oak with Black frame, Chrome lower legs. "One unit, ships in two cartons.	776.00	199.82	199.82	189.44	189.44	176.46	176.46	*1

	FOLDING CHAIRS									
	Tubular steel frame, front and rear leg brace its bottom edge. All brackets are welded to	es and polyethylene leg caps. Contoured, one-piece seat pan c the frame. Metal surfaces are available with a powder coat fin	onsists of stee ish. Seat heig	l with a curled ht: 17".	d lower edge.	Curved steel	backrest pane	l is curled alor	ng the full wid	th of
	162	Front and rear leg braces.	83.00	29.05	28.22	25.32	24.07	23.24	22.08	4
	167	One front and two rear leg braces.	89.00	31.15	30.26	27.15	25.81	24.92	23.67	4
	168	Vinyl upholstered seat and back.	122.00	42.70	41.48	37.21	35.38	34.16	32.45	4
	188	Fabric upholstered seat and back.	127.00	44.45	43.18	38.74	36.83	35.56	33.78	4
		·								
•										
١										

<b>CLASSROOM</b>	BASICS						SOLD IN F	ULL CARTONS	S ONLY
		List Price	(Tailgate Net Price)					Units	
		F.O.B.	\$0-	\$1,001-	\$4,001-	\$15,001-	\$40,001-	\$100,001-	Per
Model No.	Description	Warehouse	\$1,000	\$4,000	\$15,000	\$40,000	\$100,000	\$250,000	Ctn.





Felt-Base Glides - Add "FG" to the model no. (e.g., 2018FG).



#### 2000 SERIES - Sled-Based Stack Chairs

Tubular steel sled-based legs, one-piece, molded polypropylene shell. Metal surfaces are available chromed. For use on carpeted surfaces only 18" seat height. 144 00 50 40 48.96 43 92



#### 2000 SERIES - Mobile Task Chairs

Tubular steel legs, one-piece, molded polypropylene shell, four 2" dual-wheel swivel casters. Metal surfaces are available chromed. For use on both carpeted and non-carpeted floors. 56.44 181/2" seat height. 166.00 58.10 46.48 44.16 2 2050ELP 181/2" seat height, extra-large seat. 246.00 83.64 75.03 71.34 68.88 65.44 2



#### 2000 SERIES - Chair Desks

Tubular steel frame, one-piece molded polypropylene shell. Models are available a particleboard-core high-pressure laminate work surface with beveled and lacquer-sealed edges. Available with or without a steel-rod bookrack. Nylon-base swivel glides. Optional felt-base glides are available. Metal surfaces are available chromed.



2400BR	18" x 24" laminate top, bookrack.	365.00	127.75	124.10	111.33	105.85	102.20	97.09	2
2400NBR	18" x 24" laminate top, no bookrack.	335.00	117.25	113.90	102.18	97.15	93.80	89.11	2

Felt-Base Glides - Add "FG" to the model no. (e.g., 2400BRFG).



#### 3000 SERIES - 4-Leg Stack Chairs

Tubular steel frame, molded Martest® 21 or Fortified Recycled Wood™ (FRW™) hard plastic seat and back, nylon-base swivel glides. Optional felt-base glides are available. Metal surfaces are available chromed. 202 00 70 70 68 68 61 61 58 58 56 56 53 73 3012 12" seat height 3014 202.00 70.70 68.68 61.61 58.58 56.56 53.73 4 14" seat height. 3016 216.00 75 60 73 44 65 88 62 64 16" seat height 60 48 57 46 4 18" seat height. 222.00 7770 75 48 6771 64 38 62 16 59.05 4

Felt-Base Glides - Add "FG" to the model no. (e.g., 3018FG).




#### 3000 SERIES - Mobile Task Chairs (Adjustable-Height)

18" to 223/8" seat height.

Martest® 21 or Fortified Recycled WoodTM (FRWTM) hard plastic seat and back, pneumatic cylinder. Chair swivels 360°. Pedestal base has a five-prong construction. Five 2" diameter, dual-wheel, hooded swivel casters. Seat height adjusts from 18" to 22%".





41 76

40.32

38.30

4



#### 3000 SERIES - Chair Desks

Tubular steel frame, Martest® 21 or Fortified Recycled WoodTM (FRWTM) hard plastic seat and back. Models are available with an FRWTM hard plastic work surface. Nylon-base swivel glides. Optional felt-base glides are available. Metal surfaces are available chromed.



3400BRM	18" x 24" hard plastic top, bookrack	494.00	172.90	167.96	150.67	143.26	138.32	131.40	2
3400NBRM	18" x 24" hard plastic top, no bookrack	460.00	161.00	156.40	140.30	133.40	128.80	122.36	2
3400LABRM	18" x 21" x 30" hard plastic top, bookrack	505.00	176.75	171.70	154.03	146.45	141.40	134.33	2
3700BRM	14½" x 20" x 28" hard plastic top, bookrack	485.00	169.75	164.90	147.93	140.65	135.80	129.01	2



#### 3000 SERIES - Sled-Based Chair Desks (18" x 24" Top)

Tubular steel frame, Martest® 21 hard plastic seat and back. Double-entry configuration allows easy seat access from either side of the unit. Models are available with an FRW™ hard plastic work surface. Available with a steel-rod bookrack. Four snap-on nylon glides. Metal surfaces are available chromed.



3640BRM	18" x 24" hard plastic top, bookrack	743.00	260.05	252.62	226.62	215.47	208.04	197.64	1

<b>CLASSROOM BAS</b>	SICS						SOLD IN F	ULL CARTONS	S ONLY
		List Price	(Tailgate Net Price)					Units	
		F.O.B.	\$0-	\$1,001-	\$4,001-	\$15,001-	\$40,001-	\$100,001-	Per
Model No.	Description	Warehouse	\$1,000	\$4,000	\$15,000	\$40,000	\$100,000	\$250,000	Ctn.





9000 SERIES - 4-Leg	0000 SERIES - 4-Leg Stack Chairs								
Tubular steel frame, one-piece molded polye	thylene shell. Nylon-base swivel glides. Optional felt-base glides	are available.	Metal surfaces	are available	chromed.				
9010	10" seat height.	95.00	33.25	32.30	28.98	27.55	26.60	25.27	4
9012	12" seat height.	95.00	33.25	32.30	28.98	27.55	26.60	25.27	4
9014	14" seat height.	95.00	33.25	32.30	28.98	27.55	26.60	25.27	4
9016	16" seat height.	108.00	37.80	36.72	32.94	31.32	30.24	28.73	4
9018	18" seat height.	113.00	39.55	38.42	34.47	32.77	31.64	30.06	4

Felt-Base Glides - Add "FG" to the model no. (e.g., 9018FG).

#### 9000 SERIES - Sled-Based Stack Chairs

Tubular steel sled-based legs, one-piece, molded polyethylene shell. Metal surfaces are available chromed. For use on carpeted surfaces only.

9614	14" seat height.	124.00	43.40	42.16	37.82	35.96	34.72	32.98	4
9616	16" seat height.	140.00	49.00	47.60	42.70	40.60	39.20	37.24	4
9618	18" seat height.	144.00	50.40	48.96	43.92	41.76	40.32	38.30	4

#### 9000 SERIES - Mobile Task Chairs

Tubular steel legs, one-piece, molded polyethylene shell, four 2" dual-wheel swivel casters. Chairs with seat and back pads consist of polyurethane foam covered with fabric. Metal surfaces are available chromed. For use on both carpeted and non-carpeted floors.

9050	18" seat height.	166.00	58.10	56.44	50.63	48.14	46.48	44.16	2
9050P	18" seat height, upholstered seat and back pads.	221.00	77.35	75.14	67.41	64.09	61.88	58.79	2

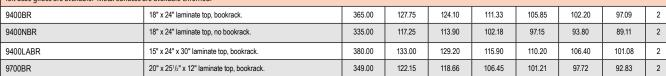
#### 9000 SERIES - Mobile Task Chairs (Adjustable-Height)

One-piece molded polyethylene shell, pneumatic cylinder. Models are available with seat and back pads consisting of polyurethane foam covered with fabric. Chair swivels 360°. Pedestal base has a five-prong construction. Five 2" diameter, dual-wheel, hooded swivel casters. Seat height adjusts from 18¼" to 22½". The overall height is adjustable from 30¼" to 34½".

9260PGC | 18"/\*" to 22"/\*" seat height. | 470.00 | 164.50 | 159.80 | 143.35 | 136.30 | 131.60 | 125.02 |

#### 9000 SERIES - Chair Desks

Tubular steel frame, one-piece molded polyethylene shell. Models are available a particleboard-core high-pressure laminate work surface with beveled and lacquer-sealed edges. Nylon-base swivel glides. Optional felt-base glides are available. Metal surfaces are available chromed.



Felt-Base Glides - Add "FG" to the model no. (e.g., 9700BRFG).

#### 9000 SERIES - Sled-Based Chair Desks

Tubular steel frame, one-piece molded polyethylene shell. A convenient double-entry configuration allows easy seat access from either side of the unit. Models are available a particleboard-core high-pressure laminate work surface with beveled and lacquer-sealed edges. Four snap-on nylon glides. Metal surfaces are available chromed.

9640BR	18" x 24" laminate top, bookrack	469.00	164.15	159.46	143.05	136.01	131.32	124.75	1
						1			



#### ANALOGY™ SERIES - 4-Leg Stack Chairs Tubular steel frame and ergonomically contoured polypropylene shell. Nylon-base swivel glides. Optional felt-base glides are available. Metal surfaces are available chromed. 137.00 41.79 AN14 14" seat height 47.95 46.58 39.73 38.36 36.44 5 AN16 16" seat height. 158.00 55.30 53.72 48.19 45.82 44.24 42.03 5 AN18 18" seat height. 179.00 62.65 60.86 54.60 51.91 50.12 47.61 4 AN18EL 181/2" seat height, extra-large seat. 69.70 59.45 54.53 4 205.00 71.75 62.53 57.40

Felt-Base Glides - Add "FG" to the model no. (e.g., AN18FG).

#### **ANALOGY™ SERIES - Choose To Move Chairs**

Tubular steel frame and ergonomically contoured polypropylene shell. While the chair is in active mode, you can move from side-to-side or back-and-forth, letting students shift and adjust to their most comfortable position. When general seating is more appropriate, a simple twist transforms the chair into an ergonomic, fixed position. Nylon-base swivel glides. Standard with Graphite glide sleeves only. Metal surfaces are available chromed.

ANC2M18 18%" seat height. 325	.00		113.75	110.50	99.13	94.25	91.00	86.45	1
-------------------------------	-----	--	--------	--------	-------	-------	-------	-------	---

#### ANALOGY™ SERIES - Mobile Task Chairs

Ergonomically contoured polypropylene shell, a pneumatic cylinder. Chair swivels 360°. Pedestal base has a five-prong construction. Five 2" diameter, dual-wheel, hooded swivel casters

ANTASK18	15 <sup>11</sup> / <sub>16</sub> " to 20 <sup>11</sup> / <sub>32</sub> " seat height.	470.00	164.50	159.80	143.35	136.30	131.60	125.02	1





<b>CLASSROOM BAS</b>	ICS						SOLD IN F	ULL CARTONS	S ONLY
		List Price	(Tailgate Net Price)						Units
		F.O.B.	\$0-	\$1,001-	\$4,001-	\$15,001-	\$40,001-	\$100,001-	Per
Model No.	Description	Warehouse	\$1,000	\$4,000	\$15,000	\$40,000	\$100,000	\$250,000	Ctn.





INE CERTIES - T-ECG CO	Colities - Tieg otdox onding								
Tubular steel frame, one-piece molded polypi	ropylene shell, nylon-base swivel glides. Metal surfaces are availa	able chromed.							
N212	12" seat height.	95.00	33.25	32.30	28.98	27.55	26.60	25.27	4
N214	14 <sup>1</sup> / <sub>2</sub> " seat height.	95.00	33.25	32.30	28.98	27.55	26.60	25.27	4
N216	161/2" seat height.	108.00	37.80	36.72	32.94	31.32	30.24	28.73	4
N218	18" seat height.	113.00	39.55	38.42	34.47	32.77	31.64	30.06	4
N218EL	181/4" seat height, extra-large seat.	140.00	49.00	47.60	42.70	40.60	39.20	37.24	4
Felt-Rase Glides - Add "FG" to the model no	Raca Glidas - Add "FG" to the model no. (e.g., N218FG)								



N2 SERIES - 4-Leg Stack Chairs







Felt-Base Glides - Add "FG" to the model no. (e.g., N918FG).

#### **METAPHOR® SERIES - Mobile Task Chairs**

One-piece molded polypropylene shell, a pneumatic cylinder. Chair swivels 360°. Pedestal base has a five-prong construction. Five 2" diameter, dual-wheel, hooded swivel casters.





#### **METAPHOR® SERIES - Lab Stools**

One-piece molded polypropylene shell, pneumatic cylinder. Chair swivels 360°. Pedestal base has a five-prong construction. Adjustable 18" diameter Chrome footring. Five 2" diameter, dual-wheel, hooded swivel casters. Seat height adjusts from 18%" to 26%"; the footring is adjustable from 8" to 14". The overall height is adjustable from 32" to 39%"



183/4" to 261/4" seat height. 549.00 192.15 186.66 167.45 159.21 153.72 146.03



#### **METAPHOR® SERIES - Chair Desks**

Tubular steel frame, one-piece molded polypropylene shell. Models are available with a partideboard-core high-pressure laminate work surface with beveled and lacquer-sealed edges. Nylon-base swivel glides. Optional felt-base glides are available. Metal surfaces are available chromed. Seat height 18". Overall dimensions: 363/4"D x 253/8"W x 31"H. Body Clearance: 16".



151.48 143.91 2 N9CONBR 541.00 189.35 183.94 165.01 156.89 19%" x 25%" laminate top, no bookrack

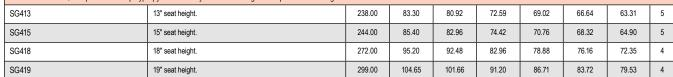




#### SAGE™ SERIES - 4-Leg Stack Chairs

Tubular steel frame, one-piece molded polypropylene shell. Nylon-base swivel glides. Optional felt-base glides are available. Metal surfaces are available chromed.





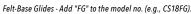


Felt-Base Glides - Add "FG" to the model no. (e.g., SG418FG).

## SAGE™ SERIES - 4-Leg Stack Chairs with Civitas Frame



Tubular steel frame, one-piece molded polypropylene shell, nylon-base swivel glides. Metal surfaces are available chromed 246.00 86.10 83.64 75.03 71.34 68.88 65.44 4 CS18 18" seat height.





**SAGE™ SERIES - Cantilever Chairs** Tubular steel frame, one-piece molded polypropylene shell. Four nylon, swiveling, self-leveling nylon-base glides, two of which cover the ends of the frame tubes. Optional swiveling, self-leveling felt-base glides are available. Metal surfaces are available chromed. Standard with Graphite color glides only.

	, , ,								/
SGCANT18	181/s" seat height.	284.00	99.40	96.56	86.62	82.36	79.52	75.54	2

<b>CLASSROOM BAS</b>	CLASSROOM BASICS SOLD IN FULL CARTONS ONLY										
		List Price	(Tailgate Net Price)						Units		
		F.O.B.	\$0-	\$1,001-	\$4,001-	\$15,001-	\$40,001-	\$100,001-	Per		
Model No.	Description	Warehouse	\$1,000	\$4,000	\$15,000	\$40,000	\$100,000	\$250,000	Ctn.		

#### SAGE™ SERIES - C2M (Choose To Move Chairs) 4-Leg Chairs

Tubular steel frame and ergonomically contoured polypropylene shell. While the chair is in active mode, you can move from side-to-side or back-and-forth, letting students shift and adjust to their most comfortable position. When general seating is more appropriate, a simple twist transforms the chair into an ergonomic, fixed position. Nylon-base swivel glides. Standard with Graphite glide sleeves only. Metal surfaces are available chromed.

SGC	2M18	18" seat height.	400.00	140.00	136.00	122.00	116.00	112.00	106.40	1

#### SAGE™ SERIES - Mobile Task Chairs

One-piece molded polypropylene shell, a pneumatic cylinder. Chair swivels 360°. Pedestal base has a five-prong construction. Five 2" diameter, dual-wheel, hooded swivel casters

SGTASK18	16"-20 <sup>1</sup> / <sub>2</sub> " seat height.	528.00	184.80	179.52	161.04	153.12	147.84	140.45	1
SGTASK18P	16"-201/2" seat height, upholstered padded seat.	586.00	205.10	199.24	178.73	169.94	164.08	155.88	1

#### SAGE™ SERIES - Lab Stools

One-piece molded polypropylene shell, pneumatic cylinder. Also available with a seat pad that consists of polyurethane foam covered with fabric. Chair swivels 360°. Pedestal base has a five-prong construction. Adjustable 18" diameter Chrome footring. Five 2" diameter, dual-wheel, hooded swivel casters. Seat height adjusts from 19%" to 27"; the footring is adjustable from 8" to 14". The overall height is adjustable from 34%" to 42".

SGLAB	191/2" to 27" seat height.	607.00	212.45	206.38	185.14	176.03	169.96	161.46	1
SGLABP	19 <sup>1</sup> / <sub>2</sub> " to 27" seat height, upholstered padded seat.	665.00	232.75	226.10	202.83	192.85	186.20	176.89	1

#### **ZUMA® SERIES - 4-Leg Stack Chairs**

Tubular steel frame, one-piece molded polypropylene shell. Nylon-base swivel glides. Optional felt-base glides are available. Metal surfaces are available chromed.

ZU413	13" seat height.	204.00	71.40	69.36	62.22	59.16	57.12	54.26	5
ZU415	15" seat height.	215.00	75.25	73.10	65.58	62.35	60.20	57.19	5
ZU418	18" seat height.	236.00	82.60	80.24	71.98	68.44	66.08	62.78	4

Felt-Base Glides - Add "FG" to the model no. (e.g., ZU418FG).

#### **ZUMA® SERIES - 4-Leg Stack Chairs with Civitas Frame**

Tubular steel frame, one-piece molded polypropylene shell. Nylon-base swivel glides. Optional felt-base glides are available. NOTE: For standard and optional glides, glide sleeves are available only in Virco's Graphite color. Optional configurations include locking swivel casters.

CZ18	18" seat height	210.00	73.50	71.40	64.05	60.90	58.80	55.86	4
CZ18C	18" seat height, casters.	263.00	92.05	89.42	80.22	76.27	73.64	69.96	2

Felt-Base Glides - Add "FG" to the model no. (e.g., CZ18FG).

#### **ZUMA® SERIES - Floor Rocker**

Ergonomically contoured polypropylene shell with a color-coordinated base. The base is covered with a non-marring black padded cushion for a smooth rock. Rockers provide a gentle back-and-forth motion and encourage healthy sitting. Approximate seat height is 5½".

ZFLROCK15	K - 4th Grade. Overall dimensions: 16"W x 21"D x 17 <sup>1</sup> / <sub>4</sub> "H.	215.00	75.25	73.10	65.58	62.35	60.20	57.19	1
ZFLROCK18	5th Grade and up. Overall dimensions: 18"W x 221/2"D x 191/2"H.	236.00	82.60	80.24	71.98	68.44	66.08	62.78	1

#### **ZUMA® SERIES - Rocking Chairs**

Tubular steel frame, one-piece molded polypropylene shell with color-coordinated glides. Four nylon glides, two of which cover the ends of the frame tubes. Recommended for use on carpeted surfaces only; however, an optional factory-installed felt strip on the bottom of each leg is available for flooring applications where a felt contact surface is appropriate. Metal surfaces are available chromed.

ZROCK13	13" seat height.	301.00	105.35	102.34	91.81	87.29	84.28	80.07	2
ZROCK15	15" seat height.	307.00	107.45	104.38	93.64	89.03	85.96	81.66	2
ZROCK18	175/s" seat height.	331.00	115.85	112.54	100.96	95.99	92.68	88.05	2

Felt Strip on Each Leg - Add "FG" to the model no. (e.g., ZROCK18FG).

#### **ZUMA® SERIES - Cantilever Chairs**

Tubular steel frame, one-piece molded polypropylene shell. Four nylon, swiveling, self-leveling nylon-base glides, two of which cover the ends of the frame tubes. Metal surfaces are available chromed. Standard with Graphite color glides only.

ZCANT15	15 <sup>13</sup> / <sub>16</sub> " seat height.	226.00	79.10	76.84	68.93	65.54	63.28	60.12	2
ZCANT18	181/s" seat height.	247.00	86.45	83.98	75.34	71.63	69.16	65.70	2

Felt-Base Glides - Add "FG" to the model no. (e.g., ZCANT18FG).



<b>CLASSROOM BAS</b>	CLASSROOM BASICS SOLD IN FULL CARTONS ONLY										
		List Price	(Tailgate Net Price)						Units		
		F.O.B.	\$0-	\$1,001-	\$4,001-	\$15,001-	\$40,001-	\$100,001-	Per		
Model No.	Description	Warehouse	\$1,000	\$4,000	\$15,000	\$40,000	\$100,000	\$250,000	Ctn.		

### **ZUMA® SERIES - Stacking Cantilever Chairs**

Tubular steel frame, one-piece molded polypropylene shell. Recommend chairs stack 4 high. Under-seat bumpers protect contact surfaces and allow chair to easily rest on table/desk surface. Four nylon, swiveling, self-leveling nylon-base glides, two of which cover the ends of the frame tubes. Metal surfaces are available chromed. Standard with Graphite color glides only.

ZSTCANT15	15" seat height.	252.00	88.20	85.68	76.86	73.08	70.56	67.03	4
ZSTCANT18	18" seat height.	273.00	95.55	92.82	83.27	79.17	76.44	72.62	4

#### ZUMA® SERIES - C2M (Choose To Move Chairs) 4-Leg Chairs

Tubular steel frame and ergonomically contoured polypropylene shell. While the chair is in active mode, you can move from side-to-side or back-and-forth, letting students shift and adjust to their most comfortable position. When general seating is more appropriate, a simple twist transforms the chair into an ergonomic, fixed position. Nylon-base swivel glides. Standard with Graphite glide sleeves only. Metal surfaces are available chromed

									/
ZC2M18	18" seat height.	372.00	130.20	126.48	113.46	107.88	104.16	98.95	1

#### ZUMA® SERIES - Mobile Task Chairs

One-piece molded polypropylene shell, a pneumatic cylinder. Chair swivels 360°. Pedestal base has a five-prong construction. Five 2" diameter, dual-wheel, hooded swivel casters 16"-201/2" seat height. 1 ZTASK18 507.00 177.45 172.38 154.64 147.03 141 96 134.86

#### ZUMA® SERIES - Lab Stools (Adjustable-Height)

One-piece molded polypropylene shell, a pneumatic cylinder. Chair swivels 360°. Pedestal base has a five-prong construction. Adjustable 18" diameter Chrome footring. Five 2" diameter, dual-wheel, hooded swivel casters. Seat height adjusts from 19½" to 27"; the footring is adjustable from 8" to 14". The overall height is adjustable from 34½" to 42".

ZLAB	191/2"-27" seat height.	586.00	205.10	199.24	178.73	169.94	164.08	155.88	1

#### ZUMA® SERIES - Chair Desks (19%" x 25%" Bowfront Top)

Tubular steel frame, one-piece molded polypropylene shell. Models are available with an FRW™ hard plastic work surface. Nylon-base swivel glides. Optional felt-base glides are available. Metal surfaces are available chromed. Overall dimensions: 37¾"D x 25¾"W x 32¾"H. Body Clearance: 16½".

ZCONBRM	No bookrack.	669.00	234.15	227.46	204.05	194.01	187.32	177.95	2
								[	
								[	

#### ZUMA® SERIES - Student Desks

Tubular steel frame, rectangular Fortified Recycled Wood™ (FRW™) hard plastic work surface which includes a pencil groove. Available with a 30" and 22"-34"H adjustable table height. Legs are available chromed or with a powder coat finish. Nylon-base swivel glide. Optional felt-base glides are available.

Configurations include the following:

Chrome Backpack Hanger: Steel rod with a mounting plate, attached to the underside of the work surface.

Casters: Two rear legs with casters. (Only available on model ZADJ2026M).

Plastic Book Box: A 17½"W x 16"D x 4½"H rectangular book box consisting of molded polypropylene.

Z202630BHM	20"D x 261/s"W x 30"H, backpack hanger.	424.00	148.40	144.16	129.32	122.96	118.72	112.78	2
ZADJ2026BHM	20"D x 261/s"W x 22"-34"H, backpack hanger.	393.00	137.55	133.62	119.87	113.97	110.04	104.54	2
ZADJ2026BOXM	20"D x 26¹/s"W x 22"-34"H, plastic book box.	403.00	141.05	137.02	122.92	116.87	112.84	107.20	2
ZADJ2026BOXMC2	20"D x 261/s"W x 22"-34"H, plastic book box, two rear casters.	429.00	150.15	145.86	130.85	124.41	120.12	114.11	2
ZADJ2026M	20"D x 26¹/s"W x 22"-34"H.	372.00	130.20	126.48	113.46	107.88	104.16	98.95	2
ZADJ2026MC2	20"D x 261/s"W x 22"-34"H, two rear casters.	398.00	139.30	135.32	121.39	115.42	111.44	105.87	2

Felt-Base Glides - Add "FG" to the model no. (e.g., Z202630BHMFG).

#### ZUMA® SERIES - ZBOOM Desks (28" x 28" Top)

Tubular steel frame, boomerang-shaped work surface. Models are available with a FRWM hard plastic work surface. Work surface enables 4-desk clusters for collaborative learning activities. Models come standard with a 22" to 34" top-height adjustment range. Metal surfaces are available chromed or with a powder coat finish. Nylon-base swivel glides. Optional felt-base glides are available. Configurations include the following:

Chrome Backpack Hanger: Steel rod with a mounting plate, attached to the underside of the work surface. (BH)

Caster: A single caster is available only for the desk's middle leg; this single caster is not available for use with desks having stand-up height legs. Use of the caster increases the height range from 22"-34" to 23"-34". (C) Plastic Book Box: A 171/2"W x 16"D x 41/4"H rectangular book box consisting of molded polypropylene. (BB)

Stand-Up Height: An optional stand-up height top range of 29"-41". (SU)

Wire Book Basket: An all-steel, open-view, book basket measuring 4"H x 18"W x 15"D (BR)

Wile book basket. All all steel, open view, book basket measuring 4 11x 10 W x 15 D. (bit)												
ZBOOMBBM	28"D x 28"W x 22"-34"H, plastic book box.	478.00	167.30	162.52	145.79	138.62	133.84	127.15	2			
ZBOOMBHM	28"D x 28"W x 22"-34"H, backpack hanger.	457.00	159.95	155.38	139.39	132.53	127.96	121.56	2			
ZBOOMBRM	28"D x 28"W x 22"-34"H, wire book basket.	467.00	163.45	158.78	142.44	135.43	130.76	124.22	2			
ZBOOMM	28"D x 28"W x 22"-34"H.	436.00	152.60	148.24	132.98	126.44	122.08	115.98	2			
ZBOOMCM	28"D x 28"W x 23"-34"H, one caster.	488.00	170.80	165.92	148.84	141.52	136.64	129.81	2			
ZBOOMSUM	28"D x 28"W x 29"-41"H, stand-up.	478.00	167.30	162.52	145.79	138.62	133.84	127.15	2			

Felt-Base Glides - Add "FG" to the model no. (e.g., ZBOOMMFG).





<b>CLASSROOM BAS</b>	CLASSROOM BASICS SOLD IN FULL CARTONS ONLY										
		List Price	(Tailgate Net Price)								
		F.O.B.	\$0-	\$1,001-	\$4,001-	\$15,001-	\$40,001-	\$100,001-	Per		
Model No.	Description	Warehouse	\$1,000	\$4,000	\$15,000	\$40,000	\$100,000	\$250,000	Ctn.		

#### ZUMA® SERIES - Student Desks (223/"D x 315/"W Top)

Tubular steel frame. Models are available with a 29" fixed-height. Models come with an FRW<sup>TM</sup> hard plastic work surface which includes a pencil groove. Metal surfaces are available chromed or with a powder coat finish. Nylon-base swivel glides.

ZDESK29M	22%"D x 31%"W x 29"H.	499.00	174.65	169.66	152.20	144.71	139.72	132.73	2

#### ZUMA® SERIES - Student Desks (21%"D x 28"W Top)

Tubular steel frame. Models are available with an FRW™ hard plastic work surface which includes a pencil groove. Metal surfaces are available chromed or with a powder coat finish. Nylon-base swivel glides.

ZDESK29QM	21%"D x 28"W x 29"H.	499.00	174.65	169.66	152.20	144.71	139.72	132.73	2

#### **ZUMA® SERIES - Trapezoid Shaped Student Desks**

Tubular steel frame. Models are available with an FRW<sup>TM</sup> hard plastic work surface which includes a pencil groove. Available with a 30" fixed height, 22"-34" and 29"-41" adjustable table height. Six desks can be clustered into a 6-foot hexagon for collaborative learning activities. Metal surfaces are available chromed or with a powder coat finish. Nylon-base swivel glides. Optional felt-base glides are available. Configurations include the following:

Plastic Book Box: A 17½"W x 16"D x 4¼"H rectangular book box consisting of molded polypropylene. (BOX)

Casters: Two rear legs with casters. (C2)

Wire Book Basket: An all-steel, open-view, book basket measuring 4"H x 18"W x 15"D. (BR)

ZHEXBOXM	21¹/s"D x 33"W x 22"-34"H, plastic book box.	369.00	129.15	125.46	112.55	107.01	103.32	98.15	2
ZHEXBOXMC2	211/s"D x 33"W x 22"-34"H, plastic book box, two front casters.	437.00	152.95	148.58	133.29	126.73	122.36	116.24	2
ZHEXBRM	211/s"D x 33"W x 22"-34"H, wire book basket.	358.00	125.30	121.72	109.19	103.82	100.24	95.23	2
ZHEXM	21¹/s"D x 33"W x 22"-34"H.	327.00	114.45	111.18	99.74	94.83	91.56	86.98	2
ZHEXMC2	211/k"D x 33"W x 22"-34"H, two rear leg casters.	353.00	123.55	120.02	107.67	102.37	98.84	93.90	2

Felt-Base Glides - Add "FG" to the model no. (e.g., ZHEXBOXMFG).

#### 72 SERIES - Student Desks (18" x 24" Top)

Tubular steel frame, nylon-base swivel glides. Models are available with an FRW<sup>TM</sup> hard plastic work surface. Models are available with a 25"-30" adjustable-height; or a 30" fixed-height. Metal surfaces are chromed. Optional felt-base glides are available.

72BRLBM	18"D x 24"W x 25"-30"H, bookrack.	373.00	130.55	126.82	113.77	108.17	104.44	99.22	2
72LBM	18"D x 24"W x 25"-30"H, no bookrack.	343.00	120.05	116.62	104.62	99.47	96.04	91.24	2
72BRLBN30M	18"D x 24"W x 30"H, bookrack.	413.00	144.55	140.42	125.97	119.77	115.64	109.86	2
72LBN30M	18"D x 24"W x 30"H, no bookrack.	383.00	134.05	130.22	116.82	111.07	107.24	101.88	2

Felt-Base Glides - Add "FG" to the model no. (e.g., 72BRLBMFG).

#### 751 SERIES - Student Desks (18" x 24" Top)

Tubular steel frame, enclosed steel book box with a lift-lid top. Adjustable top height range of 23" to 31". Book box dimensions are 23%"W x 17%"D x 5"H. Models are available with a particleboard-core high-pressure laminate work surface with beveled and lacquer-sealed edges, or an FRW™ hard plastic work surface. Four nylon-base swivel glides, one of which is adjustable. Optional felt-base glides are available. Models are available with a book box and upper legs with a powder coat finish and chrome lower legs.

751MBB	18"D x 24"W x 23"-31"H, laminate top.	363.00	127.05	123.42	110.72	105.27	101.64	96.56	2
751MBBM	18"D x 24"W x 23"-31"H, hard plastic top.	413.00	144.55	140.42	125.97	119.77	115.64	109.86	2

Felt-Base Glides - Add "FG" to the model no. (e.g., 751MBBFG).

#### 765 SERIES - Student Desks

Tubular steel frame, large steel book compartment and a 15" x 31" polyethylene modesty panel. The double-level book compartment consists of steel and has the following dimensions: inside width: 111/8"; overall depth: 151/2"; overall inside height: 14"; inside height, top level: 4"; inside height, bottom level: 10". Adjustable top height range of 22" to 30". Models are available with a particleboard-core high-pressure laminate work surface with beveled and lacquer-sealed edges. Four nylon-base swivel glides, one of which is adjustable. Optional felt-base glides are available. The book box and upper legs are available with a powder coat finish. The lower legs are chromed.

765MBB 34"W x 20"D x 22"-30"H, laminate top, metal book box.	337.00	117.95	114.58	102.79	97.73	94.36	89.64	1

Felt-Base Glides - Add "FG" to the model no. (e.g., 765MBBFG).

<b>CLASSROOM BAS</b>	CLASSROOM BASICS SOLD IN FULL CARTONS ONLY								
		List Price	(Tailgate Net Price)					Units	
		F.O.B.	\$0-	\$1,001-	\$4,001-	\$15,001-	\$40,001-	\$100,001-	Per
Model No.	Description	Warehouse	\$1,000	\$4,000	\$15,000	\$40,000	\$100,000	\$250,000	Ctn.

#### 785 SERIES - Student Desks (18"D x 24"W Top) - Open-Front Book Box

Tubular steel frame, open-front book box. Models are available with a tubular steel leg brace. Adjustable top height range of 23" to 31". Models are available with a particleboard-core high-pressure laminate work surface with beveled and lacquer-sealed edges, or an FRWTM hard plastic work surface. Four nylon-base swivel glides, one of which is adjustable. Optional felt-base glides are available. Models are available with a book box and upper legs with a powder coat finish and chrome lower legs.

785	18"D x 24"W x 23"-31"H, laminate top, plastic book box (21"W x 16"D x 4%"H).	185.00	64.75	62.90	56.43	53.65	51.80	49.21	2
785M	18"D x 24"W x 23"-31"H, hard plastic top, plastic book box (21"W x 16"D x $4$ %"H).	235.00	82.25	79.90	71.68	68.15	65.80	62.51	2
785MBB	18"D x 24"W x 23"-31"H, laminate top, metal book box (21½"W x 15"D x 4½"H).	195.00	68.25	66.30	59.48	56.55	54.60	51.87	2
785MBBM	18"D x 24"W x 23"-31"H, hard plastic top, metal book box (21½"W x 15"D x 4½"H).	245.00	85.75	83.30	74.73	71.05	68.60	65.17	2

Felt-Base Glides - Add "FG" to the model no. (e.g., 785MBBFG).

#### 785 SERIES - Student Desks (321/2"W x 191/8"D Top) Collaborative Top

Tubular steel frame, open-front plastic book box. Tops are hexagon-shaped to support collabortive grouping of desks. Adjustable top height range of 23" to 31". Models are available with a particleboard-core highpressure laminate work surface with beveled and lacquer-sealed edges. Four nylon-base swivel glides, one of which is adjustable. Optional felt-base glides are available. Models are available with powder coat finish upper legs and chrome lower legs.

Felt-Base Glides - Add "FG" to the model no. (e.g., 785CTFG).

#### 871 SERIES - Student Desks

Tubular steel frame, open-front plastic book box, nylon-base adjustable glides. Adjustable top height range of 22" to 30". Book box dimensions are 18½"W x 16"D x 4%"H. Models are available with a particleboardcore high-pressure laminate work surface with beveled and lacquer-sealed edges or an FRW<sup>TM</sup> hard plastic work surface. Model 878 has an 11/6" thick particleboard-core high-pressure laminate work surface with 11/6" profile T-mold edge banding. The upper legs are available with a powder coat finish. The lower legs are chromed.

3 3 11 3									
871	20"D x 26"W x 22"-30"H, laminated top, plastic book box.	386.00	135.10	131.24	117.73	111.94	108.08	102.68	2
871M	20"D x 261/s"W x 22"-30"H, hard plastic top, plastic book box.	446.00	156.10	151.64	136.03	129.34	124.88	118.64	2
8771	20"D x 26"W x 22"-30"H, laminated top.	375.00	131.25	127.50	114.38	108.75	105.00	99.75	2
8771M	20"D x 26¹/s"W x 22"-30"H, hard plastic top.	435.00	152.25	147.90	132.68	126.15	121.80	115.71	2
878	24"D x 48"W x 22"-30"H, laminate top, two-student desk, plastic book boxes.	647.00	226.45	219.98	197.34	187.63	181.16	172.10	1

#### **TEXT® SERIES - Student Desks**

Tubular steel frame. Models are available with an 1%" thick particleboard-core high-pressure laminate work surface with 1%" profile T-mold edge banding or an FRWTM hard plastic work surface. Models are available with a 26"-34" adjustable height work surface. Metal surfaces are available with a powder coat finish. Nylon glides. Optional felt-base glides are available. Plastic Book Box: A 17½"W x 16"D x 4¼"H rectangular book box consisting of molded polypropylene.

TD2128YADJM	21%"W x 28"L x 26"-34"H, hard plastic top.	586.00	205.10	199.24	178.73	169.94	164.08	155.88	1
TD24488YADJBB	24"W x 48"L x 26"-34"H, laminated top, two plastic book boxes.	630.00	220.50	214.20	192.15	182.70	176.40	167.58	1

Felt-Base Glides - Add "FG" to the model no. (e.g., TD24488YADJBBFG).

#### **TEXTAMETER™ SERIES - Instructor Desks**

Tubular steel frame. Models have a single pedestal configuration on the right side, an elliptical leg on the left side, and are standard with a center drawer and twin- wheel, locking ABS plastic casters. A three-drawer (box/box/file) unitized pedestal consists of welded steel components. The pedestals incorporates a drawer interlock system to allow only one drawer per pedestal to open at one time. Pedestal drawers are equipped with full-suspension steel ball-bearing slides. A master-keyed, core-removable lock secures drawers with one lock assembly ("gang locking"); one lock per pedestal. Models come with an 1½" thick particleboard-core high-pressure laminate work surface with 11/8" profile T-mold edge banding. Metal surfaces are available with a powder coat finish.

T3066P	30"W x 66"L x 283/4"H, top with radius on one end, right-side	3019.00	1056.65	1026.46	920.80	875.51	845.32	803.05	<b>•</b> 7	l
	pedestal.									
	◆One unit, ships in 7 cartons.									

#### 540 SERIES - Teacher Desks

Single-pedestal, 30" x 48" teacher desk features a locking box and file drawer, and an independent locking center drawer. Double-pedestal, 30" x 60" teacher desk features an independent locking center drawer, and two hanging box/file drawers with independent locks. Models are available with an 1½" thick particleboard-core high-pressure laminate work surface with 1½" profile T-mold edge banding. Four adjustable nylon glides. Metal surfaces are available with a powder coat finish, legs are available chromed.

543	Single-pedestal, 48"L x 30"D x 29 <sup>s</sup> / <sub>8</sub> "H.	1596.00	558.60	542.64	486.78	462.84	446.88	424.54	1
546	Double-pedestal, 60"L x 30"D x 295%"H.	2220.00	777.00	754.80	677.10	643.80	621.60	590.52	1



CLASSROOM BASICS SOLD IN FULL CARTONS ONLY									S ONLY
		List Price	(Tailgate Net Price)					No. of	
		F.O.B.	\$0-	\$1,001-	\$4,001-	\$15,001-	\$40,001-	\$100,001-	Otns.
Model No.	Description	Warehouse	\$1,000	\$4,000	\$15,000	\$40,000	\$100,000	\$250,000	PerUnit

#### **4000 SERIES - Activity Tables**

Tubular steel legs. Models are available with an 11/8" thick particleboard-core high-pressure laminate work surface with 11/8" profile T-mold edge banding. Standard legs adjusts from 22" to 30" in one-inch increments. Short adjustable legs are enabling a top height of 17" to 25" in one-inch increments. Models with short adjustable legs include the letters LO. Upper legs have a powder coat finish with chrome lower legs. Nylonbase swivel glides. Optional felt-base glides are available.

	Optional Accessories: High-impact plastic total	e tray kit, specify model UTOTE.								
	482436	24" x 36", standard legs, 22"-30" height.	260.00	91.00	88.40	79.30	75.40	72.80	69.16	2
	482448	24" x 48", standard legs, 22"-30" height.	281.00	98.35	95.54	85.71	81.49	78.68	74.75	2
	482448LO	24" x 48", short legs, 17"-25" height.	291.00	101.85	98.94	88.76	84.39	81.48	77.41	2
	482460	24" x 60", standard legs, 22"-30" height.	344.00	120.40	116.96	104.92	99.76	96.32	91.50	2
	482460LO	24" x 60", short legs, 17"-25" height.	354.00	123.90	120.36	107.97	102.66	99.12	94.16	2
	482472	24" x 72", standard legs, 22"-30" height.	386.00	135.10	131.24	117.73	111.94	108.08	102.68	2
	483048	30" x 48", standard legs, 22"-30" height.	292.00	102.20	99.28	89.06	84.68	81.76	77.67	2
	483048LO	30" x 48", short legs, 17"-25" height.	302.00	105.70	102.68	92.11	87.58	84.56	80.33	2
	483060	30" x 60", standard legs, 22"-30" height.	355.00	124.25	120.70	108.28	102.95	99.40	94.43	2
	483060LO	30" x 60", short legs, 17"-25" height.	365.00	127.75	124.10	111.33	105.85	102.20	97.09	2
	483072	30" x 72", standard legs, 22"-30" height.	397.00	138.95	134.98	121.09	115.13	111.16	105.60	2
	483072LO	30" x 72", short legs, 17"-25" height.	407.00	142.45	138.38	124.14	118.03	113.96	108.26	2
	483660	36" x 60", standard legs, 22"-30" height.	365.00	127.75	124.10	111.33	105.85	102.20	97.09	2
	483672	36" x 72", standard legs, 22"-30" height.	407.00	142.45	138.38	124.14	118.03	113.96	108.26	2
	483672LO	36" x 72", short legs, 17"-25" height.	417.00	145.95	141.78	127.19	120.93	116.76	110.92	2
	4842R	42" round, standard legs, 22"-30" height.	349.00	122.15	118.66	106.45	101.21	97.72	92.83	2
	484848	48" x 48", standard legs, 22"-30" height.	428.00	149.80	145.52	130.54	124.12	119.84	113.85	2
	4848R	48" round, standard legs, 22"-30" height.	428.00	149.80	145.52	130.54	124.12	119.84	113.85	2
	4848RLO	48" round, short legs, 17"-25" height.	438.00	153.30	148.92	133.59	127.02	122.64	116.51	2
	4860R	60" round, standard legs, 22"-30" height.	567.00	198.45	192.78	172.94	164.43	158.76	150.82	2
	48COOP72	36" x 72" half-moon, standard legs, 22"-30" height.	705.00	246.75	239.70	215.03	204.45	197.40	187.53	2
-	48FLOW60	60" flower, standard legs, 22"-30" height.	834.00	291.90	283.56	254.37	241.86	233.52	221.84	2
	48FLOW60LO	60" flower, short legs, 17"-25" height.	844.00	295.40	286.96	257.42	244.76	236.32	224.50	2
	48HORSE60	60" x 66" horseshoe, standard legs, 22"-30" height.	795.00	278.25	270.30	242.48	230.55	222.60	211.47	2
	48HORSE60LO	60" x 66" horseshoe, short legs, 17"-25" height.	805.00	281.75	273.70	245.53	233.45	225.40	214.13	2
100	48HORSE60DC	60" deep-center horseshoe, standard legs, 22"-30" height.	795.00	278.25	270.30	242.48	230.55	222.60	211.47	3
	48KID72	48" x 72" kidney, standard legs, 22"-30" height.	705.00	246.75	239.70	215.03	204.45	197.40	187.53	2
	48KID72LO	48" x 72" kidney, short legs, 17"-25" height.	715.00	250.25	243.10	218.08	207.35	200.20	190.19	2
	48TRAP48	24" x 48" trapezoid, standard legs, 22"-30" height.	258.00	90.30	87.72	78.69	74.82	72.24	68.63	2
	48TRAP60	30" x 60" trapezoid, standard legs, 22"-30" height.	408.00	142.80	138.72	124.44	118.32	114.24	108.53	2
	48TRAP60LO	30" x 60" trapezoid, short legs, 17"-25" height.	418.00	146.30	142.12	127.49	121.22	117.04	111.19	2
	48SL3054	30" x 54" slide, standard legs, 22"-30" height.	376.00	131.60	127.84	114.68	109.04	105.28	100.02	2
	48SL3060	30" x 60" slide, standard legs, 22"-30" height.	407.00	142.45	138.38	124.14	118.03	113.96	108.26	2
2	48NEST54	54" nest, standard legs, 22"-30" height.	342.00	119.70	116.28	104.31	99.18	95.76	90.97	2
	48NEST60	60" nest, standard legs, 22"-30" height.	384.00	134.40	130.56	117.12	111.36	107.52	102.14	2
00	48SWV54	54" swerve, standard legs, 22"-30" height.	567.00	198.45	192.78	172.94	164.43	158.76	150.82	2

Felt-Base Glides - Add "FG" to the model no. (e.g., 482472FG).



UTOTE Tote Tray: 12"W x 4"H x 16"D Runners:  $1^{1}/_{2}$ "W x  $^{3}/_{4}$ "D x  $13^{1}/_{2}$ "L. 57.00 19.95 19.38 17.39 16.53 15.96 15.16 2 This kit consists of a tote tray, three steel runners and fasteners.

1月日日日日日

<b>CLASSROOM BAS</b>	CLASSROOM BASICS						SOLD IN F	ULL CARTONS	S ONLY
		List Price	(Tailgate Net Price)					No. of	
		F.O.B.	\$0-	\$1,001-	\$4,001-	\$15,001-	\$40,001-	\$100,001-	Otns.
Model No.	Description	Warehouse	\$1,000	\$4,000	\$15,000	\$40,000	\$100,000	\$250,000	PerUnit

# **5000 SERIES - Activity Tables**

Tubular steel thick profile legs. Models are available with an 11/8" thick particleboard-core high-pressure laminate work surface with 11/8" profile T-mold edge banding. 30" fixed-height legs have a powder coat finish. Optional Configurations include: 24" to 32" adjustable legs with ABS plastic glides. Upper legs have a powder coat finish with chrome lower legs. (ADJ)

50306030   30°D x 60°W x 30°H.   476.00   166.60   161.84   145.18   138.04   133.28   50307230   30°D x 72°W x 30°H.   520.00   182.00   176.80   156.60   150.80   145.60   5060R30   60° round x 30°H.   699.00   244.65   237.66   213.20   202.71   195.72   200.00   200.	29.06 2 28.662 2 38.32 2 35.93 2 24.24 2 23.16 2 34.86 2 32.47 2 11.25 2
50307230         30°D x 72°W x 30°H.         520.00         182.00         176.80         158.60         150.80         145.60           5060R30         60° round x 30°H.         699.00         244.65         237.66         213.20         202.71         195.72           50KID7230         48°D x 72°W x 30°H, kidney.         843.00         295.05         286.62         257.12         244.47         236.04           50NEST6430         54° nest x 30°H.         463.00         162.05         157.42         141.22         134.27         129.64           50NEST6030         60° nest x 30°H.         507.00         177.45         172.38         154.64         147.03         141.96           50SL305430         30°D x 54°W x 30°H, slide.         498.00         174.30         169.32         151.89         144.42         139.44           50SL306030         30°D x 60°W x 30°H, slide.         531.00         185.85         180.54         161.96         153.99         148.68           50SWV5430         54° swerve x 30°H.         699.00         244.65         237.66         213.20         202.71         195.72           50TRAP6030         30°D x 60°W x 30°H, trapezoid.         532.00         186.20         180.88         162.26         154.28         <	38.32 2 35.93 2 24.24 2 23.16 2 34.86 2 111.25 2
5060R30       60" round x 30"H.       699.00       244.65       237.66       213.20       202.71       195.72         50KID7230       48"D x 72"W x 30"H, kidney.       843.00       295.05       286.62       257.12       244.47       236.04         50NEST5430       54" nest x 30"H.       463.00       162.05       157.42       141.22       134.27       129.64         50NEST6030       60" nest x 30"H.       507.00       177.45       172.38       154.64       147.03       141.96         50SL305430       30"D x 54"W x 30"H, slide.       498.00       174.30       169.32       151.89       144.42       139.44         50SL306030       30"D x 60"W x 30"H, slide.       531.00       185.85       180.54       161.96       153.99       148.68         50SWV5430       54" swerve x 30"H.       699.00       244.65       237.66       213.20       202.71       195.72         50TRAP6030       30"D x 60"W x 30"H, trapezoid.       532.00       186.20       180.88       162.26       154.28       148.96         503048ADJ       30"D x 60"W, 24"-32" adjustable height.       506.00       177.10       172.04       154.33       146.74       141.68         503072ADJ       30"D x 72"W, 24"-32" adjustable height.	35.93 2 24.24 2 233.16 2 34.86 2 32.47 2
50KID7230       48"D x 72"W x 30"H, kidney.       843.00       295.05       286.62       257.12       244.47       236.04         50NEST5430       54" nest x 30"H.       463.00       162.05       157.42       141.22       134.27       129.64         50NEST6030       60" nest x 30"H.       507.00       177.45       172.38       154.64       147.03       141.96         50SL305430       30"D x 54"W x 30"H, slide.       498.00       174.30       169.32       151.89       144.42       139.44         50SL306030       30"D x 60"W x 30"H, slide.       531.00       185.85       180.54       161.96       153.99       148.68         50SWV5430       54" swerve x 30"H.       699.00       244.65       237.66       213.20       202.71       195.72         50TRAP6030       30"D x 60"W x 30"H, trapezoid.       532.00       186.20       180.88       162.26       154.28       148.96         503048ADJ       30"D x 48"W, 24"-32" adjustable height.       506.00       177.10       172.04       154.33       146.74       141.68         503072ADJ       30"D x 72"W, 24"-32" adjustable height.       550.00       192.50       187.00       167.75       159.50       154.00         5060RADJ       60" round, 24"-32" ad	24.24 2 23.16 2 34.86 2 32.47 2 11.25 2
50NEST5430       54" nest x 30"H.       463.00       162.05       157.42       141.22       134.27       129.64         50NEST6030       60" nest x 30"H.       507.00       177.45       172.38       154.64       147.03       141.96         50SL305430       30"D x 54"W x 30"H, slide.       498.00       174.30       169.32       151.89       144.42       139.44         50SL306030       30"D x 60"W x 30"H, slide.       531.00       185.85       180.54       161.96       153.99       148.68         50SWV5430       54" swerve x 30"H.       699.00       244.65       237.66       213.20       202.71       195.72         50TRAP6030       30"D x 60"W x 30"H, trapezoid.       532.00       186.20       180.88       162.26       154.28       148.96         503048ADJ       30"D x 48"W, 24"-32" adjustable height.       440.00       154.00       149.60       134.20       127.60       123.20         503072ADJ       30"D x 72"W, 24"-32" adjustable height.       500.00       177.10       172.04       154.33       146.74       141.68         5060RADJ       60" round, 24"-32" adjustable height.       550.00       192.50       187.00       167.75       159.50       154.00         5060RADJ       60" round, 2	23.16 2 34.86 2 32.47 2 41.25 2
50NEST6030       60" nest x 30"H.       507.00       177.45       172.38       154.64       147.03       141.96         50SL305430       30"D x 54"W x 30"H, slide.       498.00       174.30       169.32       151.89       144.42       139.44         50SL306030       30"D x 60"W x 30"H, slide.       531.00       185.85       180.54       161.96       153.99       148.68         50SWV5430       54" swerve x 30"H.       699.00       244.65       237.66       213.20       202.71       195.72         50TRAP6030       30"D x 60"W x 30"H, trapezoid.       532.00       186.20       180.88       162.26       154.28       148.96         503048ADJ       30"D x 48"W, 24"-32" adjustable height.       440.00       154.00       149.60       134.20       127.60       123.20         503072ADJ       30"D x 72"W, 24"-32" adjustable height.       500.00       177.10       172.04       154.33       146.74       141.68         5060RADJ       60" round, 24"-32" adjustable height.       550.00       192.50       187.00       167.75       159.50       154.00         5060RADJ       60" round, 24"-32" adjustable height.       729.00       255.15       247.86       222.35       211.41       204.12	34.86 2 32.47 2 11.25 2
50SL305430       30"D x 54"W x 30"H, slide.       498.00       174.30       169.32       151.89       144.42       139.44         50SL306030       30"D x 60"W x 30"H, slide.       531.00       185.85       180.54       161.96       153.99       148.68         50SWV5430       54" swerve x 30"H.       699.00       244.65       237.66       213.20       202.71       195.72         50TRAP6030       30"D x 60"W x 30"H, trapezoid.       532.00       186.20       180.88       162.26       154.28       148.96         503048ADJ       30"D x 48"W, 24"-32" adjustable height.       440.00       154.00       149.60       134.20       127.60       123.20         503060ADJ       30"D x 60"W, 24"-32" adjustable height.       506.00       177.10       172.04       154.33       146.74       141.68         503072ADJ       30"D x 72"W, 24"-32" adjustable height.       550.00       192.50       187.00       167.75       159.50       154.00         5060RADJ       60" round, 24"-32" adjustable height.       729.00       255.15       247.86       222.35       211.41       204.12	32.47 2 41.25 2
50SL306030       30"D x 60"W x 30"H, slide.       531.00       185.85       180.54       161.96       153.99       148.68         50SWV5430       54" swerve x 30"H.       699.00       244.65       237.66       213.20       202.71       195.72         50TRAP6030       30"D x 60"W x 30"H, trapezoid.       532.00       186.20       180.88       162.26       154.28       148.96         503048ADJ       30"D x 48"W, 24"-32" adjustable height.       440.00       154.00       149.60       134.20       127.60       123.20         503060ADJ       30"D x 60"W, 24"-32" adjustable height.       506.00       177.10       172.04       154.33       146.74       141.68         503072ADJ       30"D x 72"W, 24"-32" adjustable height.       550.00       192.50       187.00       167.75       159.50       154.00         5060RADJ       60" round, 24"-32" adjustable height.       729.00       255.15       247.86       222.35       211.41       204.12	11.25 2
50SWV5430         54" swerve x 30"H.         699.00         244.65         237.66         213.20         202.71         195.72           50TRAP6030         30"D x 60"W x 30"H, trapezoid.         532.00         186.20         180.88         162.26         154.28         148.96           503048ADJ         30"D x 48"W, 24"-32" adjustable height.         440.00         154.00         149.60         134.20         127.60         123.20           503060ADJ         30"D x 60"W, 24"-32" adjustable height.         506.00         177.10         172.04         154.33         146.74         141.68           503072ADJ         30"D x 72"W, 24"-32" adjustable height.         550.00         192.50         187.00         167.75         159.50         154.00           5060RADJ         60" round, 24"-32" adjustable height.         729.00         255.15         247.86         222.35         211.41         204.12	
50TRAP6030     30"D x 60"W x 30"H, trapezoid.     532.00     186.20     180.88     162.26     154.28     148.96       503048ADJ     30"D x 48"W, 24"-32" adjustable height.     440.00     154.00     149.60     134.20     127.60     123.20       503060ADJ     30"D x 60"W, 24"-32" adjustable height.     506.00     177.10     172.04     154.33     146.74     141.68       503072ADJ     30"D x 72"W, 24"-32" adjustable height.     550.00     192.50     187.00     167.75     159.50     154.00       5060RADJ     60" round, 24"-32" adjustable height.     729.00     255.15     247.86     222.35     211.41     204.12	5 93 2
503048ADJ       30"D x 48"W, 24"-32" adjustable height.       440.00       154.00       149.60       134.20       127.60       123.20         503060ADJ       30"D x 60"W, 24"-32" adjustable height.       506.00       177.10       172.04       154.33       146.74       141.68         503072ADJ       30"D x 72"W, 24"-32" adjustable height.       550.00       192.50       187.00       167.75       159.50       154.00         5060RADJ       60" round, 24"-32" adjustable height.       729.00       255.15       247.86       222.35       211.41       204.12	0.00
T 503060ADJ 30"D x 60"W, 24"-32" adjustable height. 506.00 177.10 172.04 154.33 146.74 141.68 503072ADJ 30"D x 72"W, 24"-32" adjustable height. 550.00 192.50 187.00 167.75 159.50 154.00 5060RADJ 60" round, 24"-32" adjustable height. 729.00 255.15 247.86 222.35 211.41 204.12	41.51 2
503072ADJ 30"D x 72"W, 24"-32" adjustable height. 550.00 192.50 187.00 167.75 159.50 154.00 5060RADJ 60" round, 24"-32" adjustable height. 729.00 255.15 247.86 222.35 211.41 204.12	17.04 2
5060RADJ 60" round, 24"-32" adjustable height. 729.00 255.15 247.86 222.35 211.41 204.12	34.60 2
	16.30 2
50KID72ADJ 48"D x 72"W kidney. 24"-32" height. 873.00 305.55 296.82 266.27 253.17 244.44	3.91 2
	32.22 2
50NEST54ADJ 54" nest, 24"-32" adjustable height. 493.00 172.55 167.62 150.37 142.97 138.04	31.14 2
50NEST60ADJ 60" nest, 24"-32" adjustable height. 537.00 187.95 182.58 163.79 155.73 150.36	12.84 2
50SL3054ADJ 30"D x 54"W slide, 24"-32" adjustable height. 528.00 184.80 179.52 161.04 153.12 147.84	10.45 2
50SL3060ADJ 30"D x 60"W slide, 24"-32" adjustable height. 561.00 196.35 190.74 171.11 162.69 157.08	19.23 2
50SWV54ADJ 54" swerve, 24"-32" adjustable height. 729.00 255.15 247.86 222.35 211.41 204.12	93.91 2
50TRAP60ADJ 30"D x 60"W trapezoid, 24"-32" height. 562.00 196.70 191.08 171.41 162.98 157.36	

# 5700 SERIES - Tables

Tubular steel legs. Models are available with 11/8" thick particleboard-core high-pressure laminate work surface with 11/8" T-mold edge banding. 24" to 32" adjustable height legs. Each leg shall be equipped with a 11/8" diameter, inside-holding nylon-base swivel glides. Wire management can be achieved by routing wires through the work surface grommet and down the inside of the leg. Wires can enter and exit through the leg opening at the top of the leg for access under the work surface, and/or wires can run down the leg and exit through leg opening at the bottom of the leg. Upper legs have a powder coat finish with chrome lower legs.

	572460ADJ	24"W x 60"L x 24"-32"H.	537.00	187.95	182.58	163.79	155.73	150.36	142.84	2
Ì	572472ADJ	24"W x 72"L x 24"-32"H.	579.00	202.65	196.86	176.60	167.91	162.12	154.01	2
	573060ADJ	30"W x 60"L x 24"-32"H.	548.00	191.80	186.32	167.14	158.92	153.44	145.77	2

#### 8700 SERIES - Computer Tables

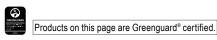
Tubular steel pedestal legs. Models are available with an 11/8" thick particleboard-core high-pressure laminate work surface with 11/8" profile T-mold edge banding. Adjustable top height range of 22" to 30". Four adjustable nylon-base swivel glides. The upper legs are available with a powder coat finish. The lower legs are chromed.

	872436	24"W x 36"L x 22"-30"H.	396.00	138.60	134.64	120.78	114.84	110.88	105.34	3
	872448	24"W x 48"L x 22"-30"H.	465.00	162.75	158.10	141.83	134.85	130.20	123.69	3
	872460	24"W x 60"L x 22"-30"H.	523.00	183.05	177.82	159.52	151.67	146.44	139.12	3
-	872472	24"W x 72"L x 22"-30"H.	654.00	228.90	222.36	199.47	189.66	183.12	173.96	3
	873048	30"W x 48"L x 22"-30"H.	534.00	186.90	181.56	162.87	154.86	149.52	142.04	3
-	873060	30"W x 60"L x 22"-30"H.	607.00	212.45	206.38	185.14	176.03	169.96	161.46	3

# Optional Accessories

	optional recossories									
	TKBMT27	Keyboard mouse tray. 15"D x 271/4"W.	336.00	117.60	114.24	102.48	97.44	94.08	89.38	1
	TKBMT29	Keyboard mouse tray. 15"D x 29"W.	336.00	117.60	114.24	102.48	97.44	94.08	89.38	1
	TWMP48	Wire management/modesty panel, for 48" rectangular tables.	284.00	99.40	96.56	86.62	82.36	79.52	75.54	1
,	TWMP60	Wire management/modesty panel, for 60" rectangular tables.	337.00	117.95	114.58	102.79	97.73	94.36	89.64	1
	TWMP72	Wire management/modesty panel, for 72" rectangular tables.	363.00	127.05	123.42	110.72	105.27	101.64	96.56	1





<b>CLASSROOM BAS</b>	ICS						SOLD IN F	ULL CARTONS	S ONLY
		List Price	(Tailgate Net Price)						No. of
		F.O.B.	\$0-	\$1,001-	\$4,001-	\$15,001-	\$40,001-	\$100,001-	Otns.
Model No.	Description	Warehouse	\$1,000	\$4,000	\$15,000	\$40,000	\$100,000	\$250,000	PerUnit

#### **WOOD-FRAME SCIENCE TABLES**

Wood-frame, apron and legs, 30" fixed-height. Models are available with a heavy-duty, chemical-resistant epoxy resin top or an acid- and chemical-resistant Chemsurf® high-pressure laminate top. Table are equipped with four adjustable nylon glides; each table also includes four removable nylon boots.

Chemsurf Top: 1%" thick and consists of a medium-density fiberboard core with an acid- and chemical-resistant Chemsurf high-pressure laminate surface. Edges have a urethane-based Sure Edge® finish.

Epoxy Resin Top: 1" thick and consists of heavy-duty, heat- and chemical-resistant epoxy resin. The molded epoxy resin top is monolithic and non-porous. Wood components are finished with multiple coats of natural chemically resistant catalyzed varnish.

#### **CHEMSURF® LAMINATE TOPS**

SCI245430CSAE-BLK577BLK01-OAK083	54"L x 24"W x 30"H. Colors: Chemsurf Black top/Char Black edge/Natural Oak frame	1462.00	511.70	497.08	445.91	423.98	409.36	388.89	1
EPOXY RESIN TOPS									
SCI245430EP-BLK01-MPL003	54"L x 24"W x 30"H. Colors: Black Epoxy top and edge/Maple frame	2358.00	825.30	801.72	719.19	683.82	660.24	627.23	1
SCI246030EP-BLK01-OAK083	60"L x 24"W x 30"H. Colors: Black Epoxy top and edge/Natural Oak frame	2924.00	1023.40	994.16	891.82	847.96	818.72	777.78	1
SCI306030EP-BLK01-OAK083	60"L x 30"W x 30"H. Colors: Black Epoxy top and edge/Natural Oak frame	2924.00	1023.40	994.16	891.82	847.96	818.72	777.78	1

#### STEEL-FRAME SCIENCE TABLES

Steel-frame, apron and heavy-gauge tubular steel legs. Models are available with a heavy-duty, chemical-resistant epoxy resin top or an acid- and chemical-resistant Chemsurf® high-pressure laminate top. Four adjustable nylon glides. Metal surfaces are available with a powder coat finish.

Chemsurf Top: 1½" thick and consists of a medium-density fiberboard core surfaced with an acid- and chemical-resistant Chemsurf high-pressure laminate surface. Edges have a urethane-based Sure Edge® finish. Epoxy Resin Top: 1" thick and consists of heavy-duty, heat- and chemical-resistant epoxy resin. The molded epoxy resin top is monolithic and non-porous. Configurations include the following:

Adjustable Legs: 24" to 34" adjustable top height. Metal surfaces are available with a powder coat finish. Lower legs are chromed.

60"W x 30"D x 30"H

Colors: Black Epoxy top and edge/Char Black frame

Adjustable Legs with Casters: 24" to 34" adjustable top height. Metal surfaces are available with a powder coat finish. Lower legs are chromed.

#### **CHEMSURF TOP. 30" FIXED HEIGHT**

S306030EP-BLK01-BLK01-BLK01

	CHENISUKE IOP, 30 FIXED HEIGH	TEMSORF TOP, 30 FIXED REIGHT								
	S245430CSAE-BLK577BLK01-BLK01-BLK01	54"W x 24"D x 30"H. Colors: Chemsurf Black top/Char Black edge/Char Black frame	1220.00	483.35	469.54	421.21	400.49	386.68	367.35	2
Ī	S246030CSAE-BLK577BLK01-BLK01	60"W x 24"D x 30"H. Colors: Black Chem Surf/Black frame	1223.00	428.05	415.82	373.02	354.67	342.44	325.32	2
	S367230CSAE-BLK577BLK01-BLK01-BLK01	72"W x 36"D x 30"H. Colors: Chemsurf Black top/Char Black edge/Char Black frame	1381.00	483.35	469.54	421.21	400.49	386.68	367.35	2
	CHEMSURF TOP, 24"-34" ADJUSTA	ABLE LEGS								
	S2454CSADJAE-BLK577BLK01-BLK01-BLK01	54"W x 24"D x 24-34"H. Colors: Chemsurf Black top/Char Black edge/Char Black frame	1252.00	438.20	425.68	381.86	363.08	350.56	333.03	2
	S2460CSADJAE-BLK577BLK01-BLK01-BLK01	60"W x 24"D x 24"-34"H. Colors: Chemsurf Black top/Char Black edge/Char Black frame	1255.00	439.25	426.70	382.78	363.95	351.40	333.83	2
	S3060CSADJAE-BLK577BLK01-BLK01-BLK01	60"W x 30"D x 24-34"H. Colors: Chemsurf Black top/Char Black edge/Char Black frame	1307.00	457.45	444.38	398.64	379.03	365.96	347.66	2
	S3672CSADJAE-BLK577BLK01-BLK01-BLK01	72"W x 36"D x 24-34"H. Colors: Chemsurf Black top/Char Black edge/Char Black frame	1412.00	494.20	480.08	430.66	409.48	395.36	375.59	2
	CHEMSURF TOP, 24"-34" ADJUSTA	ABLE LEGS, CASTERS								
	S2460CSADJCAE-BLK577BLK01-BLK01-BLK01	60"W x 24"D x 24-34"H, adjustable legs, casters. Colors: Chemsurf Black top/Char Black edge/Char Black frame	1307.00	457.45	444.38	398.64	379.03	365.96	347.66	2
	EPOXY RESIN TOP, 30" FIXED HEIO	<b>БНТ</b>								
-	S245430EP-BLK01-BLK01-BLK01	54"W x 24"D x 30"H. Colors: Black Epoxy top and edge/Char Black frame	1745.00	610.75	593.30	532.23	506.05	488.60	464.17	2
1	S246030EP-BLK01-BLK01-BLK01	60"W x 24"D x 30"H. Colors: Black Epoxy top and edge/Char Black frame	1748.00	611.80	594.32	533.14	506.92	489.44	464.97	2

1801.00

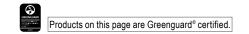
630.35

612.34

549.31

522.29

504.28



2

479.07

<b>CLASSROOM BAS</b>	ICS					SOLD IN F	ULL CARTONS	S ONLY	
		List Price	(Tailgate Net Price)						No. of
		F.O.B.	\$0-	\$1,001-	\$4,001-	\$15,001-	\$40,001-	\$100,001-	Ctns.
Model No.	Description	Warehouse	\$1,000	\$4,000	\$15,000	\$40,000	\$100,000	\$250,000	PerUnit

#### 6800 SERIES - Multi-Purpose Tables

Steel support apron and tubular steel legs. Models are available with an 11/4" thick particleboard-core high-pressure laminate work surface with 11/4" profile T-mold edge banding. Four adjustable nylon glides. Metal surfaces are available with a powder coat finish.

Configurations include the following:

Adjustable Legs: 24" to 34" adjustable top height. Metal surfaces are available with a powder coat finish. Lower legs are chromed.

Adjustable Legs with Casters: 24" to 34" adjustable top height. Metal surfaces are available with a powder coat finish. Lower legs are chromed.

682060	60"W x 20"D x 30"H.	487.00	170.45	165.58	148.54	141.23	136.36	129.54	2
682460	60"W x 24"D x 30"H.	543.00	190.05	184.62	165.62	157.47	152.04	144.44	2
683060	60"W x 30"D x 30"H.	544.00	190.40	184.96	165.92	157.76	152.32	144.70	2
682060ADJC	60"W x 20"D x 24"-34"H, adjustable legs, casters.	567.00	198.45	192.78	172.94	164.43	158.76	150.82	2
683060ADJC	60"W x 30"D x 24"-34"H, adjustable legs, casters.	624.00	218.40	212.16	190.32	180.96	174.72	165.98	2

#### **TEXT® SERIES TABLES**

Tubular steel frame. Models are available with an 1½" thick particleboard-core high-pressure laminate work surface with 11&" profile T-mold edge banding. 26" to 34" adjustable top height. Nylon glides. Optional felt-base glides are available. Metal surfaces are available with a powder coat finish. Lower legs are chromed.

• 15"D x 271/4"W keyboard mouse tray, specify TKBMT27

TE20608YADJ	20"W x 60"L x 26"-34"H.	630.00	220.50	214.20	192.15	182.70	176.40	167.58	5
TE24488YADJ	24"W x 48"L x 26"-34"H.	599.00	209.65	203.66	182.70	173.71	167.72	159.33	5
TE24608YADJ	24"W x 60"L x 26"-34"H.	651.00	227.85	221.34	198.56	188.79	182.28	173.17	5
TE30608DADJ	30"W x 60"L x 26"-34"H.	809.00	283.15	275.06	246.75	234.61	226.52	215.19	5
TE30728DADJ	30"W x 72"L x 26"-34"H.	861.00	301.35	292.74	262.61	249.69	241.08	229.03	5

Felt-Base Glides - Add "FG" to the model no. (e.g., TE20608YADJFG).

#### **Optional Accessories**

į	TKBMT27-BLK01	Keyboard mouse tray. 15"D x 271/4"W.	336.00	117.60	114.24	102.48	97.44	94.08	89.38	1
		Colors: Char Black								

#### **FLIP-TOP TECHNOLOGY TABLES**

Tubular steel frame. Models feature a convenient 6" deep lockable flip-top compartment for enhanced wire and cable management. Depending on its dimensions, the top has one, two or three scalloped wire management cut outs for ease of passing wires and cables into the flip-top compartment. A master-keyed lock secures the flip-top compartment. Models are available with an 1%" thick particleboard-core high-pressure laminate work surface with 1%" profile T-mold edge banding. Adjustable top height range of 24" to 34". Four adjustable nylon glides. The upper legs are available with a powder coat finish. The lower legs are chromed.

Optional Accessories:

• 15"D x 27¼"W keyboard mouse tray, specify TKBMT27

0.11									
FTT3072	30"W x 72"L x 24"D.	1097.00	383.95	372.98	334.59	318.13	307.16	291.80	4
FTT3060	30"W x 60"L x 24"D.	981.00	343.35	333.54	299.21	284.49	274.68	260.95	3
FTT2472	24"W x 72"L x 18"D.	999.00	349.65	339.66	304.70	289.71	279.72	265.73	4
FTT2460	24"W x 60"L x 18"D.	893.00	312.55	303.62	272.37	258.97	250.04	237.54	3

#### Optional Accessories

	-									
ŀ	TKBMT27-BLK01	Keyboard mouse tray. 15"D x 27"/₄"W. Colors: Char Black	336.00	117.60	114.24	102.48	97.44	94.08	89.38	1

#### **MT SERIES MOBILE TABLES**

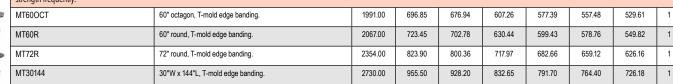
Tubular steel frame, 29" table height. Tops are available with a ¼" thick particleboard-core high-pressure laminate work surface with ¾" profile T-mold edge banding. Optional configurations include surfaces with a urethane-based Sure Edge® finish. Nylon-base self-leveling glides. In the folded position, tables rest on four 3" swivel casters. The tables open and close in one operation. A safety device is built into the folding mechanism to help prevent pinching when tables are opened. A secondary safety release mechanism is incorporated to complete the opening of tables. The center hinge operates vertically in order to self clean and minimize trapping of food. Metal surfaces are available chromed.

Service Life Recommendation: In order to extend the torque life of MT Series tables with torsion bars, Virco recommends that customers store their tables in an upright position when not in use. When cleaning Virco mobile tables, Virco recommends that their high-pressure laminate surfaces be wiped down as needed with a damp cloth or sponge and mild detergent or soap; this recommendation also applies to plastic stool seats, and to metal surfaces with a chrome or powder coat finish.

IMPORTANT: Never use a power washer to clean Virco mobile tables. Tables are intended for indoor use.

30"W x 144"L, Sure Edge edge finish.

Warranty Note: MT Series tables are covered by Virco's 10-year warranty; however, torsion bars used on these tables are covered by a 5-year warranty. Virco recommends that torsion bars be inspected for torque strength frequently.



3003.00

1051.05

1021.02

915 92

870.87

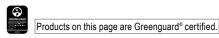
840.84

798.80





MT30144AE



CLASSROOM BASICS SOLD IN FULL CARTONS ONLY											
		List Price	(Tailgate Net Price)					No. of			
		F.O.B.	\$0-	\$1,001-	\$4,001-	\$15,001-	\$40,001-	\$100,001-	Otns.		
Model No.	Description	Warehouse	\$1,000	\$4,000	\$15,000	\$40,000	\$100,000	\$250,000	PerUnit		

#### MTB SERIES MOBILE BENCH TABLES

Tubular steel frame, heavy-duty mobile folding bench tables have an automatic locking feature, as well as a safety clearance between table sections to help protect hands during opening. The tables also have a torsion bar for Tubular steel frame, heavy-duty mobile folding bench tables have an automatic locking feature, as well as a safety clearance between table sections to help protect hands during opening. The tables also have a torsion bar for ease of operation, and are free-standing when closed. Tops and benches are available with a ¾" thick particleboard-core high-pressure laminate work surface with ¾" profile T-mold edge banding. Optional configurations include surfaces with a urethane-based Sure Edge® finish. In the folded position, tables rest on four 31/8" swivel casters. Middle legs have a 1" rubber crutch tip. The table automatically locks in the open and closed positions. The center hinge operates vertically in order to self dean and minimize trapping of food. The top support apron is available with a powder coat finish. The undercarriage is available fully chromed. Optional Edge Finish: Virco's custom Sure Edge Finish is offered as an option for table tops and benches. The Sure Edge Finish consists of a urethane-based protectant that is bonded chemically to the substrate of the top or benches. Service Life Recommendation: In order to extend the torque life of MTB Series tables with torsion bars, Virco recommends that customers store their tables in an upright position when not in use. When cleaning Virco mobile tables, Virco recommends that their high-pressure laminate surfaces be wiped down as needed with a damp doth or sponge and mild detergent or soap; this recommendation also applies to plastic stool seats, and to metal surfaces with a chrome or powder coat finish. IMPORTANT: Never use a power washer to clean Virco mobile tables. Tables are intended for indoor use. Warranty Note: MTB Series tables are covered by Virco's 10-year warranty;

however, torsion bars used on these tables are covered by a 5-year warranty. Virco recommends that torsion bars be inspected for torque strength frequently.

RECTANGULAR BENCH TABLES - BE	NCH/TABLE HEIGHT: 15"/27" - GRADES 1 - 4								
MTB152710	Seats 12, laminate top with T-mold edge banding. Grades 1 - 4.	4187.00	1465.45	1423.58	1277.04	1214.23	1172.36	1113.74	1
MTB152712	Seats 12-16, laminate top with T-mold edge banding. Grades 1 - 4.	4392.00	1537.20	1493.28	1339.56	1273.68	1229.76	1168.27	1
RECTANGULAR BENCH TABLES - BE	NCH/TABLE HEIGHT: 17"/29" - GRADES 5 - ADULT								
MTB17298	Seats 8, laminate top with T-mold edge banding. Grades 5 - Adult.	4104.00	1436.40	1395.36	1251.72	1190.16	1149.12	1091.66	1
MTB172910	Seats 12, laminate top with T-mold edge banding. Grades 5 - Adult.	4187.00	1465.45	1423.58	1277.04	1214.23	1172.36	1113.74	1
MTB172912	Seats 12-16, laminate top with T-mold edge banding. Grades 5 - Adult.	4392.00	1537.20	1493.28	1339.56	1273.68	1229.76	1168.27	1
MTB172912AEB	Seats 12-16, laminate top with Sure Edge edge finish on table top and benches. Grades 5 - Adult.	4847.00	1696.45	1647.98	1478.34	1405.63	1357.16	1289.30	1
OVAL BENCH TABLES - BENCH/TAB	LE HEIGHT: 17"/29" - GRADES 5 - ADULT								
MTBO17295	Seats 8-12, laminate top with T-mold edge banding. Grades 5 - Adult.	4620.00	1617.00	1570.80	1409.10	1339.80	1293.60	1228.92	1

#### MTS SERIES MOBILE STOOL TABLES

Tubular steel frame, heavy-duty mobile folding stool tables have an automatic locking feature, as well as a safety dearance between table sections to help protect hands during opening. The tables also have a torsion bar for ease of operation, and are free-standing when closed. Tops are available with a %" thick particleboard-core high-pressure laminate work surface with %" profile T-mold edge banding. Optional configurations include surfaces with a urethane-based Sure Edge® finish. Each seat has its own direct-to-floor load-bearing column and provides its own support without the need of cross members running between seats. Each seat has its own place to enter and exit. Round stool tops are 13" in diameter, injection-molded from a high-impact ABS material. In the folded position, tables rest on four 3½" swivel casters. Middle legs have a 1" rubber crutch tip. The table automatically locks in the open and closed positions. The center hinge operates vertically in order to self clean and minimize trapping of food. The top support apron is available with a powder coat finish. The undercarriage is available fully chromed. Optional Edge Finish: Virco's custom Sure Edge Finish is offered as an option for table tops. The Sure Edge Finish consists of a urethane-based protectant that is bonded chemically to the substrate of the top. Models with a Sure Edge top finish include the letters AE.

#### RECTANGULAR STOOL TABLES - STOOL/TABLE HEIGHT: 15"/27" - GRADES 1 - 4

7	MTS15271216	16 stools, laminate top with T-mold edge banding. Grades 1 - 4.	4436.00	1552.60	1508.24	1352.98	1286.44	1242.08	1179.98	5
	RECTANGULAR STOOL TABLES - STO	OOL/TABLE HEIGHT: 17"/29" - GRADES 5 - ADULT								
F	MTS17291012	12 stools, laminate top with T-mold edge banding. Grades 5 - Adult.	4187.00	1465.45	1423.58	1277.04	1214.23	1172.36	1113.74	4
	MTS17291012AE	12 stools, laminate top with Sure Edge edge finish. Grades 5 - Adult.	4450.00	1557.50	1513.00	1357.25	1290.50	1246.00	1183.70	4
	MTS17291212	12 stools, laminate top with T-mold edge banding. Grades 5 - Adult.	4392.00	1537.20	1493.28	1339.56	1273.68	1229.76	1168.27	4
	MTS17291212AE	12 stools, laminate top with Sure Edge edge finish. Grades 5 - Adult.	4665.00	1632.75	1586.10	1422.83	1352.85	1306.20	1240.89	4
	OVAL STOOL TABLES - STOOL/TABL	E HEIGHT: 17"/29" - GRADES 5 - ADULT								
	MTSO172958	8 stools, laminate top with T-mold edge banding. Grades 5 - Adult.	4162.00	1456.70	1415.08	1269.41	1206.98	1165.36	1107.09	4

# MTC SERIES CONVERTIBLE BENCH TABLES

Tubular steel frame. This mobile bench and table unit changes quickly and easily from a table and bench configuration to a bench with a full backrest. When used as a table and bench, the unit features a bench height of 15" and a top height of 27", or a bench height of 17" and a top height of 29". Benches and tops are available with a ¾" thick particleboard-core high-pressure laminate work surface with ¾" profile T-mold edge banding. Optional configurations include surfaces with a urethane-based Sure Edge® finish. The bench measures 96"L x 12"W; and the top measures 96"L x 15"W.

Table and bench height adjustment are made by a telescoping foot tube assembly secured to the table frame. Two adjustment positions are provided: one achieves a 15" bench height and a 27" top height; the other achieves a 17" bench height and a 29" top height. The base frame is mounted on four 4" swivel casters, two with locks. The apron, frame and links are powder coated. The foot tube assembly are chrome-plated. Optional Edge Finish: Virco's custom Sure Edge Finish is offered as an option for table tops and benches. The Sure Edge Finish consists of a urethane-based protectant that is bonded chemically to the substrate of the top or benches. Models with a Sure Edge Finish for tops and benches include the letters AEB.

Optional Ganging Device: An optional ganging device consists of a lock plate, locking pin spring-loaded assembly and a docking plate. Models with ganging device include the letter G.

MTC8	Laminate top with T-mold edge banding.	2237.00	782.95	760.58	682.29	648.73	626.36	595.04	1
MTC8AEBG	Laminate top with Sure Edge edge finish on table top and bench, gang device.	2468.00	863.80	839.12	752.74	715.72	691.04	656.49	1
MTC8G	Laminate top with T-mold edge banding, gang device.	2258.00	790.30	767.72	688.69	654.82	632.24	600.63	1



CLASSROOM BASICS SOLD IN FULL CARTONS ONLY											
		List Price	(Tailgate Net Price)					No. of			
		F.O.B.	\$0-	\$1,001-	\$4,001-	\$15,001-	\$40,001-	\$100,001-	Ctns.		
Model No.	Description	Warehouse	\$1,000	\$4,000	\$15,000	\$40,000	\$100,000	\$250,000	PerUnit		

#### **6000 SERIES FOLDING TABLES**

Tubular steel legs. Models are available with a ¾" thick particleboard-core top with a fused-on melamine surface and ¾" profile T-mold edge banding. The folding mechanism includes a gravity-fed safety lock. Because the safety lock is permanently attached, a formed tab on the lock arm permits the hinge to fold in only one direction. Each table has two spring clips. Patented steel aprons consists of four machine formed steel segments with no exposed sharp edges. The outer edge is rolled to form a strong and smooth flange. Apron ends are inserted into patented comer supports formed of injection-molded polyethylene which completely enclose the ends of the steel aprons. A high-impact stacking bumper attaches to the outer edge of the corner support to facilitate stacking. Metal surfaces are available with a powder coat finish.

601860	18"W x 60"L x 29"H.	322.00	112.70	109.48	98.21	93.38	90.16	85.65	1
601872	18"W x 72"L x 29"H.	335.00	117.25	113.90	102.18	97.15	93.80	89.11	1
601896	18"W x 96"L x 29"H.	368.00	128.80	125.12	112.24	106.72	103.04	97.89	1
602460	24"W x 60"L x 29"H.	335.00	117.25	113.90	102.18	97.15	93.80	89.11	1
602472	24"W x 60"L x 29"H.	350.00	122.50	119.00	106.75	101.50	98.00	93.10	1
602496	24"W x 96"L x 29"H.	380.00	133.00	129.20	115.90	110.20	106.40	101.08	1
603060	30"W x 60"L x 29"H.	362.00	126.70	123.08	110.41	104.98	101.36	96.29	1
603072	30"W x 72"L x 29"H.	377.00	131.95	128.18	114.99	109.33	105.56	100.28	1
603096	30"W x 96"L x 29"H.	410.00	143.50	139.40	125.05	118.90	114.80	109.06	1
6060R	60" round x 29"H.	646.00	226.10	219.64	197.03	187.34	180.88	171.84	1

# **CORE-A-GATOR® SERIES FOLDING TABLES**

Tubular steel legs. Lightweight folding table with a patented design featuring an ABS plastic top with an innovative three-piece construction. Extruded aluminum U-channels along each edge for added strength. Corners reinforced with four high-impact molded ABS corner protectors. Tables have edge molding around the complete perimeter of the top to serve as an edge protector. Tables have apron bumpers at each corner to protect the top surface during storage. Dual link folding mechanism consists of four steel links that form the folding mechanism. Two links are riveted to the leg assembly and the other two to a mounting bracket on the underside of the table. The two pairs of links provide lateral support when the table is in use and also allow the legs to fold into a closed position. The folding mechanism has an automatic positive locking rod that engages the two pairs of links. The locking mechanism automatically engages when the table is upright. The legs have fitted plastic glides. Metal surfaces are available with a powder coat finish.

	3 3 1 3	, , , , , , , , , , , , , , , , , , , ,								
-	611872-GRY55GLD93-GLD93	18"W x 72"L x 29"H. Colors: Greystone/El Dorado Bronze/El Dorado Bronze	980.00	343.00	333.20	298.90	284.20	274.40	260.68	1
	611872-WHT15GLD93-GLD93	18"W x 72"L x 29"H. Colors: Oyster/El Dorado Bronze/El Dorado Bronze								
-	613060-GRY55GLD93-GLD93	30"W x 60"L x 29"H. Colors: Greystone/El Dorado Bronze/El Dorado Bronze	1045.00	365.75	355.30	318.73	303.05	292.60	277.97	1
	613060-WHT15GLD93-GLD93	30"W x 60"L x 29"H. Colors: Oyster/El Dorado Bronze/El Dorado Bronze								
	613072-GRY55GLD93-GLD93	30"W x 72"L x 29"H. Colors: Greystone/El Dorado Bronze/El Dorado Bronze	1074.00	375.90	365.16	327.57	311.46	300.72	285.68	1
	613072-WHT15GLD93-GLD93	30"W x 72"L x 29"H. Colors: Oyster/El Dorado Bronze/El Dorado Bronze								
	613096-GRY55GLD93-GLD93	30"W x 96"L x 29"H. Colors: Greystone/El Dorado Bronze/El Dorado Bronze	1145.00	400.75	389.30	349.23	332.05	320.60	304.57	1
	613096-WHT15GLD93-GLD93	30"W x 96"L x 29"H. Colors: Oyster/El Dorado Bronze/El Dorado Bronze								
	613672-GRY55GLD93-GLD93	36"W x 72"L x 29"H. Colors: Greystone/El Dorado Bronze/El Dorado Bronze	1145.00	400.75	389.30	349.23	332.05	320.60	304.57	1
	613672-WHT15GLD93-GLD93	36"W x 72"L x 29"H. Colors: Oyster/El Dorado Bronze/El Dorado Bronze								
	613696-GRY55GLD93-GLD93	36"W x 96"L x 29"H. Colors: Greystone/El Dorado Bronze/El Dorado Bronze	1246.00	436.10	423.64	380.03	361.34	348.88	331.44	1
	613696-WHT15GLD93-GLD93	36"W x 96"L x 29"H. Colors: Oyster/El Dorado Bronze/El Dorado Bronze								
	6160R-GRY55GLD93-GLD93	60" round x 29"H. Colors: Greystone/El Dorado Bronze/El Dorado Bronze	1418.00	496.30	482.12	432.49	411.22	397.04	377.19	1
	6160R-WHT15GLD93-GLD93	60" round x 29"H. Colors: Oyster/El Dorado Bronze/El Dorado Bronze								
,	6172R-GRY55GLD93-GLD93	72" round x 29"H. Colors: Greystone/El Dorado Bronze/El Dorado Bronze	1668.00	583.80	567.12	508.74	483.72	467.04	443.69	1
	6172R-WHT15GLD93-GLD93	72" round x 29"H. Colors: Oyster/El Dorado Bronze/El Dorado Bronze								



CLASSROOM BASICS SOLD IN FULL CARTONS ONLY										
		List Price	(Tailgate Net Price)						Units	
		F.O.B.	\$0-	\$1,001-	\$4,001-	\$15,001-	\$40,001-	\$100,001-	Per	
Model No.	Description	Warehouse	\$1,000	\$4,000	\$15,000	\$40,000	\$100,000	\$250,000	Ctn.	

#### 8800 SERIES - Comfort Stacker™ Chairs

Tubular steel frame, contoured seat and backrest. Seat consists of a contoured core of ½2" thick particleboard covered with a 1" thick polyurethane foam pad for an overall seat thickness of 1½". Backrest consists of a contoured core of ½2" thick particleboard covered with a ¾" thick polyurethane foam pad. Each chair has six high-impact plastic stack bumpers. Polyethylene rocker glides.

Metal surfaces are available with a powder coat finish. Dimensions: Seat height: 17".

8802	Comfort Stacker™	277.00	96.95	94.18	84.49	80.33	77.56	73.68	4

#### **8900 SERIES CHAIRS**

Tubular steel frame. Upholstered seat and back. Each chair has six high-impact clear PVC plastic stack bumpers.

Models are available with optional stack bars which consist of steel tubing and are welded between the front and rear legs on both sides. For stack bars, specify "SB"

An optional ganging device is formed of steel rods, in a hook and clasp configuration which is welded to the frame. Ganging devices will not impede stacking. For ganging devices, specify "G". Upholstery is available in a selection of fabric or vinyl. Chairs are available chromed or with a powder coat finish.

in a selection of labric of vinys. Chans are ava	nable chromed of with a powder coat limsh.			r				,	
8915	Rounded back, crown seat, 2" seat thickness, rocker glides.	175.00	61.25	59.50	53.38	50.75	49.00	46.55	4
8917	Rounded back, dome seat, 2" seat thickness.	169.00	59.15	57.46	51.55	49.01	47.32	44.95	4
8925	Trapezoidal back, crown seat, 2" overall seat thickness.	176.00	61.60	59.84	53.68	51.04	49.28	46.82	4
8926	Trapezoidal back, dome seat, 2" seat thickness.	170.00	59.50	57.80	51.85	49.30	47.60	45.22	4

#### **ULTRASTACK™ CHAIR**

Solid steel-rod frame and a plastic seat and back made of injection-molded polyethylene. Four polyethylene stack bumpers. Four rectangular glides made of high-impact polycarbonate. Metal surfaces are chromed.

4100 18" seat height. 258.00 90.30 87.72 78.69 74.82 72.24 68.63 4

# SAGE™ CONTRACT SERIES CHAIRS Tubular steel frame, one-piece molded polypropylene shell, casters. Metal surfaces are available chromed. SG1C 17\*/\*seat height, casters. 336.00 117.60 114.24 102.48 97.44 94.08 89.38 2

#### 53 SERIES

Available models include a 30" x 48" single-pedestal teacher desk and two 30" x 66" single-pedestal teacher desks that feature a pedestal with a box drawer and a file drawer. The 53 Series also includes a 30" x 60" double-pedestal teacher desk with two box/file drawer pedestals. An optional center drawer is available. Available with a particleboard-core high-pressure laminate work surface with front and back sides post formed to a full radius. Ends have 3 mil. PVC edge banding. Tops are equipped with a  $2^{3}$ /" diameter grommet. Four adjustable nylon glides.

A core-removable lock secures drawers with one lock assembly ("gang locking"); one lock per pedestal.

A Keyed-Alike option is available for the pedestal; this option enables customers to purchase lock cores for multiple 53 Series desks and returns, and for other selected Virco models with locks, that open by means of a single key.

	single key.									
9	533048RP	$48\mbox{"W x }30\mbox{"D x }29\mbox{"H, single pedestal, right-handed box/file with lock, no center drawer.}$	2273.00	795.55	772.82	693.27	659.17	636.44	604.62	1
10 mm	533060	60"W x 30"D x 29"H, double pedestal, file/box with lock, no center drawer.	3062.00	1071.70	1041.08	933.91	887.98	857.36	814.49	1
	53MP1520BBF	$15^{\circ}/\mbox{le}^*W$ x $20^{\rm p}/\mbox{le}^*D$ x $26^{\rm r}/\mbox{le}^*H$ , 2 box drawers & 1 file drawer.	1364.00	477.40	463.76	416.02	395.56	381.92	362.82	1
	Optional Accessories									
	53DRWR60	Center drawer, $18^1/z^mW \times 22^3/s^mD$ , 3 front compartments, large rear compartment, no lock.	351.00	122.85	119.34	107.06	101.79	98.28	93.37	1

<b>CLASSROOM BAS</b>	ICS			CLASSROOM BASICS SOLD IN FULL CARTONS ONLY											
		List Price	(Tailgate Net Price)					Units							
		F.O.B.	\$0-	\$1,001-	\$4,001-	\$15,001-	\$40,001-	\$100,001-	Per						
Model No.	Description	Warehouse	\$1,000	\$4,000	\$15,000	\$40,000	\$100,000	\$250,000	Ctn.						

#### **METAL BOOKCASES**

All steel construction. Models are available in five height sizes. Shelves for all bookcases are constructed of steel and are adjustable in ½" increments. Shelves are 11" x 35" 1/6" x ¾". Four steel shelf clips are included for use with each adjustable shelf. Metal surfaces are available with a powder coat finish.







BCM3652	36¹/₅"W x 12¹/₄"D x 52¹/₄"H with four shelves (3 adj.).	788.00	275.80	267.92	240.34	228.52	220.64	209.61	1
BCM3672	36 <sup>1</sup> / <sub>8</sub> "W x 12 <sup>1</sup> / <sub>4</sub> "D x 72 <sup>1</sup> / <sub>4</sub> "H with five shelves (4 adj.).	1145.00	400.75	389.30	349.23	332.05	320.60	304.57	1
BCM3684	36 <sup>1</sup> / <sub>8</sub> "W x 12 <sup>1</sup> / <sub>4</sub> "D x 84 <sup>1</sup> / <sub>4</sub> "H with six shelves (5 adj.).	1372.00	480.20	466.48	418.46	397.88	384.16	364.95	1

72" and 84" high bookcases must be anchored to a wall. See page 176 for more information.

#### STEEL-FRAME BOOKCASES

Steel-frame bookcases feature steel shelves that are adjustable in ½" increments. Two 36" wide and two 48" wide models are available. Top and sides are available with a ¾" thick particleboard core with thermofused melamine. Tops edges have ¾" profile T-mold edge banding and the front side edges have a self-edge. Metal surfaces are available with a powder coat finish.



2BC3636	363/s"W x 143/s"D x 361/s"H with 2 shelves (1 adj.).	1303.00	456.05	443.02	397.42	377.87	364.84	346.60	1
		,,,,,		171.00		/22 =2	****		
2BC3648	363/8"W x 143/8"D x 481/8"H with 3 shelves (2 adj.).	1388.00	485.80	471.92	423.34	402.52	388.64	369.21	1
2BC4836	48³/ɛ"W x 14³/ɛ"D x 36¹/ɛ"H with 2 shelves (1 adj.).	1379.00	482.65	468.86	420.60	399.91	386.12	366.81	1
2BC4848	48³/e"W x 14³/e"D x 48¹/e"H with 3 shelves (2 adj.).	1469.00	514.15	499.46	448.05	426.01	411.32	390.75	1

# **53 SERIES - Lateral Files**

Lateral files come in 2-drawer and 4-drawer models that are available in 42" width. All models are equipped with: deluxe steel ball bearing slides; an integral lock that controls all drawers; an interlock system that enhances safety by allowing only one drawer to be opened at a time. A counterweight is included with each lateral file model to help prevent tipping when drawers are fully extended. Lateral files are equipped with full-extension heavy-duty steel ball-bearing slides on all drawers and integrated drawer pulls. Metal surfaces are available with a powder coat finish.



53LF422D	42"W x 18"D x 28"H, 2-drawer.	1875.00	656.25	637.50	571.88	543.75	525.00	498.75	1	
53LF424D	42"W x 18"D x 52"H, 4-drawer.	3037.00	1062.95	1032.58	926.29	880.73	850.36	807.84	1	

#### 53 SERIES - Vertical Files

All models are equipped with an integral lock that controls all drawers, an anti-tip feature to allow only one drawer at a time to extend. Vertical files are equipped with full-extension steel ball-bearing slides on all drawers and integrated drawer pulls. A core-removable lock secures all drawers with one lock assembly ("gang locking"). A keyed-alike option is available. By choosing the keyed-alike option, customers can purchase lock cores for multiple vertical file units, and for other selected virco models with locks, that open by means of a single key. Metal surfaces are available with a powder coat finish. A counterweight is included with each vertical file model to help prevent tipping when drawers are fully extended.



53VF154D	4 letter-sized drawers with lock, 15"W x 26 <sup>1</sup> / <sub>2</sub> "D x 52"H.	1887.00	660.45	641.58	575.54	547.23	528.36	501.94	1

<b>CLASSROOM BAS</b>	CLASSROOM BASICS SOLD IN FULL CARTONS ONLY											
		List Price	(Tailgate Net Price)						No. of			
		F.O.B.	\$0-	\$1,001-	\$4,001-	\$15,001-	\$40,001-	\$100,001-	Otns.			
Model No.	Description	Warehouse	\$1,000	\$4,000	\$15,000	\$40,000	\$100,000	\$250,000	PerUnit			

#### **54 SERIES VERTICAL FILES**

All models are equipped with an anti-tip feature to allow only one drawer at a time to extend, and integrated drawer pulls. Vertical files are equipped with full-extension steel ball-bearing slides on all drawers, which also have a pull and label holder. Metal surfaces are available with a powder coat finish. A counterweight is included with each vertical file model to help prevent tipping when drawers are fully extended.

	also have a pair and laber holder. Wetar same	ices are available with a powder coat infish. A coanterweight is in	ciaaca witii ca	cii veracai iiic	model to neip	provent appin	g mich didne	is are raily call	mucu.	
01 01	54VF152D	$15^{\circ\prime\prime} \text{W} \times 26^{\circ}\text{/}z^{\circ\prime} \text{D} \times 28^{\circ}\text{/s}^{\circ\prime\prime} \text{H}, 2$ letter-sized drawers with lock.	972.00	340.20	330.48	296.46	281.88	272.16	258.55	1
	54VF154D	$15^{\circ}\text{W} \times 26^{\circ}\text{/}_2^{\circ}\text{D} \times 52^{\circ}\text{/}_8^{\circ}\text{H}, 4$ letter-sized drawers with lock.	1492.00	522.20	507.28	455.06	432.68	417.76	396.87	1
0.01	54VF184D	18"W x 26'/;"D x 52"H, 4 legal-sized drawers with lock.	2209.00	773.15	751.06	673.75	640.61	618.52	587.59	1

#### **MOBILE STORAGE CABINETS**

Cabinets have a steel frame. Outer and inner panels are available with a %" thick particleboard core with thermofused melamine with %" profile T-mold edge banding. A magnetic catch secures each door in a closed position. Each door has a steel disc tumbler lock that pivots up into a slit in the steel frame for secure locking strength. Steel shelves adjust in ½" increments with steel clips that lock into steel adjusting strips. Pull handles are ¾" chromed tubular steel and are recessed in down position and pivot upward and lock in operating position. Cabinets are equipped with (2) 5" swivel casters with a tread lock brake and (2) 5" swivel casters without a brake. Casters have a 2" tread width. Metal surfaces are available with a powder coat finish.

2325	48"W x 28"D x 36"H, five 44"W x 241/2"D x 31/2"H paper drawers.	4233.00	1481.55	1439.22	1291.07	1227.57	1185.24	1125.98	1
2501	48"W x 28"D x 66"H, four adjustable steel shelves, two hinged doors.	4479.00	1567.65	1522.86	1366.10	1298.91	1254.12	1191.41	3
2513	48"W x 28"D x 66"H, two adjustable steel shelves, two 13°/4"W x 19°/4"D x 11°/2"H file drawers, two one 12" coat rod, 44"W x 24°/2"D x 3°/2"H, paper drawers, one 8"W x 11"H vanity mirror, two hinged doors.	6180.00	2163.00	2101.20	1884.90	1792.20	1730.40	1643.88	1
2601	48"W x 28"D x 72"H, five adjustable steel shelves, two hinged doors.	4734.00	1656.90	1609.56	1443.87	1372.86	1325.52	1259.24	4

# **53 SERIES METAL STORAGE CABINETS**

All steel storage cabinets. Premium construction features include full-length door hinges, a three-point locking system and all-steel 17" x 351%," x ¾" shelves. Shelves are adjustable in ½" increments. Four steel shelf clips are included for use with each adjustable shelf. A core-removable lock controls both doors with one lock assembly ("gang locking"). A Keyed-Alike option is available. By choosing the Keyed-Alike option, customers can purchase lock cores for multiple 53 Series steel storage cabinets, and for other selected Virco models with locks, that open by means of a single key. Metal surfaces are available with a powder coat finish.

53CAB361872	36¹/₄"W x 18¹/₄"D x 72¹/₄"H, with six shelves (5 adj.).	2174.00	760.90	739.16	663.07	630.46	608.72	578.28	1
									1 1

#### **53 SERIES WARDROBE TOWERS**

All steel storage cabinets. Premium construction features include a garment storage area featuring a coat rod and a locking door. Models are available with a cupboard storage area with an adjustable shelf and a locking door, and two locking file drawers. All-steel 13% "x 22½" x ¾" shelves. Shelves are adjustable in ½" increments.

3,									
53TW4	24 <sup>1</sup> / <sub>4</sub> "W x 24 <sup>1</sup> / <sub>8</sub> "D x 64 <sup>1</sup> / <sub>8</sub> "H, left-side locking garment storage area with coat rod, 2 right-side locking box drawers, file drawer	3401.00	1190.35	1156.34	1037.31	986.29	952.28	904.67	1
	& cupboard.								

<b>CLASSROOM BAS</b>	CLASSROOM BASICS SOLD IN FULL CARTONS								
		List Price	(Tailgate Net Price)					Units	
		F.O.B.	\$0-	\$1,001-	\$4,001-	\$15,001-	\$40,001-	\$100,001-	Per
Model No.	Description	Warehouse	\$1,000	\$4,000	\$15,000	\$40,000	\$100,000	\$250,000	Ctn.

#### **4300 SERIES**

Task chairs feature an upholstered seat and back. Model 4300 is available with a gas cylinder for easy seat height adjustment. Model 4301 features a gas cylinder for easy seat height adjustment, and a mechanism that allows independent adjustments of the seat and back. The seats have a contoured plywood core covered with a contoured 100% polyurethane foam cushion. The mechanism attaches to the seat core and allows for independent adjustment of seat height and back location (front to back) by means of a tension knob. Gas cylinder is a gas spring type with a steel cylinder housing. Five-prong base made of glass-reinforced nylon and are tapered to accept the gas cylinder. Five 2" diameter, dual wheel, hooded swivel casters made of high-impact plastic with steel stems and lock-fit expansion rings.





4	4300-BLK258-BLK01	Seat height adjusts from 17" to 22". Back height is 17". Seat depth is 18'/s". Overall width shall be 19 <sup>3</sup> /s". Maximum overall height is 39".  Colors: Black Confetti/Char Black base	607.00	212.45	206.38	185.14	176.03	169.96	161.46	1
	4301-BLK258-BLK01	Seat height adjusts from 17 <sup>3</sup> / <sub>4</sub> " to 22 <sup>3</sup> / <sub>4</sub> ". Back height is 16 <sup>3</sup> / <sub>2</sub> ". Seat depth shall be 18 <sup>3</sup> / <sub>4</sub> ". Overall width is 19 <sup>3</sup> / <sub>4</sub> ". Maximum overall height is 38".  Colors: Black Confetti/Char Black base	647.00	226.45	219.98	197.34	187.63	181.16	172.10	1









	4400 SERIES									
	4440A-BLK01-BLK01	Black mesh back, molded foam Black fabric seat, Black contoured arms, 4 leg Black steel tube frame, Black nylon floor glides. Seat: 18"D x 18"/."W x 19"H.  Colors: Black seat/Black frame	668.00	233.80	227.12	203.74	193.72	187.04	177.69	2
2	4448A-BLK01	Mid-back, Black Eco leather (PU) upholstery, polished aluminum arms with scuff-resistant arm pads, 5 position tilt lock, tilt tension control, pneumatic seat height adjustment, polished aluminum 27" base, dual wheel casters. Seat 191/s* 7 x 201/z*W x 177/s**201/z*H. Colors: Black Eco leather/Aluminum base	1557.00	544.95	529.38	474.89	451.53	435.96	414.16	1
•	4449A-BLK01	High-back, Black Eco leather (PU) upholstery, polished aluminum arms with scuff-resistant arm pads, 5 position tilt lock, tilt tension control, pneumatic seat height adjustment, polished aluminum 27" base, dual wheel casters. Seat: 19 1/s*7 x 201/z*W x 177/s**201/z*H. Colors: Black Eco leather/Aluminum base	1819.00	636.65	618.46	554.80	527.51	509.32	483.85	1



MESH-BACK OFFICE CHAIRS													
4435A-BLK182-BLK01	Management chair, mesh-back, pneumatic seat-height adjustment, 2-to-1 synchro-tilt, adjustable height arms. Black. Colors: Black seat/Char Black base	1008.00	399.84	399.84	371.28	371.28	342.72	342.72	1				

# **MADE-TO-ORDER TABLE OF CONTENTS**

CLASSROOM FURNITURE	PAGES 36-77
TABLES	PAGES 78-111
CAFE TABLES AND SEATING	PAGES 112-117
LIBRARY FURNITURE & EQUIPMENT	PAGES 118-121
ART FURNITURE & EQUIPMENT	PAGE 122
EARLY CHILDHOOD FURNITURE & EQUIPMENT	PAGES 123-126
MULTI-PURPOSE CHAIRS	PAGES 127-132
PRESENTATION FURNITURE & EQUIPMENT	PAGES 133-134
BUILDING SERVICES	PAGES 135-136
OFFICE & ADMINISTRATION FURNITURE	PAGES 137-165
HANDLING & STORAGE EQUIPMENT	PAGES 166-167
OPTIONAL ACCESSORIES	PAGES 168-169
PRODUCT INDEX	PAGES 170-175
GENERAL INFORMATION (Stacking Guidelines, Care & Use, Warranty, and much more)	PAGES 176-177
VIRCO AND THE ENVIRONMENT (Greenguard®, Leed®, Take-Back Program, and much more)	PAGES 178-179

# 2018 MADE-TO-ORDER PRODUCT LISTINGS

Pages 36-169



In this section you will find the full selection of Virco models. Models that have available versions in the STOCKED or CLASSROOM BASICS selections are noted. All other models can ship within 6-8 weeks. During our peak season, July and August, some product combinations may take longer.

- Expanded products and color combinations.
- MADE-TO-ORDER models are usually ready within 6 8 weeks from order placement.
- Virco's full palette of standard colors and finishes as shown on pages viii ix of this price list
- Optional upholstery listed on page x may be subject to extended lead-times depending on the material suppliers inventory and/or production schedule.

<b>CLASSROOM</b>	I FUF	RNIT	URE						SOLD IN F	FULL CARTONS	S ONLY
				List Price	(Tailgate Net Price)						Units
	Quick	Classroom		F.O.B.	\$0-	\$1,001-	\$4,001-	\$15,001-	\$40,001-	\$100,001-	Per
Model No.	Ship	Basics	Description	Warehouse	\$1,000	\$4,000	\$15,000	\$40,000	\$100,000	\$250,000	Ctn.

# 2000 SERIES - 4-Leg Stack Chairs

Tubular steel frame, one-piece molded polypropylene shell, nylon-base swivel glides. Optional configurations include a bookrack, extra-large shell, ganging device, and seat and back pads for 18" seat height only. Optional steel-base and felt-base glides are available. Metal surfaces are available chromed or with a powder coat finish.



2012	<b>√</b> pg. 2	<b>√</b> pg. 17	12" seat height.	95.00	33.25	32.30	28.98	27.55	26.60	25.27	4
2014	<b>√</b> pg. 2	<b>√</b> pg. 17	14" seat height.	95.00	33.25	32.30	28.98	27.55	26.60	25.27	4
2016	<b>√</b> pg. 2	<b>√</b> pg. 17	16" seat height.	108.00	37.80	36.72	32.94	31.32	30.24	28.73	4
2018	<b>√</b> pg. 2	<b>√</b> pg. 17	18" seat height.	113.00	39.55	38.42	34.47	32.77	31.64	30.06	4

#### **Optional Configurations** - Available with a 6 - 8 weeks lead time unless stated otherwise.

·								
Bookrack - Add "BR" to model no. (e.g., 2018BR). Available on 18" seat height chairs only.	30.00	10.50	10.20	9.15	8.70	8.40	7.98	
Extra-Large Seat - Add "EL" to model no. (e.g., 2018EL). Available on 18" seat height chairs only.	25.00	8.75	8.50	7.63	7.25	7.00	6.65	
Ganging Device - Add "G" to model no. (e.g., 2018G) (Min. order -100). Available on 18" seat height chairs only.	23.00	8.05	7.82	7.02	6.67	6.44	6.12	
Padded Seat - Add "P" to model no. (e.g., 2018P). Available on 18" seat height chairs only.	55.00	19.25	18.70	16.78	15.95	15.40	14.63	

# 2000 SERIES - Sled-Based Stack Chairs

Tubular steel sled-based legs, one-piece, molded polypropylene shell. Metal surfaces are available chromed or with a powder coat finish. For use on carpeted surfaces only

·	 	* * * * * * * * * * * * * * * * * * * *								
2612		12" seat height.	124.00	43.40	42.16	37.82	35.96	34.72	32.98	4
2614		14" seat height.	124.00	43.40	42.16	37.82	35.96	34.72	32.98	4
2616		16" seat height.	140.00	49.00	47.60	42.70	40.60	39.20	37.24	4
2618	1	18" seat height.	144.00	50.40	48.96	43.92	41.76	40.32	38.30	4
	pg. 17									

#### 2000 SERIES - Mobile Task Chairs

Tubular steel legs, one-piece, molded polypropylene shell, four 2" dual-wheel swivel casters. Optional configurations include an extra-large shell, and seat and back pads. An optional 4-pack of soft-wheel casters is available. Metal surfaces are available chromed or with a powder coat finish. For use on both carpeted and non-carpeted floors.



2050		1	18½" seat height.	166.00	58.10	56.44	50.63	48.14	46.48	44.16	2		
		pg. 17											
U9050CAST			Optional Soft-Wheel Casters (4 pack)	75.00	26.25	25.50	22.88	21.75	21.00	19.95	1		
Optional Configuration	Optional Configurations - Available with a 6 - 8 weeks lead time unless stated otherwise.												
Extra-Large Seat - Add "EL" to model no. (e.g., 2050EL).					8. <i>7</i> 5	8.50	7.63	7.25	7.00	6.65			
Padded Seat - Add "P" to model	Padded Seat - Add "P" to model no. (e.g., 2050P).			55.00	19.25	18.70	16.78	15.95	15.40	14.63			

# 2000 SERIES - Mobile Task Chairs (Adjustable-Height)

One-piece molded polypropylene shell, a pneumatic cylinder. Chairs with seat and back pads consist of polyurethane foam covered with fabric. Chair swivels 360°. Pedestal base has a five-prong construction. Five 2" diameter, dual-wheel, hooded swivel casters. Seat height adjusts from 18%" to 22%". An optional 5-pack of fixed glides and 5-pack of soft-wheel casters are available.



		0. 00010.0.	out noight dajusts nom 10/4 to 22/6 17 in optiona	o pack or imo	a gnaco ana o	pack or soit in	.00. 000.0.0 0.0					
2260PGC			Mobile task chair, upholstered seat and back pads.	470.00	164.50	159.80	143.35	136.30	131.60	125.02	1	
2260ELGC			Mobile task chair, extra large seat.	439.00	153.65	149.26	133.90	127.31	122.92	116.77	1	
UGLIDE			Optional Fixed Glides (5 pack).	50.00	17.50	17.00	15.25	14.50	14.00	13.30	1	
U9024CAST			Optional Soft-Wheel Casters (5 pack).	75.00	26.25	25.50	22.88	21.75	21.00	19.95	1	
Optional Configuration	<b>Optional Configurations</b> - Available with a 6 - 8 weeks lead time unless stated otherwise.											

optional configurations - Available with a 0 - 0 weeks lead time amess stated otherwise.								
Extra-Large Seat - Add "EL" to model no. (e.g., 2260ELPGC). (Available for Model 2260PGC)	25.00	8.75	8.50	7.63	7.25	7.00	6.65	

CLASSROOM	l FUI	RNIT	URE						SOLD IN F	FULL CARTONS	SONLY
				List Price	(Tailgate Net Price)						Units
	Quick	Classroom		F.O.B.	\$0-	\$1,001-	\$4,001-	\$15,001-	\$40,001-	\$100,001-	Per
Model No.	Ship	Basics	Description	Warehouse	\$1,000	\$4,000	\$15,000	\$40,000	\$100,000	\$250,000	Ctn.

#### 2000 SERIES - Lab Stools

One-piece molded polypropylene shell, a pneumatic cylinder. An optional configuration includes seat and back pads. Chair swivels 360°. Pedestal base has a five-prong construction. Adjustable 18" diameter Chrome foot ring. Five 2" diameter, dual-wheel, hooded swivel casters. Seat height adjusts from 22½" to 30¾"; the footring is adjustable from 8%" to 14¼". The overall height is adjustable from 36½" to 44½". Optional 5-pack of fixed glides and 5-pack of soft-wheel casters are available.

, ,	•										/
2260ELGCLS			Lab stool, extra large seat.	518.00	181.30	176.12	157.99	150.22	145.04	137.79	1
UGLIDE			Optional Fixed Glides (5 pack).	50.00	17.50	17.00	15.25	14.50	14.00	13.30	1
U9024CAST			Optional Soft-Wheel Casters (5 pack).	75.00	26.25	25.50	22.88	21.75	21.00	19.95	1
Optional Configuration	<b>15</b> - Availabi	le with a 6 -	8 weeks lead time unless stated otherwise.								
Padded Seat - Add "P" to model	no. (e.g., 22	60ELPGCLS)		55.00	19.25	18.70	16.78	15.95	15.40	14.63	

#### 2000 SERIES - Chair Desks

Tubular steel frame, one-piece molded polypropylene shell. Models are available a particleboard-core high-pressure laminate work surface with beveled and lacquer-sealed edges. Optional configurations include an extra-large shell, an FRW™ hard plastic work surface, a plywood-core high-pressure laminate work surface with beveled and lacquer-sealed edges, and work surfaces with a urethane-based Sure Edge® finish.

Available with or without a steel-rod bookrack. Nylon-base swivel glides. Optional steel-base and felt-base glides are available. Metal surfaces are available chromed or with a powder coat finish.



2400BR	1	18" x 24" laminate top, bookrack.	365.00	127.75	124.10	111.33	105.85	102.20	97.09	2
	pg. 17									
2400NBR	<b>√</b> pg. 17	18" x 24" laminate top, no bookrack.	335.00	117.25	113.90	102.18	97.15	93.80	89.11	2
2700BR		12" x 20" x 25" laminate top, bookrack.	349.00	122.15	118.66	106.45	101.21	97.72	92.83	2

#### Optional Configurations - Available with a 6 - 8 weeks lead time unless stated otherwise.

Extra-Large Seat - Add "EL" to model no. (e.g., 2400ELBR).	25.00	8.75	8.50	7.63	7.25	7.00	6.65	
Hard Plastic Top (18" x 24") - Add "M" to model no. (e.g., 2400BRM).	50.00	17.50	17.00	15.25	14.50	14.00	13.30	
Hard Plastic Top (12" x 20" x 25") - Add "M" to model no. (e.g., 2700BRM).	50.00	17.50	17.00	15.25	14.50	14.00	13.30	
Plywood Top (18" x 24") - Add "PL" to model no. (e.g., 2400BRPL).	60.00	21.00	20.40	18.30	17.40	16.80	15.96	
Sure Edge Finish (18" x 24")- Add "AE" to model no. (e.g., 2400BRAE).	Add 15% to ti	he base model	no. See How to	Order for more	e info.			

2000 SERIES - Sled-Based Chair Desks (18" x 24" Top)

Tubular steel frame, one-piece molded polypropylene shell. A convenient double-entry configuration allows easy seat access from either side of the unit. Models are available a particleboard-core high-pressure laminate work surface with beveled and lacquer-sealed edges. Optional configurations include an extra-large shell, an FRW™ hard plastic work surface, a plywood-core high-pressure laminate work surface with beveled and lacquer-sealed edges, and work surfaces with a urethane-based Sure Edge® finish. Available with or without a steel-rod bookrack. Four snap-on nylon glides. Metal surfaces are available chromed.



2440BR			Laminate top, bookrack.	469.00	164.15	159.46	143.05	136.01	131.32	124.75	1
2440NBR			Laminate top, no bookrack.	439.00	153.65	149.26	133.90	127.31	122.92	116.77	1
Optional Configuration	<b>IS</b> - Availabi	le with a 6 -	8 weeks lead time unless stated otherwise.								
Extra-Large Seat - Add "EL" to me	odel no. (e.g.	, 2440ELBR	).	25.00	8.75	8.50	7.63	7.25	7.00	6.65	
Hard Plastic Top - Add "M" to mo	odel no. (e.g.	, 2440BRM)		50.00	17.50	17.00	15.25	14.50	14.00	13.30	
Plywood Top - Add "PL" to mode	l no. (e.g., 24	140BRPL).		60.00	21.00	20.40	18.30	17.40	16.80	15.96	
Sure Edge Finish - Add "AE" to m	odel no. (e.c	2440BRA	E),	Add 15% to ti	he base model i	no. See How to	Order for more	e info.			

#### **HOW TO ORDER:**

- Plastic, top and frame finish colors and color codes are listed on pages viii-ix.
- To order chairs, specify the model number, plastic seat and frame finish color codes (e.g., 2012-BLU40-CHRM).
- To order chairs with upholstered seat and back pads, specify the model number, plastic seat, upholstery and frame finish color codes (e.g., 2018P-GRN75-GRN203-CHRM).
- To order task chairs with four legs, specify the model number, plastic seat and frame finish color codes (e.g., 2050-GRN75-CHRM).
- To order task chairs with four legs, upholstered seat and back pads, specify the model number, plastic seat, upholstery and frame finish color codes (e.g., 2050P-RED50-RED201-CHRM).
- To order task and lab stools with bases, specify the model number, plastic seat and base color codes (e.g., 2260ELGC-GRN75-BLK01).
- To order task and lab stools with bases, upholstered seat and back pads, specify the model number, plastic seat, upholstery, frame and base color codes (e.g., 2260ELPGCLS-BLU51-BLU204-BLK01).
- To order combo units, specify the model number, plastic seat, top and frame finish color codes (e.g., 2400BR-BLU40-OAK084CLR-CHRM).
- Glide Options:
- Felt-Base Glides Add "FG" to model no. (e.g. 2018FG)
- Steel-Base Glides Add "SG" to model no. (e.g. 2018SG)
- Sure Edge Finish Option: Add 15% to the base model no. (Example: If the model 2400BR list price is \$365.00, then the price for model 2400BRAE with the Sure Edge Finish will be \$420.00 (rounded to the nearest dollar).

CLASSROOM	I FUF	RNIT	URE						SOLD IN F	ULL CARTONS	ONLY
				List Price			(Tailgate I	Net Price)			Units
	Quick	Classroom		F.O.B.	\$0-	\$1,001-	\$4,001-	\$15,001-	\$40,001-	\$100,001-	Per
Model No.	Ship	Basics	Description	Warehouse	\$1,000	\$4,000	\$15,000	\$40,000	\$100,000	\$250,000	Ctn.

#### I.Q.® SERIES - 4-Leg Stack Chairs

Tubular steel frame, one-piece, molded polypropylene shell. The I.Q. chair shell is ergonomically contoured for comfort and flexes to accommodate different body types. Optional configurations include a ganging device for 17½" seat height chairs and a flame retardant additive. The flame retardant additive has been tested and meet the acceptance criteria of California TB-133. Compliance with 527 CMR, Section 29 requires regulated seating (including molded seating) to meet the flammability test criteria of California TB-133. Nylon-base swivel glides. Optional steel-base and felt-base glides are available. The chair's metal surfaces are available chromed or with a powder coat finish.



264513		13" seat height.	192.00	67.20	65.28	58.56	55.68	53.76	51.07	5
264515		15½" seat height.	207.00	72.45	70.38	63.14	60.03	57.96	55.06	5
264517		17½" seat height.	254.00	88.90	86.36	77.47	73.66	71.12	67.56	4



**Optional Configurations** - Available with a 6 - 8 weeks lead time unless stated otherwise.

Flame Retardant Additive - Add "FR" to model no. (e.g., 264517FR)	40.00	14.00	13.60	12.20	11.60	11.20	10.64	
Ganging Device - Add "G" to model no. (e.g., 264517G) (Min. order -100). Available on 17" seat height chairs only.	22.00	7.70	7.48	6.71	6.38	6.16	5.85	

#### I.Q.® SERIES - Sled-Based Stack Chairs

Tubular steel frame, one-piece molded polypropylene shell. The I.Q. chair shell is ergonomically contoured for comfort and flexes to accommodate different body types. The chair has a flexible bumper to prevent contact between the plastic shell and the metal frame. Optional configurations include a ganging device for 17½" seat height chairs. Four nylon glides. The chair's metal surfaces are available chromed or with a powder coat finish. Standard with Chrome frame and Graphite, Navy, Sky Blue or Wine seat only.



264613		13" seat height.	227.00	79.45	77.18	69.24	65.83	63.56	60.38	5
264615		15½" seat height.	238.00	83.30	80.92	72.59	69.02	66.64	63.31	5
264617		17½" seat height.	285.00	99.75	96.90	86.93	82.65	79.80	75.81	4

Optional Configurations - Available with a 6 - 8 weeks lead time unless stated otherwise.

Ganging Device - Add "G" to model no. (e.g., 264617G) (Min. order -100). Available on 17" seat height	23.00	8.05	7.82	7.02	6.67	6.44	6.12	
chairs only.								

#### I.Q.® SERIES - Mobile Task Chairs (Adjustable-Height)

One-piece molded polypropylene shell and pneumatic mechanism for easy seat-height adjustment. Chair swivels 360°. Pedestal base has a five-prong construction. Five 2" hooded swivel casters that enable use on both carpeted and non-carpeted floors. Optional 5-pack of fixed glides and 5-pack of soft-wheel casters are available.



266015GC		13"-16" seat height.	413.00	144.55	140.42	125.97	119.77	115.64	109.86	1
266017GC		16"-20½" seat height	470.00	164.50	159.80	143.35	136.30	131.60	125.02	1
UGLIDE		Optional Fixed Glides (5 pack).	50.00	17.50	17.00	15.25	14.50	14.00	13.30	1
U9024CAST		Optional Soft-Wheel Casters (5 pack).	75.00	26.25	25.50	22.88	21.75	21.00	19.95	1

#### I.Q.® SERIES - Lab Stools

One-piece molded polypropylene shell, a pneumatic cylinder. Chair swivels 360°. Pedestal base has a five-prong construction. Adjustable 18" diameter Chrome footring. Five 2" diameter, dual-wheel, hooded swivel casters. Seat height adjusts from 19" to 26%", the footring is adjustable from 8" to 14". Optional 5-pack of fixed glides and 5-pack of soft-wheel casters are available.



266017GCLS		Lab stool	549.00	192.15	186.66	167.45	159.21	153.72	146.03	1
UGLIDE		Optional Fixed Glides (5 pack).	50.00	17.50	17.00	15.25	14.50	14.00	13.30	1
U9024CAST		Optional Soft-Wheel Casters (5 pack).	75.00	26.25	25.50	22.88	21.75	21.00	19.95	1

#### I.Q.® SERIES - Chair Desks (14½" x 21" Top)

Tubular steel frame, one-piece molded polypropylene shell. Models are available with a particleboard-core high-pressure laminate work surface with beveled and lacquer-sealed edges. Optional configurations include a left-handed work surface. Optional steel-base and felt-base glides are available. Metal surfaces are available chromed or with a powder coat finish. Seat height is 17%."



2645TAF     Right handed, no bookrack.   500.00   175.00   170.00   152.50   145.00   140.00   3	2645TAF	Right handed, no bookrack.		500.00	175.00	170.00		145.00	140.00	133.00
--	---------	----------------------------	--	--------	--------	--------	--	--------	--------	--------

**Optional Configurations** - Available with a 6 - 8 weeks lead time unless stated otherwise.

Left-Hand Work Surface - Add "LF" to model no. (e.g., 2645TAFLF).

No Upcharge

#### I.Q.® SERIES - Sled-Based Chair Desks (18%" x 25" Top)

Tubular steel frame, one-piece molded polypropylene shell. A convenient double-entry configuration allows easy seat access from either side of the unit. Models are available with a plywood-core high-pressure laminate work surface with beveled and lacquer-sealed edges. Optional configurations include an FRW™ hard plastic work surface. Available with or without a steel-rod bookrack. Four snap-on nylon glides. Metal surfaces are available chromed. Seat height is 17%".



267017BR			Laminate top, bookrack.	660.00	231.00	224.40	201.30	191.40	184.80	175.56	1
267017NBR			Laminate top, no bookrack.	630.00	220.50	214.20	192.15	182.70	176.40	167.58	1
Optional Configurations - Available with a 6 - 8 weeks lead time unless stated otherwise.											
Hard Plastic Ton - Add "M" to me	Hard Plastic Ton - Add "M" to model no. (e.g., 267017RRM)			50.00	17 50	17.00	15 25	14 50	14 00	13 30	

CLASSROOM FURNITURE SOLD IN FULL CARTONS ONLY											
				List Price	(Tailgate Net Price)						Units
	Quick	Classroom		F.O.B.	\$0-	\$1,001-	\$4,001-	\$15,001-	\$40,001-	\$100,001-	Per
Model No.	Ship	Basics	Description	Warehouse	\$1,000	\$4,000	\$15,000	\$40,000	\$100,000	\$250,000	Ctn.

#### I.Q.® SERIES - Student Desks

Student desk features an adjustable-height work surface and an open-front book box. 28" x 21¾" work surface. Models are available with a plywood-core high-pressure laminate work surface with beveled and lacquer-sealed edges. Optional configurations include an FRW™ hard plastic work surface. Legs adjust work surface height from 22½" to 30½" in one-inch increments. The book box is fixed and consist of injection-molded polypropylene that measures 22"W x 15"D x 5"H. Each leg have a nylon-base swivel glide with an injection-molded, polypropylene sleeve. Optional steel-base and felt-base glides are available. The desk's standard upper frame is available with a powder coat finish. Standard lower legs shall be fully chromed. Dimensions: 28"W x 21¾"D x 22½" to 30½"H.

2800PN			Laminate top.	569.00	199.15	193.46	173.55	165.01	159.32	151.35	2
Optional Configurations - Available with a 6 - 8 weeks lead time unless stated otherwise.											
Hard Plastic Top - Add "M" to model no. (e.g., 2800PNM)				60.00	21.00	20.40	18 30	17.40	16.80	15 96	

#### **HOW TO ORDER:**

- Plastic, top and frame finish colors and color codes are listed on pages viii-ix.
- To order chairs, specify the model number, plastic seat and frame finish color codes (e.g., 264513-RED50-CHRM).
- To order task and lab stools, specify the model number, plastic seat and base color codes (e.g., 266017GC-RED70-BLK01).
- To order combo units, specify the model number, plastic seat, top and frame finish color codes (e.g., 267017BR-BLU40-OAK084CLR-CHRM).
- To order student desks, specify the model number, book box, top and frame finish color codes (e.g., 2800PN-RED50-MPL385CLR-GRY02).
- Glide Options:
- Felt-Base Glides Add "FG" to model no. (e.g. 264517FG)
- Steel-Base Glides Add "SG" to model no. (e.g. 264517SG)

# 3000 SERIES - 4-Leg Stack Chairs

Tubular steel frame, molded Martest® 21 or Fortified Recycled Wood™ (FRW™) hard plastic seat and back, nylon-base swivel glides. Optional steel-base and felt-base glides are available. Metal surfaces are available chromed or with a powder coat finish.



301	12	1	1	12" seat height.	202.00	70.70	68.68	61.61	58.58	56.56	53.73	4
		pg. 2	pg. 17									
301	14	<b>√</b>	<b>√</b>	14" seat height.	202.00	70.70	68.68	61.61	58.58	56.56	53.73	4
		pg. 2	pg. 17									
301	16	1	1	16" seat height.	216.00	75.60	73.44	65.88	62.64	60.48	57.46	4
		pg. 2	pg. 17									
301	18	1	1	18" seat height.	222.00	77.70	75.48	67.71	64.38	62.16	59.05	4
		pg. 2	pg. 17									

#### 3000 SERIES - Mobile Task Chairs (Adjustable-Height)

Martest® 21 or Fortified Recycled Wood™ (FRW™) hard plastic seat and back, pneumatic cylinder. Chair swivels 360°. Pedestal base has a five-prong construction. Five 2" diameter, dual-wheel, hooded swivel casters. Seat height adjusts from 18" to 22%". Optional 5-pack of fixed glides and 5-pack of soft-wheel casters are available.



	3860GC	1	Task chair	470.00	164.50	159.80	143.35	136.30	131.60	125.02	1
>		pg. 17									
8	UGLIDE		Optional Fixed Glides (5 pack).	50.00	17.50	17.00	15.25	14.50	14.00	13.30	1
	U9024CAST		Optional Soft-Wheel Casters (5 pack).	75.00	26.25	25.50	22.88	21.75	21.00	19.95	1

#### 3000 SERIES - Lab Stools (Adjustable-Height)

Martest® 21 or Fortified Recycled Wood™ (FRW™) hard plastic seat and back, a pneumatic cylinder. Chair swivels 360°. Pedestal base has a five-prong construction. Adjustable 18" diameter Chrome footring. Five 2" diameter, dual-wheel, hooded swivel casters. Seat height adjusts from 21" to 28%"; the footring is adjustable from 8%" to 14%". The overall height of this unit adjusts from 33½" to 41½". Optional 5-pack of fixed glides and 5-pack of soft-wheel casters are available.



3860GCLS		Lab stool.	549.00	192.15	186.66	167.45	159.21	153.72	146.03	1
UGLIDE		Optional Fixed Glides (5 pack).	50.00	17.50	17.00	15.25	14.50	14.00	13.30	1
U9024CAST		Optional Soft-Wheel Casters (5 pack).	75.00	26.25	25.50	22.88	21.75	21.00	19.95	1

# 3000 SERIES - Lab Stools



3821LS

		Recycled Wood™ (FRW™) hard plastic seat and back. able chromed or with a powder coat finish.	Self-returning	g swivel seat ro	tates approxim	ately 180°. Ny	rlon-base swive	l glides. Optio	onal steel-base	and
3818LS		18" seat height.	836.00	292.60	284.24	254.98	242.44	234.08	222.38	1

851.00

297.85

289.34

259.56

246.79

238.28

226.37

3000 Series continued on page 40.

21" seat height.

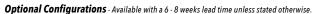
CLASSROOM FURNITURE SOLD IN FULL CARTONS ONLY											
				List Price	(Tailgate Net Price)						Units
	Quick	Classroom		F.O.B.	\$0-	\$1,001-	\$4,001-	\$15,001-	\$40,001-	\$100,001-	Per
Model No.	Ship	Basics	Description	Warehouse	\$1,000	\$4,000	\$15,000	\$40,000	\$100,000	\$250,000	Ctn.

## 3000 SERIES - Chair Desks

Tubular steel frame, Martest® 21 or Fortified Recycled Wood™ (FRW™) hard plastic seat and back. Models are available with an FRW™ hard plastic work surface, or a particleboard-core high-pressure laminate work surface with beveled and lacquer-sealed edges. Optional configurations include work surfaces that have an urethane-based Sure Edge® finish. Available with or without a steel-rod bookrack. Nylon-base swivel glides. Optional steel-base and felt-base glides are available. Metal surfaces are available chromed or with a powder coat finish.



3400BRM	<b>√</b> pg. 2	<b>√</b> pg. 17	Hard plastic top, bookrack.	494.00	172.90	167.96	150.67	143.26	138.32	131.40	2
3400NBRM		<b>p</b> g. 17	Hard plastic top, no bookrack.	460.00	161.00	156.40	140.30	133.40	128.80	122.36	2
3400BRL			Laminate top, bookrack.	440.00	154.00	149.60	134.20	127.60	123.20	117.04	2
3400NBRL			Laminate top, no bookrack.	410.00	143.50	139.40	125.05	118.90	114.80	109.06	2
3400LABRM		<b>/</b> pg. 17	Hard plastic top, bookrack.	505.00	176.75	171.70	154.03	146.45	141.40	134.33	2
3400LANBRM			Hard plastic top, no bookrack.	475.00	166.25	161.50	144.88	137.75	133.00	126.35	2
3400LABRL			Laminate top, bookrack.	455.00	159.25	154.70	138.78	131.95	127.40	121.03	2
3400LANBRL			Laminate top, no bookrack.	425.00	148.75	144.50	129.63	123.25	119.00	113.05	2
3700BRM	<b>√</b> pg. 2	<b>/</b> pg. 17	Hard plastic top, bookrack.	485.00	169.75	164.90	147.93	140.65	135.80	129.01	2
3700BRL			Laminate top, bookrack.	433.00	151.55	147.22	132.07	125.57	121.24	115.18	2



Sure Edge Finish (18" x 24") - Add "AE" to model no. (e.g., 3400BRLAE).

Add 15% to the base model no. See How to Order for more info.

#### 3000 SERIES - Sled-Based Chair Desks

Tubular steel frame, Martest® 21 or Fortified Recycled Wood™ (FRW™) hard plastic seat and back. Double-entry configuration allows easy seat access from either side of the unit. Models are available with an FRW<sup>TM</sup> hard plastic work surface, or a particleboard-core high-pressure laminate work surface with beveled and lacquer-sealed edges. Optional configurations include work surfaces that have an urethane-based Sure Edge® finish. Available with or without a steel-rod bookrack. Four snap-on nylon glides. Metal surfaces are available chromed.



	3640BRM	<b>J</b> pg. 17	Hard plastic top, bookrack.	743.00	260.05	252.62	226.62	215.47	208.04	197.64	1
)	3640NBRM		Hard plastic top, no bookrack.	713.00	249.55	242.42	217.47	206.77	199.64	189.66	1
	3640BRL		Laminate top, bookrack.	693.00	242.55	235.62	211.37	200.97	194.04	184.34	1
	3640NBRL		Laminate top, no bookrack.	663.00	232.05	225.42	202.22	192.27	185.64	176.36	1

#### **HOW TO ORDER:**

- Plastic, top and frame finish colors and color codes are listed on pages viii-ix.
- To order chairs, specify the model number, plastic seat and frame finish color codes (e.g., 3012-BLU51-CHRM).
- To order task and lab stools, specify the model number, plastic seat and base color codes (e.g., 3860GC-BLU51-BLK01).

12" seat height.

14" seat height.

- To order combo units, specify the model number, plastic seat, top and frame finish color codes (e.g., 3400BRM-BLU51-BRN96-CHRM).
- Felt-Base Glides Add "FG" to model no. (e.g. 3400BRMFG)
- Steel-Base Glides Add "SG" to model no. (e.g. 3400BRMSG)
- Sure Edge Finish Option: Add 15% to the base model no. (Example: If the model 3400BRL list price is \$365.00, then the price for model 3400BRLAE with the Sure Edge Finish will be \$420.00 (rounded to the nearest dollar).

# 3300 SERIES - 4-Leg Chairs

Tubular steel frame, molded Martest® 21 or Fortified Recycled Wood™ (FRW™) hard plastic seat and back. Optional configurations include an X-Brace for 16" and 18" chairs, and a bookrack for 18" chairs. Nylon-base swivel glides. Optional steel-base and felt-base glides are available. Metal surfaces are available chromed or with a powder coat finish.

243.00

243.00

85.05

85.05

82.62

82.62

74.12

74.12

70.47

70.47

77.14

68.04

68.04

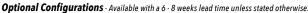
72.52

74.48



3312





•								
X-Brace - Add "XB" to model no. (e.g., 3316XB). Available on 16" and 18" seat height chairs only.	30.00	10.50	10.20	9.15	8.70	8.40	7.98	
Bookrack - Add "BR" to model no. (e.g., 3318BR). Available on 18" seat height chairs only.	30.00	10.50	10.20	9.15	8.70	8.40	7.98	

# **HOW TO ORDER:**

- Plastic and frame finish colors and color codes are listed on pages viii-ix.
- To order chairs, specify the model number, plastic seat and frame finish color codes (e.g., 3318-BLK01-CHRM).
- Glide Options:
- Felt-Base Glides Add "FG" to model no. (e.g. 3318FG)
- Steel-Base Glides Add "SG" to model no. (e.g. 3318SG)



2

2

2

2

64.64

64.64

68.89

70.76

CLASSROOM	CLASSROOM FURNITURE SOLD IN FULL CARTONS ONLY											
				List Price	(Tailgate Net Price)						Units	
	Quick	Classroom		F.O.B.	\$0-	\$1,001-	\$4,001-	\$15,001-	\$40,001-	\$100,001-	Per	
Model No.	Ship	Basics	Description	Warehouse	\$1,000	\$4,000	\$15,000	\$40,000	\$100,000	\$250,000	Ctn.	

# 9000 SERIES - 4-Leg Stack Chairs

Tubular steel frame, one-piece molded polyethylene shell. Optional configurations include a bookrack, ganging device, and seat and back pads for 18" seat height only. Chairs with seat and back pads consist of polyurethane foam covered with fabric. Nylon-base swivel glides. Optional steel-base and felt-base glides are available. Metal surfaces are available chromed or with a powder coat finish.







9010	<b>√</b> pg. 3	<b>√</b> pg. 18	10" seat height.	95.00	33.25	32.30	28.98	27.55	26.60	25.27	4
9012	<b>√</b> pg. 3	<b>√</b> pg. 18	12" seat height.	95.00	33.25	32.30	28.98	27.55	26.60	25.27	4
9014	<b>√</b> pg. 3	<b>√</b> pg. 18	14" seat height.	95.00	33.25	32.30	28.98	27.55	26.60	25.27	4
9016	<b>√</b> pg. 3	<b>√</b> pg. 18	16" seat height.	108.00	37.80	36.72	32.94	31.32	30.24	28.73	4
9018	<b>√</b> pg. 3	<b>√</b> pg. 18	18" seat height.	113.00	39.55	38.42	34.47	32.77	31.64	30.06	4
Ontional Configuration	- 4 :11		0 1 1 1: 1								

**Optional Configurations** - Available with a 6 - 8 weeks lead time unless stated otherwise.

Bookrack - Add "BR" to model no. (e.g., 9018BR). Available on 18" seat height chairs only.	30.00	10.50	10.20	9.15	8.70	8.40	7.98	ĺ
Ganging Device - Add "G" to the model no. (e.g., 9018G) (Min. order -100).	22.00	7.70	7.48	6.71	6.38	6.16	5.85	
Padded Seat - Add "P" to model no. (e.g., 9018P). Available on 18" seat height chairs only.	55.00	19.25	18.70	16.78	15.95	15.40	14.63	ĺ

#### 9000 SERIES - Sled-Based Stack Chairs

Tubular steel sled-based legs, one-piece, molded polyethylene shell. Metal surfaces are available chromed or with a powder coat finish. For use on carpeted surfaces only.





9612		12" seat height.	124.00	43.40	42.16	37.82	35.96	34.72	32.98	4
9614	<b>√</b> pg. 18	14" seat height.	124.00	43.40	42.16	37.82	35.96	34.72	32.98	4
9616	<b>√</b> pg. 18	16" seat height.	140.00	49.00	47.60	42.70	40.60	39.20	37.24	4
9618	<b>√</b> pg. 18	18" seat height.	144.00	50.40	48.96	43.92	41.76	40.32	38.30	4

#### 9000 SERIES - Mobile Task Chairs

Tubular steel legs, one-piece, molded polyethylene shell, four 2" dual-wheel swivel casters. Optional configurations include seat and back pads. Chairs with seat and back pads consist of polyurethane foam covered with fabric. An optional 4-pack of soft-wheel casters is available. Metal surfaces are available chromed or with a powder coat finish. For use on both carpeted and non-carpeted floors.



9050		<b>√</b> pg. 18	18" seat height.	166.00	58.10	56.44	50.63	48.14	46.48	44.16	2
U9050CAST			Optional Soft-Wheel Casters (4 pack)	75.00	26.25	25.50	22.88	21.75	21.00	19.95	1
Optional Configuration	<b>1S</b> - Availab	le with a 6 -	8 weeks lead time unless stated otherwise.								

Padded Seat - Add "P" to model no. (e.g., 9050P).	55.00	19.25	18.70	16.78	15.95	15.40	14.63	
---	-------	-------	-------	-------	-------	-------	-------	--

# 9000 SERIES - Mobile Task Chairs (Adjustable-Height)

One-piece molded polyethylene shell, a pneumatic cylinder. Models are available with seat and back pads consisting of polyurethane foam covered with fabric. Chair swivels 360°. Pedestal base has a five-prong construction. Five 2" diameter, dual-wheel, hooded swivel casters. Seat height adjusts from 18%" to 22%". The overall height is adjustable from 30%" to 34%". Optional 5-pack of fixed glides and 5-pack of softwheel casters are available.



9260PGC	<b>√</b> pg. 18	18¼" to 22%" seat height, upholstered seat and back pads.	470.00	164.50	159.80	143.35	136.30	131.60	125.02	1
UGLIDE		Optional Fixed Glides (5 pack).	50.00	17.50	17.00	15.25	14.50	14.00	13.30	1
U9024CAST		Optional Soft-Wheel Casters (5 pack).	75.00	26.25	25.50	22.88	21.75	21.00	19.95	1

# 9000 SERIES - Lab Stools

One-piece molded polyethylene shell, a pneumatic cylinder. Chair swivels 360°. Pedestal base has a five-prong construction. Adjustable 18" diameter Chrome footring. Five 2" diameter, dual-wheel, hooded swivel casters. Seat height adjusts from 20%" to 28 %"; the footring is adjustable from 8%" to 14 %". The overall height is adjustable from 33%" to 41 %". Optional 5-pack of fixed glides and 5-pack of soft-wheel



	castors are available.										
S	9260GCLS		20¾" to 28½" seat height	491.00	171.85	166.94	149.76	142.39	137.48	130.61	1
	UGLIDE		Optional Fixed Glides (5 pack).	50.00	17.50	17.00	15.25	14.50	14.00	13.30	1
	U9024CAST		Optional Soft-Wheel Casters (5 pack).	75.00	26.25	25.50	22.88	21.75	21.00	19.95	1

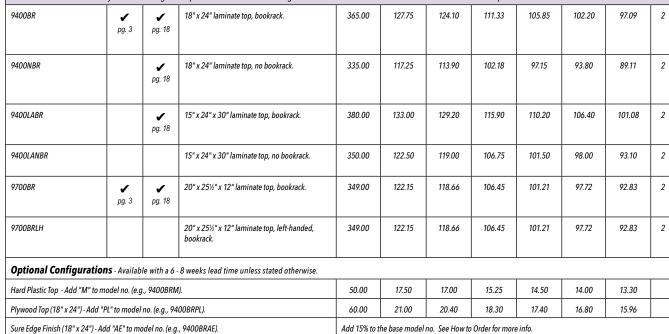
9000 Series continued on page 42.



CLASSROOM	1 FUI	RNIT	URE						SOLD IN F	FULL CARTONS	S ONLY
List Price (Tailgate Net Price)										Units	
	Quick	Classroom		F.O.B.	\$0-	\$1,001-	\$4,001-	\$15,001-	\$40,001-	\$100,001-	Per
Model No.	Ship	Basics	Description	Warehouse	\$1,000	\$4,000	\$15,000	\$40,000	\$100,000	\$250,000	Ctn.

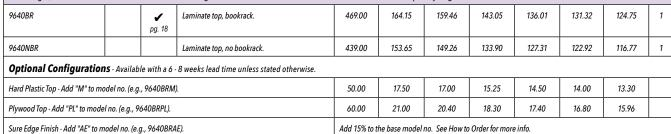
#### 9000 SERIES - Chair Desks

Tubular steel frame, one-piece molded polyethylene shell. Models are available a particleboard-core high-pressure laminate work surface with beveled and lacquer-sealed edges. Optional configurations include an FRW™ hard plastic work surface, a plywood-core high-pressure laminate work surface with beveled and lacquer-sealed edges, and work surfaces with a urethane-based Sure Edge® finish. Available with or without a steel-rod bookrack. Nylon-base swivel glides. Optional steel-base and felt-base glides are available. Metal surfaces are available chromed or with a powder coat finish.



#### 9000 SERIES - Sled-Based Chair Desks

Tubular steel frame, one-piece molded polyethylene shell. A convenient double-entry configuration allows easy seat access from either side of the unit. Models are available a particleboard-core high-pressure laminate work surface with beveled and lacquer-sealed edges. Optional configurations include an FRW™ hard plastic work surface, a plywood-core high-pressure laminate work surface with beveled and lacquer-sealed edges, and work surfaces with a urethane-based Sure Edge® finish. Available with or without a steel-rod bookrack. Four snap-on nylon glides. Metal surfaces are available chromed.



#### **HOW TO ORDER:**

- Plastic, top and frame finish colors and color codes are listed on pages viii-ix.
- To order chairs, specify the model number, plastic seat and frame finish color codes (e.g., 9012-RED70-CHRM).
- To order chairs with upholstered seat and back pads, specify the model number, plastic seat, upholstery and frame finish color codes (e.g., 9018P-BLU51-BLU204-CHRM).
- To order task chairs with four legs, specify the model number, plastic seat and frame finish color codes (e.g., 9050-GRN75-CHRM).
- To order task chairs with four legs, uphoistered seat and back pads, specify the model number, plastic seat, upholstery and frame finish color codes (e.g., 9050P-BLU51-BLU204-CHRM).
- To order task and lab stools with bases, specify the model number, plastic seat, frame and base color codes (e.g., 9260GCLS-BLU51-BLK01).
- To order task and lab stools with bases, upholstered seat and back pads, specify the model number, plastic seat, upholstery, frame and base color codes (e.g., 9260PGC BLU51-BLU204-BLK01).
- To order combo units, specify the model number, plastic seat, top and frame finish color codes (e.g., 9400BR-BLU40-MPL385CLR-CHRM).
- Glide Options:
- Felt-Base Glides Add "FG" to model no. (e.g. 9018FG)
- Steel-Base Glides Add "SG" to model no. (e.g. 9018SG)
- Sure Edge Finish Option: Add 15% to the base model no. (Example: If the model 9400BR list price is \$365.00, then the price for model 9400BRAE with the Sure Edge Finish will be \$420.00 (rounded to the peacest dollar)



CLASSROOM	l FUI	RNIT	URE						SOLD IN F	FULL CARTONS	SONLY	
				List Price	e (Tailgate Net Price) Ur							
	Quick	Classroom		F.O.B.	\$0-	\$1,001-	\$4,001-	\$15,001-	\$40,001-	\$100,001-	Per	
Model No.	Ship	Basics	Description	Warehouse	\$1,000	\$4,000	\$15,000	\$40,000	\$100,000	\$250,000	Ctn.	

### ANALOGY™ SERIES - 4-Leg Stack Chairs

Tubular steel frame and ergonomically contoured polypropylene shell. Optional configurations include a bookrack, extra-large shell, ganging device, seat and back pads for 18" seat height only, and a flame retardant additive. The flame retardant additive has been tested and meet the acceptance criteria of California TB-133. Compliance with 527 CMR, Section 29 requires regulated seating (including molded seating) to meet the flammability test criteria of California TB-133. Nylon-base swivel glides. Optional steel-base and felt-base glides are available. Metal surfaces are available chromed or with a powder coat finish.





AN12			12" seat height.	137.00	47.95	46.58	41.79	39.73	38.36	36.44	5
AN14	/	1	14" seat height.	137.00	47.95	46.58	41.79	39.73	38.36	36.44	5
	pg. 3	pg. 18									
AN16	/	1	16" seat height.	158.00	55.30	53.72	48.19	45.82	44.24	42.03	5
	pg. 3	pg. 18									
AN18	/	/	18" seat height.	179.00	62.65	60.86	54.60	51.91	50.12	47.61	4
	pg. 3	pg. 18									

#### **Optional Configurations** - Available with a 6 - 8 weeks lead time unless stated otherwise.

Bookrack - Add "BR" to model no. (e.g., AN18BR). Available on 18" seat height chairs only.	30.00	10.50	10.20	9.15	8.70	8.40	7.98	
Extra-Large Seat - Add "EL" to model no. (e.g., AN18EL). Available on 18" seat height chairs only.	25.00	8.75	8.50	7.63	7.25	7.00	6.65	
Padded Seat - Add "P" to model no. (e.g., AN18ELP). Available only on model AN18EL.	+ 75.00	26.25	25.50	22.88	21.75	21.00	19.95	
Flame Retardant Additive - Add "FR" to model no. (e.g., AN18FR)	40.00	14.00	13.60	12.20	11.60	11.20	10.64	

# ANALOGY™ SERIES - 4-Leg Stack Chairs with Civitas Frame

Tubular steel frame and ergonomically contoured polypropylene shell. Optional configurations include twin-wheel, locking swivel casters. Nylon-base swivel glides. Optional steel-base and felt-base glides are available. Metal surfaces are available chromed or with a powder coat finish.



CA18EL			18" seat height, extra large shell, Civitas leg frame.	179.00	62.65	60.86	54.60	51.91	50.12	47.61	4
Optional Configuration	1 <b>S</b> - Availab	le with a 6 -	8 weeks lead time unless stated otherwise.								

Casters - Add "C" to model no. (e.g., CA18ELC). 50.00 17.50 17.00 15.25 14.50 14.00 13.30 

ANALOGY™ SERVICE COMM (Chaire) A Low Chaire)

# ANALOGY™ SERIES - C2M (Choose To Move Chairs) 4-Leg Chairs

Tubular steel frame and ergonomically contoured polypropylene shell. While the chair is in active mode, you can move from side-to-side or back-and-forth, letting students shift and adjust to their most comfortable position. When general seating is more appropriate, a simple twist transforms the chair into an ergonomic, fixed position. Nylon-base swivel glides. Standard with Graphite glide sleeves only. Metal surfaces are available chromed.



ANC2M15			15" seat height.	286.00	100.10	97.24	87.23	82.94	80.08	76.08	1
ANC2M18		1	18" seat height.	325.00	113.75	110.50	99.13	94.25	91.00	86.45	1
		pg. 18									
Optional Configuration	ntional Configurations - Available with a 6 - 8 weeks lead time unless stated otherwise.										
Extra-Large Seat - Add "EL" to m	odel no. (e.g.	, ANC2M18	EL). Available on 18" seat height chairs only.	+ 25.00	8.75	8.50	7.63	7.25	7.00	6.65	

#### ANALOGY™ SERIES - Cantilever Chairs

Tubular steel frame and ergonomically contoured polypropylene shell. Optional configurations include a bookrack for 16" and 18" seat height only, an extra-large shell, and a flame retardant additive. The flame retardant additive has been tested and meet the acceptance criteria of California TB-133. Compliance with 527 CMR, Section 29 requires regulated seating (including molded seating) to meet the flammability test criteria of California TB-133. Four nylon, swiveling, self-leveling nylon-base glides, two of which cover the ends of the frame tubes. Optional swiveling, self-leveling steel-base and felt-base glides are available. Metal surfaces are available chromed or with a powder coat finish. Standard with Graphite color glides only.



ANCANT14			13%" seat height.	147.00	51.45	49.98	44.84	42.63	41.16	39.10	2
ANCANT16			16" seat height.	168.00	58.80	57.12	51.24	48.72	47.04	44.69	2
ANCANT18			17¹5%" seat height.	189.00	66.15	64.26	57.65	54.81	52.92	50.27	2
Optional Configurations - Available with a 6 - 8 weeks lead time unless stated otherwise.											
Bookrack - Add "BR" to model no. (e.g., ANCANT16BR). Available on 16" and 18" seat height chairs only. 30.00 10.50 10.20 9.15 8.70 8.40 7.98											
Extra-Large Seat - Add "EL" to r	xtra-Large Seat - Add "EL" to model no. (e.g., ANCANT18EL). Available on 18" seat height chairs only.					8.50	7.63	7.25	7.00	6.65	
Flame Retardant Additive - Add	Flame Retardant Additive - Add "FR" to model no. (e.g., ANCANT18FR)				14 00	13 60	12 20	11 60	11 20	10.64	

Analogy Series continued on page 44.

CLASSROOM	I FUF	RNIT	URE						SOLD IN F	ULL CARTONS	SONLY
				List Price	(Tailgate Net Price)						Units
	Quick	Classroom		F.O.B.	\$0-	\$1,001-	\$4,001-	\$15,001-	\$40,001-	\$100,001-	Per
Model No.	Ship	Basics	Description	Warehouse	\$1,000	\$4,000	\$15,000	\$40,000	\$100,000	\$250,000	Ctn.

#### ANALOGY™ SERIES - Floor Rocker

Ergonomically contoured polypropylene shell with a color-coordinated base. The base is covered with a non-marring black foam padded cushion for a smooth rock. Rockers provide a gentle back-and-forth motion and encourage healthy sitting. Approximate seat height is 5".

ANFLROCK15		K - 4th Grade. Overall dimensions: 16"W x 21"D x 17½"H	158.00	55.30	53.72	48.19	45.82	44.24	42.03	1
ANFLROCK18		5th Grade and up. Overall dimensions: 16"W x 22"D x 19"H	179.00	62.65	60.86	54.60	51.91	50.12	47.61	1

#### ANALOGY™ SERIES - Rocking Chairs

Tubular steel frame, ergonomically contoured polypropylene shell with color-coordinated glides. Four nylon glides, two of which cover the ends of the frame tubes. Recommended for use on carpeted surfaces only; however, an optional factory installed felt strip on the bottom of each leg is available for flooring applications where a felt contact surface is appropriate. This model also has optional rear bump glides designed for environments where limited motion may be desired, such as areas for children with severe sensory integration problems or Autism. Models with the optional rear bump glides come standard with Graphite color glides. Optional configurations include an extra-large shell and a flame retardant additive. The flame retardant additive has been tested and meet the acceptance criteria of California TB-133. Compliance with 527 CMR, Section 29 requires regulated seating (including molded seating) to meet the flammability test criteria of California TB-133. Metal surfaces are available chromed.

ANROCK14			12%" seat height.	164.00	57.40	55.76	50.02	47.56	45.92	43.62	2
ANROCK16			14%" seat height.	171.00	59.85	58.14	52.16	49.59	47.88	45.49	2
ANROCK18			17% " seat height.	195.00	68.25	66.30	59.48	56.55	54.60	51.87	2
Optional Configuration	Optional Configurations - Available with a 6 - 8 weeks lead time unless stated otherwise.										
Extra-Large Seat - Add "EL" to m	odel no. (e.g.,	ANROCK1	8EL). Available on 18" seat height chairs only.	25.00	8.75	8.50	7.63	7.25	7.00	6.65	
Flame Retardant Additive - Add	Flame Retardant Additive - Add "FR" to model no. (e.g., ANROCK18FR)			40.00	14.00	13.60	12.20	11.60	11.20	10.64	

#### ANALOGY™ SERIES - R2M (Room to Move) Mobile Task Chairs

Ergonomically contoured polypropylene shell, a pneumatic cylinder. Chair moves with you to help activate your best sitting position. With an ergonomic seat secured by four air coils that flex and compress as you move, the chair provides controlled movement in all directions from front-to-back, side-to-side and in-between. Chair swivels 360°. Pedestal base has a five-prong construction. Five 2" diameter, dual-wheel, hooded swivel casters. The flame retardant additive has been tested and meet the acceptance criteria of California TB-133. Compliance with 527 CMR, Section 29 requires regulated seating (including molded seating) to meet the flammability test criteria of California TB-133. Optional 5-pack of fixed glides and 5-pack of soft-wheel casters are available.

ANR2MTASK18			16" -19" seat height.	510.00	178.50	173.40	155.55	147.90	142.80	135.66	1
UGLIDE			Optional Fixed Glides (5 pack).	50.00	17.50	17.00	15.25	14.50	14.00	13.30	1
U9024CAST			Optional Soft-Wheel Casters (5 pack).	75.00	26.25	25.50	22.88	21.75	21.00	19.95	1
Optional Configuration	Optional Configurations - Available with a 6 - 8 weeks lead time unless stated otherwise.										
Extra-Large Seat - Add "EL" to me	ktra-Large Seat - Add "EL" to model no. (e.g., ANR2MTASK18EL). Available on 18" seat height chairs o					8.50	7.63	7.25	7.00	6.65	

#### ANALOGY™ SERIES - Mobile Task Chairs

Ergonomically contoured polypropylene shell, a pneumatic cylinder. Chair swivels 360°. Pedestal base has a five-prong construction. Five 2" diameter, dual-wheel, hooded swivel casters. Optional configurations include an extra-large shell and a flame retardant additive. The flame retardant additive has been tested and meet the acceptance criteria of California TB-133. Compliance with 527 CMR, Section 29 requires regulated seating (including molded seating) to meet the flammability test criteria of California TB-133. Optional 5-pack of fixed glides and 5-pack of soft-wheel casters are available.

• •		•	•								
ANTASK16			12½" to 15½" seat height.	413.00	144.55	140.42	125.97	119.77	115.64	109.86	1
ANTASK18		<b>√</b> pg. 18	15"1/6" to 20"1/52" seat height.	470.00	164.50	159.80	143.35	136.30	131.60	125.02	1
UGLIDE			Optional Fixed Glides (5 pack).	50.00	17.50	17.00	15.25	14.50	14.00	13.30	1
U9024CAST			Optional Soft-Wheel Casters (5 pack).	75.00	26.25	25.50	22.88	21.75	21.00	19.95	1
Optional Configuration	<b>IS</b> - Availabi	le with a 6 -	8 weeks lead time unless stated otherwise.								
Extra-Large Seat - Add "EL" to mo	odel no. (e.g.	., ANTASK18	BEL). Available on model ANTASK18 only.	25.00	8.75	8.50	7.63	7.25	7.00	6.65	
Padded Seat - Add "P" to model	no. (e.g., AN	TASK18ELP)	). Available only on model ANTASK18EL.	+ 75.00	26.25	25.50	22.88	21.75	21.00	19.95	
Flame Retardant Additive - Add "FR" to model no. (e.g., ANTASK18FR)			ANTASK18FR)	40.00	14.00	13.60	12.20	11.60	11.20	10.64	

# ANALOGY™ SERIES - Lab Stools

Ergonomically contoured polypropylene shell, a pneumatic cylinder. Chair swivels 360°. Pedestal base has a five-prong construction. Adjustable 18" diameter Chrome footring. Five 2" diameter, dual-wheel, hooded swivel casters. Seat height adjusts from 19%" to 261%", the footring is adjustable from 8%" to 14½". The overall height is adjustable from 33%" to 40%". Optional configurations include an extra-large shell and a flame retardant additive. The flame retardant additive has been tested and meet the acceptance criteria of California TB-133. Compliance with 527 CMR, Section 29 requires regulated seating (including molded seating) to meet the flammability test criteria of California TB-133. Optional 5-pack of fixed glides and 5-pack of soft-wheel casters are available.

3,												
ANLAB			Lab stool.	549.00	192.15	186.66	167.45	159.21	153.72	146.03	2	
UGLIDE			Optional Fixed Glides (5 pack).	50.00	17.50	17.00	15.25	14.50	14.00	13.30	1	
U9024CAST			Optional Soft-Wheel Casters (5 pack).	75.00	26.25	25.50	22.88	21.75	21.00	19.95	1	
Optional Configuration	Optional Configurations - Available with a 6 - 8 weeks lead time unless stated otherwise.											
Extra-Large Seat - Add "EL" to model no. (e.g., ANLABEL).				25.00	8.75	8.50	7.63	7.25	7.00	6.65		
Flame Retardant Additive - Add "FR" to model no. (e.g., ANLABFR) (Min. order -100).		40.00	14.00	13.60	12.20	11.60	11.20	10.64				





CLASSROOM	l FUI	RNIT	URE						SOLD IN F	FULL CARTONS	SONLY
				List Price	(Tailgate Net Price)						Units
	Quick	Classroom		F.O.B.	\$0-	\$1,001-	\$4,001-	\$15,001-	\$40,001-	\$100,001-	Per
Model No.	Ship	Basics	Description	Warehouse	\$1,000	\$4,000	\$15,000	\$40,000	\$100,000	\$250,000	Ctn.

### ANALOGY™ SERIES - Chair Desks (193/8" x 253/8" Top)

Tubular steel frame and ergonomically contoured polypropylene shell. Models are available a particleboard-core high-pressure laminate work surface with beveled and lacquer-sealed edges. Optional configurations include an extra-large shell, a left-handed work surface, an FRW™ hard plastic work surface, and work surfaces with a urethane-based Sure Edge® finish. Available right-handed or left-handed, and with or without a steel-rod bookrack and backpack hanger. Nylon-base swivel glides. Optional steel-base and felt-base glides are available. Metal surfaces are available chromed or with a powder coat finish. Seat height is 18". Overall dimensions: 36½"D x 25¾"H.



ANC1		Laminate top, bookrack, right-handed.	572.00	200.20	194.48	174.46	165.88	160.16	152.15	2		
ANC2		Laminate top, bookrack, backpack hanger, right-handed.	593.00	207.55	201.62	180.87	171.97	166.04	157.74	2		
ANC3		Laminate top, no bookrack, right-handed.	541.00	189.35	183.94	165.01	156.89	151.48	143.91	2		
ANC4		Laminate top, no bookrack, backpack hanger, right-handed.	562.00	196.70	191.08	171.41	162.98	157.36	149.49	2		
Optional Configuration	<b>15</b> - Available with a 6	- 8 weeks lead time unless stated otherwise.										
Extra-Large Seat - Add "EL" to me	odel no. (e.g., ANCEL1).		25.00	8.75	8.50	7.63	7.25	7.00	6.65			
Hard Plastic Top - Add "M" to mo	Hard Plastic Top - Add "M" to model no. (e.g., ANC1M).				20.40	18.30	17.40	16.80	15.96			
Left-Handed - Add "LH" to mode	eft-Handed - Add "LH" to model no. (e.g., ANC1LH).			No Upcharge								
Sure Edge Finish - Add "AE" to n	nodel no. (e.g., ANC1AE	).	Add 15% to t	he base model	no. See How to	Order for more	info.					

# ANALOGY™ SERIES - Chair Desks (19¾" x 25¾" Top) with Civitas Frame

Tubular steel frame and ergonomically contoured polypropylene shell. Models are available a particleboard-core high-pressure laminate work surface with beveled and lacquer-sealed edges. Optional configurations include an extra-large shell, a left-handed work surface, an FRW™ hard plastic work surface, and work surfaces with a urethane-based Sure Edge® finish. Available right-handed or left-handed, and with or without a steel-rod bookrack and backpack hanger. Nylon-base swivel glides. Optional steel-base and felt-base glides are available. Metal surfaces are available chromed or with a powder coat finish. Seat height is 18".



height is 18".												
CCA1		Laminate top, bookrack, right-handed.	516.00	180.60	175.44	157.38	149.64	144.48	137.26	2		
CCA2		Laminate top, bookrack, backpack hanger, right-handed.	537.00	187.95	182.58	163.79	155.73	150.36	142.84	2		
CCA3		Laminate top, no bookrack, right-handed.	484.00	169.40	164.56	147.62	140.36	135.52	128.74	2		
CCA4		Laminate top, no bookrack, backpack hanger, right-handed.	505.00	176.75	171.70	154.03	146.45	141.40	134.33	2		
Optional Configuration	<b>1S</b> - Available with a	6 - 8 weeks lead time unless stated otherwise.										
Extra-Large Seat - Add "EL" to me	odel no. (e.g., CCA1E	.).	25.00	8.75	8.50	7.63	7.25	7.00	6.65			
Hard Plastic Top - Add "M" to mo	odel no. (e.g., CCA1N	).	60.00	21.00	20.40	18.30	17.40	16.80	15.96			
Left-Handed - Add "LH" to mode	eft-Handed - Add "LH" to model no. (e.g., CCA1LH).											
Sure Edge Finish - Add "AE" to n	e Edge Finish - Add "AE" to model no. (e.g., CCA1AE).			Add 15% to the base model no. See How to Order for more info.								

## ANALOGY™ SERIES - Sled-Based Chair Desks (19%" x 25%" Top)

Tubular steel frame and ergonomically contoured polypropylene shell. A convenient double-entry configuration allows easy seat access from either side of the unit. Models are available a particleboard-core high-pressure laminate work surface with beveled and lacquer-sealed edges. Optional configurations include an extra-large shell, an FRW™hard plastic work surface, and work surfaces with a urethane-based Sure Edge® finish. Available with or without a steel-rod bookrack and backpack hanger. Four snap-on nylon glides. Metal surfaces are available chromed. Seat height is 18½". 39½"D x 25½"W x 33³½"H. Body Clearance: 16⁵½".



											_
ANS1			Laminate top, bookrack.	609.00	213.15	207.06	185.75	176.61	170.52	161.99	1
ANS2			Laminate top, bookrack, backpack hanger.	630.00	220.50	214.20	192.15	182.70	176.40	167.58	1
ANS3			Laminate top, no bookrack.	578.00	202.30	196.52	176.29	167.62	161.84	153.75	1
ANS4			Laminate top, no bookrack, backpack hanger.	599.00	209.65	203.66	182.70	173.71	167.72	159.33	1
Optional Configuration	Optional Configurations - Available with a 6 - 8 weeks lead time unless stated otherwise.										
Extra-Large Seat - Add "EL" to me	odel no. (e.g	., ANS1EL).		25.00	8.75	8.50	7.63	7.25	7.00	6.65	
Hard Plastic Top - Add "M" to model no. (e.g., ANS1M).			60.00	21.00	20.40	18.30	17.40	16.80	15.96		
Sure Edge Finish - Add "AE" to n	ure Edge Finish - Add "AE" to model no. (e.g., ANS1AE).		Add 15% to ti	ne base model	no. See How to	Order for more	info.				

Analogy Series continued on page 46.

CLASSROOM	I FUI	RNIT	URE						SOLD IN F	ULL CARTONS	S ONLY	
				List Price	(Tailgate Net Price)							
	Quick	Classroom		F.O.B.	\$0-	\$1,001-	\$4,001-	\$15,001-	\$40,001-	\$100,001-	Per	
Model No.	Ship	Basics	Description	Warehouse	\$1,000	\$4,000	\$15,000	\$40,000	\$100,000	\$250,000	Ctn.	

# ANALOGY™ SERIES - Articulating Tablet Arm Chair Desks (21¼" x 15" x 10%" Top)

Tubular steel frame and ergonomically contoured polypropylene shell. Models are available a particleboard-core high-pressure laminate work surface with beveled and lacquer-sealed edges. Optional configurations include an extra-large shell and a left-handed work surface. Nylon-base swivel glides. Optional steel-base and felt-base glides are available. Standard with Graphite glide sleeves only. Metal surfaces are available chromed or with a powder coat finish. Seat height is 18". Overall dimensions: 28"/w"D x 22%"W x 32%"H. Body Clearance: 16½".

· · · · · · · · · · · · · · · · · · ·												
ANT1			Laminate top, bookrack, right-handed.	526.00	184.10	178.84	160.43	152.54	147.28	139.92	1	
Optional Configurations - Available with a 6 - 8 weeks lead time unless stated otherwise.												
Extra-Large Seat - Add "EL" to model no. (e.g., ANTEL1).         25.00         8.75         8.50         7.63         7.25         7.00									7.00	6.65		
Left-Handed - Add "LH" to model no. (e.g., ANT1LH).		No Upcharge										

# ANALOGY™ SERIES - Fixed Tablet Arm Chair Desks (21¾" x 22¼" x 7¼" Top)

Tubular steel frame and ergonomically contoured polypropylene shell. Models are available a particleboard-core high-pressure laminate work surface with beveled and lacquer-sealed edges. Optional configurations include an extra-large shell and a left-handed work surface. Nylon-base swivel glides. Optional steel-base and felt-base glides are available. Standard with Graphite glide sleeves only. Metal surfaces are available chromed or with a powder coat finish. Seat height is 18". Overall dimensions: 32½"D x 22"W x 31%"H. Body Clearance: 16".

ANTF1			Laminate top, bookrack, right-handed.	526.00	184.10	178.84	160.43	152.54	147.28	139.92	1
Optional Configurations - Available with a 6 - 8 weeks lead time unless stated otherwise.											
Extra-Large Seat - Add "EL" to mo	odel no. (e.g	, ANTFEL1).		25.00	8.75	8.50	7.63	7.25	7.00	6.65	
Left-Handed - Add "LH" to mode		No Upcharge									

# ANALOGY™ SERIES - Chair Desks (32½" x 19¾" Top) Collaborative Learning Top

Tubular steel frame and ergonomically contoured polypropylene shell. Tops are hexagon-shaped to support collaborative grouping of desks. Models are available with a particleboard-core high-pressure laminate work surface with beveled and lacquer-sealed edges. Optional configurations include a cup holder, an extra-large shell, an FRW™ hard plastic work surface, a left-handed work surface, and work surfaces with a urethane-based Sure Edge® finish. Available with or without a steel-rod bookrack and backpack hanger.

Nylon-base swivel glides. Optional steel-base and felt-base glides are available. Standard with Graphite glide sleeves only. Metal surfaces are available chromed or with a powder coat finish. Seat height is 17%". Overall dimensions: 34% "D x 22"W x 31% "H. Body Clearance: 16%".



ANC1CT		Laminate top, bookrack, right-handed.	635.00	222.25	215.90	193.68	184.15	177.80	168.91	2		
ANC2CT		Laminate top, bookrack, backpack hanger, right-handed.	656.00	229.60	223.04	200.08	190.24	183.68	174.50	2		
ANC3CT		Laminate top, no bookrack, right-handed.	604.00	211.40	205.36	184.22	175.16	169.12	160.66	2		
ANC4CT		Laminate top, no bookrack, backpack hanger, right-handed.	625.00	218.75	212.50	190.63	181.25	175.00	166.25	2		
Optional Configuration	<b>ns</b> - Available with a 6	- 8 weeks lead time unless stated otherwise.										
Cup Holder - Add "C" to model	no. (e.g., ANC1CTC).		45.00	15.75	15.30	13.73	13.05	12.60	11.97			
Extra-Large Seat - Add "EL" to m	nodel no. (e.g., ANCEL1C	т).	25.00	8.75	8.50	7.63	7.25	7.00	6.65			
Hard Plastic Top - Add "M" to m	odel no. (e.g., ANC1CTM	).	60.00	21.00	20.40	18.30	17.40	16.80	15.96			
Left-Handed - Add "LH" to mod	Left-Handed - Add "LH" to model no. (e.g., ANC1LHCT).											
Sure Edge Finish - Add "AE" to I	Sure Edge Finish - Add "AE" to model no. (e.g., ANC1CTAE).				no. See How to	Order for more	e info.					

#### ANALOGY™ SERIES - Agile Combo Units (193/8" x 253/8" Top)

Tubular steel frame, ergonomically contoured polypropylene shell, twin-wheel soft caster on each front leg for enhanced mobility and a compression-brake ("sit-lock") feature. Models are available with a particleboard-core high-pressure laminate work surface with beveled and lacquer-sealed edges. Optional configurations include an extra-large shell, an FRW™ hard plastic work surface, a left-handed work surface, and work surfaces with a urethane-based Sure Edge® finish. Available with or without a steel-rod bookrack and backpack hanger. Each rear leg shall have a rubber-base swivel glide. Metal surfaces are available chromed or with a powder coat finish. Seat height is 17%". 36%"D x 25%"W x 31%"H. Body Clearance: 16½".



ACA1			Laminate top, bookrack, right-handed.	393.00	137.55	133.62	119.87	113.97	110.04	104.54	2	
ACA2			Laminate top, bookrack, backpack hanger, right-handed.	413.00	144.55	140.42	125.97	119.77	115.64	109.86	2	
ACA3			Laminate top, no bookrack, right-handed.	363.00	127.05	123.42	110.72	105.27	101.64	96.56	2	
ACA4			Laminate top, no bookrack, backpack hanger, right-handed.	383.00	134.05	130.22	116.82	111.07	107.24	101.88	2	
Optional Configurations - Available with a 6 - 8 weeks lead time unless stated otherwise.												
Extra-Large Seat - Add "EL" to m	odel no. (e.g.,	, ACAEL1).		25.00	8.75	8.50	7.63	7.25	7.00	6.65		
Hard Plastic Top - Add "M" to mo	Hard Plastic Top - Add "M" to model no. (e.g., ACA1M).			60.00	21.00	20.40	18.30	17.40	16.80	15.96		
Left:Handed - Add "LH" to model no. (e.g., ACA1LH).			No Upcharge									
Sure Edge Finish - Add "AE" to n	ure Edge Finish - Add "AE" to model no. (e.g., ACA1AE).				Add 15% to the base model no. See How to Order for more info.							

CLASSROOM	l FUI	RNIT	URE						SOLD IN F	FULL CARTONS	SONLY	
				List Price	(Tailgate Net Price)							
	Quick	Classroom		F.O.B.	\$0-	\$1,001-	\$4,001-	\$15,001-	\$40,001-	\$100,001-	Per	
Model No.	Ship	Basics	Description	Warehouse	\$1,000	\$4,000	\$15,000	\$40,000	\$100,000	\$250,000	Ctn.	

# ANALOGY™ SERIES - Agile Combo Units (197/8" x 321/2" Top) Collaborative Learning Top

Tubular steel frame, ergonomically contoured polypropylene shell, twin-wheel soft caster on each front leg for enhanced mobility and a compression-brake ("sit-lock") feature. Work surface is hexagon-shaped to support collaborative grouping of desks. Models are available with a particleboard-core high-pressure laminate work surface with beveled and lacquer-sealed edges. Optional configurations include a cup holder, an extra-large shell, an FRW™ hard plastic work surface, a left-handed work surface, and work surfaces with a urethane-based Sure Edge® finish. Available with or without a steel-rod bookrack and backpack hanger. Each rear leg shall have a rubber-base swivel glide. Metal surfaces are available chromed or with a powder coat finish. Seat height is 17½".



		•								
ACA1CT		Laminate top, bookrack, right-handed.	453.00	158.55	154.02	138.17	131.37	126.84	120.50	2
ACA2CT		Laminate top, bookrack, backpack hanger, right-handed.	473.00	165.55	160.82	144.27	137.17	132.44	125.82	2
ACA3CT		Laminate top, no bookrack, right-handed.	423.00	148.05	143.82	129.02	122.67	118.44	112.52	2
ACA4CT		Laminate top, no bookrack, backpack hanger, right-handed.	443.00	155.05	150.62	135.12	128.47	124.04	117.84	2
Optional Configurations - Available with a 6 - 8 weeks lead time unless stated otherwise.										
Cup Holder - Add "C" to model r	no. (e.g., ACA1CTC).		45.00	15.75	15.30	13.73	13.05	12.60	11.97	
Extra-Large Seat - Add "EL" to m	odel no. (e.g., ACA	EL1CT).	25.00	8.75	8.50	7.63	7.25	7.00	6.65	
Hard Plastic Top - Add "M" to model no. (e.g., ACA1CTM).				21.00	20.40	18.30	17.40	16.80	15.96	
Left-Handed - Add "LH" to model no. (e.g., ACA1LHCT).			No Upcharge							
Sure Edge Finish - Add "AE" to model no. (e.g., ACA1CTAE).			Add 15% to the base model no. See How to Order for more info.							

## ANALOGY™ SERIES - Agile Combo Units with Civitas frame (32½"W x 19¾"D Top)

Tubular steel frame, ergonomically contoured polypropylene shell, twin-wheel soft caster on each front leg for enhanced mobility and a compression-brake ("sit-lock") feature. Models are available with a particleboard-core high-pressure laminate work surface with beveled and lacquer-sealed edges. Optional configurations include an extra-large shell and an FRW™ hard plastic work surface. Available with or without a steel-rod bookrack and backpack hanger. Each rear leg shall have a rubber-base swivel glide. Metal surfaces are available chromed or with a powder coat finish. Seat height is 17½".



		<b>J</b>							3		
ACCA1CT			Laminate top, bookrack, right-handed.	414.00	144.90	140.76	126.27	120.06	115.92	110.12	2
ACCA2CT			Laminate top, bookrack, backpack hanger, right-handed.	434.00	151.90	147.56	132.37	125.86	121.52	115.44	2
ACCA3CT			Laminate top, no bookrack, right-handed.	384.00	134.40	130.56	117.12	111.36	107.52	102.14	2
ACCA4CT			Laminate top, no bookrack, backpack hanger, right-handed.	404.00	141.40	137.36	123.22	117.16	113.12	107.46	2
Optional Configuration	<b>ns</b> - Availab	le with a 6	- 8 weeks lead time unless stated otherwise.		,				,		
Extra-Large Seat - Add "EL" to m	odel no. (e.g	., ACCAEL10	CT).	25.00	8.75	8.50	7.63	7.25	7.00	6.65	
Hard Plastic Top - Add "M" to model no. (e.g., ACCA1CTM).			60.00	21.00	20.40	18.30	17.40	16.80	15.96		
Left-Handed - Add "LH" to model no. (e.g., ACCA1LHCT).				No Upcharge							

#### **HOW TO ORDER:**

- Plastic, top and frame finish colors and color codes are listed on pages viii-ix.
- To order chairs, specify the model number, plastic seat and frame finish color codes (e.g., AN18-BLU51-CHRM).
- To order chairs with upholstered seat and back pads, specify the model number, plastic seat, upholstery and frame finish color codes (e.g., AN18P-BLU51-BLU204-CHRM).
- To order task and lab stools, specify the model number, plastic seat and base color codes (e.g., ANTASK18-BLU51-BLK01).
- To order combo units, specify the model number, plastic seat, top and frame finish color codes (e.g., ANC1-BLU51-MPL385CLR-CHRM).
- Glide Ontions
- Felt-Base Glides Add "FG" to model no. (e.g. AN18FG)
- Steel-Base Glides Add "SG" to model no. (e.g. AN18SG)
- Sure Edge Finish Option: Add 15% to the base model no. (Example: If the model CCA1 list price is \$365.00, then the price for model CCA1AE with the Sure Edge Finish will be \$420.00 (rounded to the nearest dollar).

CLASSROOM	1 FUI	RNIT	URE						SOLD IN F	FULL CARTONS	SONLY	
				List Price	(Tailgate Net Price)							
	Quick	Classroom		F.O.B.	\$0-	\$1,001-	\$4,001-	\$15,001-	\$40,001-	\$100,001-	Per	
Model No.	Ship	Basics	Description	Warehouse	\$1,000	\$4,000	\$15,000	\$40,000	\$100,000	\$250,000	Ctn.	

# CIVITAS™ SERIES - Agile Combo Units with Plywood Seats and Backs (32½ "W x 19% "D Top) Collaborative Learning Top

Tubular steel frame, two-piece plywood seat and back, twin-wheel soft caster on each front leg for enhanced mobility and a compression-brake ("sit-lock") feature. Models are available with a particleboard-core high-pressure laminate work surface with beveled and lacquer-sealed edges. Optional configurations include an FRW™ hard plastic work surface and a left-handed work surface. Available with or without a steel-rod bookrack and backpack hanger. Each rear leg shall have a rubber-base swivel glide. Metal surfaces are available chromed or with a powder coat finish. Seat height is 17½".



Steer To a book lack and backpack ranger. Lach real registration rave a range grave grave. Metal surface are available chromed or what a powder coat initial. Seat neight is 17/2.												
ACCW1CT		Laminate top, bookrack, right-handed.	954.00	333.90	324.36	290.97	276.66	267.12	253.76	2		
ACCW2CT		Laminate top, bookrack, backpack hanger, right-handed.	974.00	340.90	331.16	297.07	282.46	272.72	259.08	2		
ACCW3CT		Laminate top, no bookrack, right-handed.	924.00	323.40	314.16	281.82	267.96	258.72	245.78	2		
ACCW4CT		Laminate top, no bookrack, backpack hanger, right-handed.	934.00	326.90	317.56	284.87	270.86	261.52	248.44	2		
Optional Configuration	<b>1S</b> - Available w	rith a 6 - 8 weeks lead time unless stated otherwise.										
Hard Plastic Top - Add "M" to model no. (e.g., ACCW1CTM).			60.00	21.00	20.40	18.30	17.40	16.80	15.96			
Left-Handed - Add "LH" to mode	No Upcharge											

#### **HOW TO ORDER:**

- Wood stain finishes, top and frame finish colors and color codes are listed on pages viii-ix.
- To order combo units, specify the model number, wood stain seat, top and frame finish color codes (e.g., ACCW1CT-RED19-MPL385CLR-CHRM).

# CIVITAS™ SERIES - Chair Desks with Plywood Seats and Backs (19¾" x 25¾" Top)

Tubular steel frame, two-piece plywood seat and back. Models are available with a particleboard-core high-pressure laminate work surface with beveled and lacquer-sealed edges. Optional configurations include an FRW™hard plastic work surface and a left-handed work surface. Available with or without a steel-rod bookrack and backpack hanger. Nylon-base swivel glides. Optional steel-base and felt-base glides are available. Metal surfaces are available chromed or with a powder coat finish. Seat height is 17¹³/₀".

CCW1		Laminate top, bookrack, right-handed.	933.00	326.55	317.22	284.57	270.57	261.24	248.18	2
CCW2		Laminate top, bookrack, backpack hanger, right-handed.	954.00	333.90	324.36	290.97	276.66	267.12	253.76	2
ссwз		Laminate top, no bookrack, right-handed.	902.00	315.70	306.68	275.11	261.58	252.56	239.93	2
CCW4		Laminate top, no bookrack, backpack hanger, right-handed.	923.00	323.05	313.82	281.52	267.67	258.44	245.52	2
Optional Configuration	<b>15</b> - Available with a 6	- 8 weeks lead time unless stated otherwise.								
Hard Plastic Top - Add "M" to model no. (e.g., CCW1M).			60.00	21.00	20.40	18.30	17.40	16.80	15.96	
Left-Handed - Add "LH" to mode	ft-Handed - Add "LH" to model no. (e.g., CCW1LH).		No Upcharge							

#### **HOW TO ORDER:**

- Wood stain finishes, top and frame finish colors and color codes are listed on pages viii-ix.
- To order combo units, specify the model number, wood stain seat, top and frame finish color codes (e.g., CCW1-RED19-MPL385CLR-CHRM).
- Glide Options:
- Felt-Base Glides Add "FG" to model no. (e.g. CCW1FG)
- Steel-Base Glides Add "SG" to model no. (e.g. CCW1SG)

# N2 SERIES - 4-Leg Stack Chairs

Tubular steel frame, one-piece molded polypropylene shell. Optional configurations include a bookrack, extra-large shell, and a ganging device for 18" seat height only. Nylon-base swivel glides. Optional steel-base and felt-base glides are available. Metal surfaces are available chromed or with a powder coat finish.



N212	<b>√</b> pg. 4	<b>√</b> pg. 19	12" seat height.	95.00	33.25	32.30	28.98	27.55	26.60	25.27	4
N214	<b>√</b> pg. 4	<b>√</b> pg. 19	14" seat height.	95.00	33.25	32.30	28.98	27.55	26.60	25.27	4
N216	<b>√</b> pg. 4	<b>/</b> pg. 19	16" seat height.	108.00	37.80	36.72	32.94	31.32	30.24	28.73	4
N218	<b>√</b> pg. 4	<b>√</b> pg. 19	18" seat height.	113.00	39.55	38.42	34.47	32.77	31.64	30.06	4

<b>Optional Configurations</b> - Available with a 6 - 8 weeks lead time unless stated otherwise.								
Bookrack - Add "BR" to model no. (e.g., N218BR). (For 18" seat height only)	30.00	10.50	10.20	9.15	8.70	8.40	7.98	
Extra-Large Seat - Add "EL" to model no. (e.g., N218EL). (Only available on 18" seat height)	25.00	8.75	8.50	7.63	7.25	7.00	6.65	
Ganging Device - Add "G" to model no. (e.g., N218G) (For 18" seat height only. (Min. order -100).	23.00	8.05	7.82	7.02	6.67	6.44	6.12	

CLASSROOM	I FUI	RNIT	URE						SOLD IN F	ULL CARTONS	SONLY
				List Price			(Tailgate I	Net Price)			Units
	Quick	Classroom		F.O.B.	\$0-	\$1,001-	\$4,001-	\$15,001-	\$40,001-	\$100,001-	Per
Model No.	Ship	Basics	Description	Warehouse	\$1,000	\$4,000	\$15,000	\$40,000	\$100,000	\$250,000	Ctn.

#### **N2 SERIES - Mobile Task Chairs**

Tubular steel legs, one-piece, molded polypropylene shell, four 2" dual-wheel swivel casters. Optional configurations include an extra-large shell. An optional 4-pack of soft-wheel casters is available. Metal surfaces are available chromed or with a powder coat finish. For use on both carpeted and non-carpeted floors.



N250			18" seat height.	166.00	58.10	56.44	50.63	48.14	46.48	44.16	2
U9050CAST			Optional Soft-Wheel Casters (4 pack)	75.00	26.25	25.50	22.88	21.75	21.00	19.95	1
Optional Configuration	Optional Configurations - Available with a 6 - 8 weeks lead time unless stated otherwise.										
Extra-Large Seat - Add "EL" to model no. (e.g., N250EL).			25.00	8.75	8.50	7.63	7.25	7.00	6.65		

# N2 SERIES - Mobile Task Chairs (Adjustable-Height)

One-piece molded polypropylene shell, a pneumatic cylinder. Chair swivels 360°. Pedestal base has a five-prong construction. Five 2" diameter, dual-wheel, hooded swivel casters. Optional configurations include an extra-large shell. Optional 5-pack of fixed glides and 5-pack of soft-wheel casters are available.



Extra-Large Seat - Add "FI" to me	25.00	8 75	8 50	7.63	7.25	7.00	6.65			
Optional Configurations - Available with a 6 - 8 weeks lead time unless stated otherwise.										
U9024CAST		Optional Soft-Wheel Casters (5 pack).	75.00	26.25	25.50	22.88	21.75	21.00	19.95	1
UGLIDE		Optional Fixed Glides (5 pack).	50.00	17.50	17.00	15.25	14.50	14.00	13.30	1
N260GC		18¾2" to 22½" seat height.	413.00	144.55	140.42	125.97	119.77	115.64	109.86	1

#### **N2 SERIES - Lab Stools**

One-piece molded polypropylene shell, a pneumatic cylinder. Chair swivels 360°. Pedestal base has a five-prong construction. Adjustable 18" diameter Chrome footring. Five 2" diameter, dual-wheel, hooded swivel casters. Optional configurations include an extra-large shell. Optional 5-pack of fixed glides and 5-pack of soft-wheel casters are available.



Optional Configuration	<b>1S</b> - Available	with a 6	- 8 weeks lead time unless stated otherwise.								
U9024CAST			Optional Soft-Wheel Casters (5 pack).	75.00	26.25	25.50	22.88	21.75	21.00	19.95	1
UGLIDE			Optional Fixed Glides (5 pack).	50.00	17.50	17.00	15.25	14.50	14.00	13.30	1
NZOUGCLS			22"/32" to 28"/32" seat neight.	491.00	1/1.85	100.94	149.70	142.39	137.48	130.61	'

Extra-Large Seat - Add "EL" to model no. (e.g., N260ELGCLS). 6.65

#### **N2 SERIES - Chair Desks**

Tubular steel frame, one-piece molded polypropylene shell. Models are available a particleboard-core high-pressure laminate work surface with beveled and lacquer-sealed edges. Optional configurations include an extra-large shell, an FRW<sup>™</sup> hard plastic work surface and a plywood-core high-pressure laminate work surface with beveled and lacquer-sealed edges. Available with or without a steel-rod bookrack. Nylon-base swivel glides. Optional steel-base and felt-base glides are available. Metal surfaces are available chromed or with a powder coat finish.

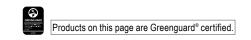


Optional Configuration	1 <b>S</b> - Availab	le with a 6	- 8 weeks lead time unless stated otherwise.								
N270BR			12" x 20" x 25" laminate top, bookrack.	349.00	122.15	118.66	106.45	101.21	97.72	92.83	2
N240NBR			18" x 24" hard plastic top, no bookrack.	258.00	90.30	87.72	78.69	74.82	72.24	68.63	2
N240BR			18" x 24" laminate top, bookrack.	366.00	128.10	124.44	111.63	106.14	102.48	97.36	2

Extra-Large Seat - Add "EL" to model no. (e.g., N270ELBR).	25.00	8.75	8.50	7.63	7.25	7.00	6.65	
Hard Plastic Top (18" x 24")- Add "M" to model no. (e.g., N240BRM).	50.00	17.50	17.00	15.25	14.50	14.00	13.30	
Hard Plastic Top (12" x 20" x 25") - Add "M" to model no. (e.g., N270BRM).	50.00	17.50	17.00	15.25	14.50	14.00	13.30	
Plywood Top (18" x 24")- Add "PL" to model no. (e.g., N240BRPL).	60.00	21.00	20.40	18.30	17.40	16.80	15.96	

#### **HOW TO ORDER:**

- Plastic, top and frame finish colors and color codes are listed on pages viii-ix.
- To order chairs, specify the model number, plastic seat and frame finish color codes (e.g., N218-BLU51-CHRM).
- To order task and lab stools, specify the model number, plastic seat and base color codes (e.g., N260GC-BLU51-BLK01).
- To order combo units, specify the model number, plastic seat, top and frame finish color codes (e.g., N240BR-BLU51-MPL385CLR-CHRM).
- Glide Options:
- Felt-Base Glides Add "FG" to model no. (e.g. N240BRFG)
- Steel-Base Glides Add "SG" to model no. (e.g. N240BRSG)



CLASSROOM	l FUF	RNIT	URE						SOLD IN F	FULL CARTONS	S ONLY
				List Price			(Tailgate I	Net Price)			Units
	Quick	Classroom		F.O.B.	\$0-	\$1,001-	\$4,001-	\$15,001-	\$40,001-	\$100,001-	Per
Model No.	Ship	Basics	Description	Warehouse	\$1,000	\$4,000	\$15,000	\$40,000	\$100,000	\$250,000	Ctn.

# **METAPHOR® SERIES - 4-Leg Stack Chairs**

Tubular steel frame, one-piece molded polypropylene shell, nylon-base swivel glides. Available options include a bookrack and a ganging device for 18" seat height only. Optional steel-base, felt-base and rubberbase glides are available. Models designated with an "FR" have been tested and meet the acceptance criteria of California TB-133. Compliance with 527 CMR, Section 29 requires regulated seating (including molded seating) to meet the flammability test criteria of California TB-133. Metal surfaces are available chromed or with a powder coat finish.





	N912	<b>√</b> pg. 4	<b>√</b> pg. 19	12½" seat height.	137.00	47.95	46.58	41.79	39.73	38.36	36.44	5
١	N914	<b>√</b> pg. 4	<b>√</b> pg. 19	14½" seat height.	137.00	47.95	46.58	41.79	39.73	38.36	36.44	5
	N916	<b>√</b> pg. 4	<b>√</b> pg. 19	16½" seat height.	158.00	55.30	53.72	48.19	45.82	44.24	42.03	4
١	N918	<b>√</b> pg. 4	<b>√</b> pg. 19	18" seat height.	179.00	62.65	60.86	54.60	51.91	50.12	47.61	4

#### **Optional Configurations** - Available with a 6 - 8 weeks lead time unless stated otherwise.

Bookrack - Add "BR" to model no. (e.g., N918BR). (For 18" seat height only)	30.00	10.50	10.20	9.15	8.70	8.40	7.98	
Ganging Device - Add "G" to model no. (e.g., N918G) (For 18" seat height only. Min. order -100).	23.00	8.05	7.82	7.02	6.67	6.44	6.12	
Flame Retardant Additive - Add "FR" to model no. (e.g., N918FR)	40.00	14.00	13.60	12.20	11.60	11.20	10.64	

#### **METAPHOR® SERIES - Mobile Task Chairs**

One-piece molded polypropylene shell, a pneumatic cylinder. Chair swivels 360°. Pedestal base has a five-prong construction. Five 2" diameter, dual-wheel, hooded swivel casters. Optional configurations include a flame retardant additive. The flame retardant additive has been tested and meet the acceptance criteria of California TB-133. Compliance with 527 CMR, Section 29 requires regulated seating (including molded seating) to meet the flammability test criteria of California TB-133. Optional 5-pack of fixed glides and 5-pack of soft-wheel casters are available.





N9TASK16			13¾" to 16¾" seat height.	413.00	144.55	140.42	125.97	119.77	115.64	109.86	1
N9TASK18	1	1	15"-19%" seat height.	470.00	164.50	159.80	143.35	136.30	131.60	125.02	1
	pg. 4	pg. 19									
UGLIDE			Optional Fixed Glides (5 pack).	50.00	17.50	17.00	15.25	14.50	14.00	13.30	1
U9024CAST			Optional Soft-Wheel Casters (5 pack).	75.00	26.25	25.50	22.88	21.75	21.00	19.95	1
Ontional Configuration	e Availahi	la with a 6	Queaks land time uplace stated atherwise								

#### **Optional Configurations** - Available with a 6 - 8 weeks lead time unless stated otherwise.

	1				1	1		$\overline{}$
Flame Retardant Additive - Add "FR" to model no. (e.g., N9TASK18FR)	40.00	14.00	13.60	12.20	11.60	11.20	10.64	

#### **METAPHOR® SERIES - Lab Stools**

One-piece molded polypropylene shell, pneumatic cylinder. Chair swivels 360°. Pedestal base has a five-prong construction. Adjustable 18" diameter Chrome footring. Five 2" diameter, dual-wheel, hooded swivel casters. Seat height adjusts from 183/4" to 261/4"; the footring is adjustable from 8" to 14". The overall height is adjustable from 32" to 391/2". Optional configurations include a flame retardant additive. The flame retardant additive has been tested and meet the acceptance criteria of California TB-133. Compliance with 527 CMR, Section 29 requires regulated seating (including molded seating) to meet the flammability test criteria of California TB-133. Optional 5-pack of fixed glides and 5-pack of soft-wheel casters are available.



N9LAB		<b>√</b> pg. 19	Lab stool.	549.00	192.15	186.66	167.45	159.21	153.72	146.03	1
UCURE	+	pg. 15	Ontional Size of Cliday (French)	50.00	17.50	17.00	15.05	14.50	14.00	12.20	1
UGLIDE			Optional Fixed Glides (5 pack).	50.00	17.50	17.00	15.25	14.50	14.00	13.30	
U9024CAST			Optional Soft-Wheel Casters (5 pack).	75.00	26.25	25.50	22.88	21.75	21.00	19.95	1
Optional Configurations - Available with a 6 - 8 weeks lead time unless stated otherwise.											
Flame Retardant Additive - Add	FR" to mod	el no. (e.g., i	N9LABFR)	40.00	14.00	13.60	12.20	11.60	11.20	10.64	

# METAPHOR® SERIES - Articulating Tablet Arm Chair Desks (211/4" x 15%" Top)

Tubular steel frame, one-piece molded polypropylene shell. Models are available with a plywood-core high-pressure laminate work surface with beveled and lacquer-sealed edges. Optional configurations include a left-handed work surface. Nylon-base swivel glides. Optional steel-base and felt-base glides are available. Metal surfaces are available chromed or with a powder coat finish. Seat height is 17% ". Overall dimensions: 3213/32"D x 2217/32"W x 311/8"H. Body Clearance: 16".



50

				470.05					424 (7	
N918TA		Articulating tablet arm, no bookrack. Stacks	495.00	173.25	168.30	150.98	143.55	138.60	131.67	1
		five high.								

#### **Optional Configurations** - Available with a 6 - 8 weeks lead time unless stated otherwise.

Left-Handed - Add "LH" to model no. (e.g., N918TALH).	No Upcharge
Lett-Handed - Add LH to model no. (e.g., Ny 181ALH).	No Upcnarge

CLASSROOM	1 FUI	RNIT	URE						SOLD IN F	ULL CARTONS	SONLY
				List Price			(Tailgate I	Net Price)			Units
	Quick	Classroom		F.O.B.	\$0-	\$1,001-	\$4,001-	\$15,001-	\$40,001-	\$100,001-	Per
Model No.	Ship	Basics	Description	Warehouse	\$1,000	\$4,000	\$15,000	\$40,000	\$100,000	\$250,000	Ctn.

# METAPHOR® SERIES - Fixed Tablet Arm Chair Desks (21¾" x 22¼" x 7¼" Top)

Tubular steel frame, one-piece molded polypropylene shell. Models are available with a plywood-core high-pressure laminate work surface with beveled and lacquer-sealed edges. Optional configurations include a steel-rod bookrack. Nylon-base swivel glides. Optional steel-base and felt-base glides are available. Metal surfaces are available chromed or with a powder coat finish. Seat height is 17º%z". Overall dimensions: 32º½z "D x 22º½z "W x 31½"H. Body Clearance: 16".

N918TAF			Tablet arm, no bookrack.	495.00	173.25	168.30	150.98	143.55	138.60	131.67	1
Optional Configurations - Available with a 6 - 8 weeks lead time unless stated otherwise.											
Bookrack - Add "BR" to model no. (e.g., N918TAFBR). 30.00 10.50 10.20 9.15 8.70 8.40 7.98											

#### METAPHOR® SERIES - Chair Desks

Tubular steel frame, one-piece molded polypropylene shell. Models are available with a particleboard-core high-pressure laminate work surface with beveled and lacquer-sealed edges. Available with two work surfaces: 19%" x 25%" and 18" x 24". Optional configurations include a backpack hanger, an FRW™ hard plastic work surface and work surfaces with a urethane-based Sure Edge® finish. Available with or without a steel-rod bookrack. Nylon-base swivel glides. Optional steel-base and felt-base glides are available. Metal surfaces are available chromed or with a powder coat finish. Seat height 18". Work Surface (19%" x 25%") Overall dimensions: 36%"D x 25%"W x 31"H. Body Clearance: 16".



#### D. I. I. A. I. HIDAULI. I. I. ( NOCODDRUI)

Backpack Hanger - Add "BH" to model no. (e.g., N9COBRBH).	20.00	7.00	6.80	6.10	5.80	5.60	5.32	
Hard Plastic Top (18" x 24") - Add "M" to model no. (e.g., N9CORBRM).	50.00	17.50	17.00	15.25	14.50	14.00	13.30	
Hard Plastic Top (193/8" x 253/8") - Add "M" to model no. (e.g., N9COBRM).	60.00	21.00	20.40	18.30	17.40	16.80	15.96	
Sure Edge Finish (18" x 24") - Add "AE" to model no. (e.g., N9CORBRAE).	Add 15% to ti	he base model i	no. See How to	Order for more	e info.			

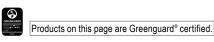
# METAPHOR® SERIES - Sled-Based Chair Desks (19%" x 25%" Top)

Tubular steel frame, one-piece molded polypropylene shell. A convenient double-entry configuration allows easy seat access from either side of the unit. Models are available with a particleboard-core high-pressure laminate work surface with beveled and lacquer-sealed edges. Optional configurations include a backpack hanger and an FRW™ hard plastic work surface. Available with or without a steel-rod bookrack. Four snapon nylon glides. Metal surfaces are available chromed.

N9SLEDBR			Laminate top, bookrack.	609.00	213.15	207.06	185.75	176.61	170.52	161.99	1
N9SLEDNBR			Laminate top, no bookrack.	578.00	202.30	196.52	176.29	167.62	161.84	153.75	1
Optional Configurations - Available with a 6 - 8 weeks lead time unless stated otherwise.											
Backpack Hanger - Add "BH" to	DBRBH).	20.00	7.00	6.80	6.10	5.80	5.60	5.32			
Hard Plastic Top - Add "M" to model no. (e.g., N9SLEDBRM).		60.00	21.00	20.40	18.30	17.40	16.80	15.96			

#### **HOW TO ORDER:**

- Plastic, top and frame finish colors and color codes are listed on pages viii-ix.
- To order chairs, specify the model number, plastic seat and frame finish color codes (e.g., N918-RED70-CHRM).
- To order task and lab stools, specify the model number, plastic seat, frame and base color codes (e.g., N9TASK18-BLU51-BLK01).
- To order combo units, specify the model number, plastic seat, top and frame finish color codes (e.g., N9COBR-BLU40-OAK084CLR-CHRM).
- Glide Options:
- Felt-Base Glides Add "FG" to model no. (e.g. N918FG)
- Steel-Base Glides Add "SG" to model no. (e.g. N918SG)
- Sure Edge Finish Option: Add 15% to the base model no. (Example: If the model N9CORBR list price is \$365.00, then the price for model N9CORBRAE with the Sure Edge Finish will be \$420.00 (rounded to the nearest dollar).



CLASSROOM	I FUF	RNIT	URE						SOLD IN F	ULL CARTONS	ONLY
				List Price			(Tailgate I	Net Price)			Units
	Quick	Classroom		F.O.B.	\$0-	\$1,001-	\$4,001-	\$15,001-	\$40,001-	\$100,001-	Per
Model No.	Ship	Basics	Description	Warehouse	\$1,000	\$4,000	\$15,000	\$40,000	\$100,000	\$250,000	Ctn.

# **PARISON SERIES - 4-Leg Stack Chairs**

Tubular steel frame, two-piece molded polypropylene shell. Optional configurations include casters and seat pads. Chairs with upholstered seat consist of polyurethane foam covered with fabric. Nylon-base swivel glides. Optional steel-base and felt-base glides are available. Metal surfaces are available chromed or with a powder coat finish.

	Ų	_	
1	7	7	
1		1	

Ontional Configuration	- 4 111	 0								
PS30		30" seat height.	427.00	149.45	145.18	130.24	123.83	119.56	113.58	2
PS25		25" seat height.	406.00	142.10	138.04	123.83	117.74	113.68	108.00	2
PS18		18" seat height.	257.00	89.95	87.38	78.39	74.53	71.96	68.36	4

#### **Optional Configurations** - Available with a 6 - 8 weeks lead time unless stated otherwise.

Casters - Add "C" to model no. (e.g., PS18C). Available on 18" seat height only.		17.50	17.00	15.25	14.50	14.00	13.30	
Padded Seat - Add "P" to model no. (e.g., PS25P).	60.00	21.00	20.40	18.30	17.40	16.80	15.96	

#### **PARISON SERIES - Mobile Task Chairs**

Chair swivels 360°. Pedestal base has a five-prong construction. Five 2" diameter, dual-wheel, hooded swivel casters. Metal surfaces are available chromed or with a powder coat finish. Optional 5-pack of



fixed glides and 5-pack of sof	fixed glides and 5-pack of soft-wheel casters are available.										
PSTASK18		16"-20½" seat height.	557.00	194.95	189.38	169.89	161.53	155.96	148.16	1	
UGLIDE		Optional Fixed Glides (5 pack).	50.00	17.50	17.00	15.25	14.50	14.00	13.30	1	
U9024CAST		Optional Soft-Wheel Casters (5 pack).	75.00	26.25	25.50	22.88	21.75	21.00	19.95	1	
Optional Configuration	<b>15</b> - Available with	a 6 - 8 weeks lead time unless stated otherwise.									
Armrests - Add "A" to model no. (e.g., PSTASK18A). Only available in Graphite color.         30.00         10.50         10.20         9.15         8.70         8.40								7.98			
Padded Seat - Add "P" to model	no. (e.g., PSTASK18	BP).	60.00	21.00	20.40	18.30	17.40	16.80	15.96		

#### **HOW TO ORDER:**

- Plastic, upholstery, frame finish colors and color codes are listed on pages xi.
- To order chairs, specify the model number, plastic seat and frame finish color codes (e.g., PS18-BRN14-CHRM).

15" seat height.

18" seat height.

- Steel-Base Glides Add "SG" to model no. (e.g. PS18SG)

# SAGE™ SERIES - 4-Leg Stack Chairs

Tubular steel frame, one-piece molded polypropylene shell. Optional configurations include armrests, a bookrack, ganging device, seat and back pads for 18" seat height only, and a flame retardant additive. The flame retardant additive has been tested and meet the acceptance criteria of California TB-133. Compliance with 527 CMR, Section 29 requires regulated seating (including molded seating) to meet the flammability test criteria of California TB-133. Models with molded polypropylene armrests cannot accept an optional ganging device. Nylon-base swivel glides. Optional steel-base and felt-base glides are available. Metal



surfaces are available c			inish.	junging uomeo	, 2430 0.	gacs. c	p.1.0.1.0.0.		50 g05 a.0 a.		
SG410			10" seat height.	238.00	83.30	80.92	72.59	69.02	66.64	63.31	5
SG413	<b>√</b> pg. 4	<b>√</b> pg. 19	13" seat height.	238.00	83.30	80.92	72.59	69.02	66.64	63.31	5
SG415	<b>√</b> pg. 4	<b>√</b> pg. 19	15" seat height.	244.00	85.40	82.96	74.42	70.76	68.32	64.90	5
SG418	<b>✓</b> pg. 4	<b>√</b> pg. 19	18" seat height.	272.00	95.20	92.48	82.96	78.88	76.16	72.35	4
SG419		<b>p</b> g. 19	19" seat height.	299.00	104.65	101.66	91.20	86.71	83.72	79.53	4
Optional Configu	urations - Availab	le with a 6	- 8 weeks lead time unless stated otherwise.								
Armrests - Add "A" to m	nodel no. (e.g., SG418	BA). Only av	ailable in Graphite color.	30.00	10.50	10.20	9.15	8.70	8.40	7.98	
Bookrack - Add "BR" to	model no. (e.g., SG4	18BR). Avai	lable on 15", 18" and 19" seat height chairs only.	30.00	10.50	10.20	9.15	8.70	8.40	7.98	
Flame Retardant Additi	ive - Add "FR" to mod	lel no. (e.g.,	SG418FR).	50.00	17.50	17.00	15.25	14.50	14.00	13.30	
Ganging Device - Add "	G" to model no. (e.g.	, SG418G) (I	Min. order -100).	22.00	7.70	7.48	6.71	6.38	6.16	5.85	
Padded Seat - Add "P" t	to model no. (e.g., SC	i418P). Ava	ilable on 18" and 19" seat height chairs only.	60.00	21.00	20.40	18.30	17.40	16.80	15.96	
SAGE™ SERIES Tubular steel frame, on	_	_	aster Chair shell. Four 2" dual-wheel casters. Recommend ch.	nirs stack 5 high	. Metal surface	es are available	chromed or w	ith a powder co	pat finish.	ı	
SGST13C			13" seat height.	310.00	108.50	105.40	94.55	89.90	86.80	82.46	4



SGST15C

SGST18C

320.00

341.00

112.00

119.35

108.80

115.94

97.60

104.01

92.80

98 89

89.60

95.48

85.12

90 71

4

4

CLASSROOM	CLASSROOM FURNITURE SOLD IN FULL CARTONS ONLY											
				List Price	(Tailgate Net Price)						Units	
	Quick	Classroom		F.O.B.	\$0-	\$1,001-	\$4,001-	\$15,001-	\$40,001-	\$100,001-	Per	
Model No.	Ship	Basics	Description	Warehouse	\$1,000	\$4,000	\$15,000	\$40,000	\$100,000	\$250,000	Ctn.	

# SAGE™ SERIES - C2M (Choose To Move Chairs) 4-Leg Chairs

Tubular steel frame and ergonomically contoured polypropylene shell. While the chair is in active mode, you can move from side-to-side or back-and-forth, letting students shift and adjust to their most comfortable position. When general seating is more appropriate, a simple twist transforms the chair into an ergonomic, fixed position. Nylon-base swivel glides. Standard with Graphite glide sleeves only. Metal surfaces are



SGC2M15			15" seat height.	357.00	124.95	121.38	108.89	103.53	99.96	94.96	1
SGC2M18	p	<b>√</b> pg. 20	18" seat height.	400.00	140.00	136.00	122.00	116.00	112.00	106.40	1
Optional Configurations - Available with a 6 - 8 weeks lead time unless stated otherwise.											
Padded Seat - Add "P" to model	added Seat - Add "P" to model no. (e.g., SGC2M18P). Available on 18" seat height only.				21.00	20.40	18.30	17.40	16.80	15.96	

# SAGE™ SERIES - 4-Leg Stack Chairs with Civitas Frame

Tubular steel frame, one-piece molded polypropylene shell. Optional configurations include casters, seat and back pads, and a flame retardant additive. The flame retardant additive has been tested and meet the acceptance criteria of California TB-133. Compliance with 527 CMR, Section 29 requires regulated seating (including molded seating) to meet the flammability test criteria of California TB-133. Models with molded polypropylene armrests cannot accept an optional ganging device. Nylon-base swivel glides. Optional steel-base and felt-base glides are available. Metal surfaces are available chromed or with a powder coat finish.



CS18			18" seat height.	246.00	86.10	83.64	/5.03	/1.34	68.88	65.44	4
		pg. 19									
Optional Configurations - Available with a 6 - 8 weeks lead time unless stated otherwise.											
Casters - Add "C" to model no. (	e.g., CS18C).			50.00	17.50	17.00	15.25	14.50	14.00	13.30	
Flame Retardant Additive - Add "FR" to model no. (e.g., CS18FR)					17.50	17.00	15.25	14.50	14.00	13.30	
Padded Seat - Add "P" to model no. (e.g., CS18P).					21.00	20.40	18.30	17.40	16.80	15.96	

#### SAGE™ SERIES - Cantilever Chairs

Tubular steel frame, one-piece molded polypropylene shell. Optional configurations include armrests, a bookrack for 16" and 18%" seat height only, seat and back pads for 18%" seat height only, and a flame retardant additive. The flame retardant additive has been tested and meet the acceptance criteria of California TB-133. Compliance with 527 CMR, Section 29 requires regulated seating (including molded seating) to meet the flammability test criteria of California TB-133. Four nylon, swiveling, self-leveling nylon-base glides, two of which cover the ends of the frame tubes. Optional swiveling, self-leveling steel-base and felt-base glides are available. Metal surfaces are available chromed or with a powder coat finish. Standard with Graphite color glides only.



SGCANT13			13¾" seat height.	250.00	87.50	85.00	76.25	72.50	70.00	66.50	2
SGCANT15			16" seat height.	255.00	89.25	86.70	77.78	73.95	71.40	67.83	2
SGCANT18		/	181/s" seat height.	284.00	99.40	96.56	86.62	82.36	79.52	75.54	2
		pg. 19									
Optional Configurations - Available with a 6 - 8 weeks lead time unless stated otherwise.											
Armrests - Add "A" to model no. height chairs only.	v available in Graphite color. Available on 18" seat	30.00	10.50	10.20	9.15	8.70	8.40	7.98			
Bookrack - Add "BR" to model no	30.00	10.50	10.20	9.15	8.70	8.40	7.98				
lame Retardant Additive - Add "FR" to model no. (e.g., SGCANT13FR)				50.00	17.50	17.00	15.25	14.50	14.00	13.30	

60.00

21.00

20.40

18.30

17.40

16.80

#### SAGE™ SERIES - Floor Rocker

Padded Seat - Add "P" to model no. (e.g., SGCANT18P). Available on 18" seat height chairs only.

Ergonomically contoured polypropylene shell with a color-coordinated base. The base is covered with a non-marring black padded cushion for a smooth rock. Rockers provide a gentle back-and-forth motion and encourage healthy sitting. Approximate seat height is 5%".



SGFLROCK15		K - 4th Grade. Overall dimensions: 16"W x 21"D x 18"H	244.00	85.40	82.96	74.42	70.76	68.32	64.90	1
SGFLROCK18		5th Grade and up. Overall dimensions: 17¾"W x 22½"D x 20¼"H	272.00	95.20	92.48	82.96	78.88	76.16	72.35	1

#### SAGE™ SERIES - Rocking Chairs

Tubular steel frame, one-piece molded polypropylene shell with color-coordinated glides. Optional configurations include armrests and a flame retardant additive. The flame retardant additive has been tested and meet the acceptance criteria of California TB-133. Compliance with 527 CMR, Section 29 requires regulated seating (including molded seating) to meet the flammability test criteria of California TB-133. Four nylon glides, two of which cover the ends of the frame tubes. Recommended for use on carpeted surfaces only; however, an optional factory-installed felt strip on the bottom of each leg is available for flooring applications where a felt contact surface is appropriate. Models are available with optional rear bump glides designed for environments where limited motion may be desired, such as areas for children with severe sensory integration problems or Autism. Models with the optional rear bump glides come standard with Graphite color glides. Metal surfaces are available chromed.



SGROCK13			13" seat height.	337.00	117.95	114.58	102.79	97.73	94.36	89.64	2
SGROCK15			15" seat height.	342.00	119.70	116.28	104.31	99.18	95.76	90.97	2
SGROCK18			1万%" seat height.	396.00	138.60	134.64	120.78	114.84	110.88	105.34	2
Optional Configurations - Available with a 6 - 8 weeks lead time unless stated otherwise.											
Armrests - Add "A" to model no.	(e.g., SGROC	K13A). Onl	y available in Graphite color.	30.00	10.50	10.20	9.15	8.70	8.40	7.98	
Bump Glides - Add "BG" to model no. (e.g., SGROCK18BG).  No Upcharge											
Felt Strip on Each Leg - Add "FG" to model no. (e.g., SGROCK18FG).  No Upcharge											

50.00

17.50

17.00

15.25

14.50

14.00

13.30

Flame Retardant Additive - Add "FR" to model no. (e.g., SGROCK15FR).

CLASSROOM	CLASSROOM FURNITURE SOLD IN FULL CARTONS ONLY										
				List Price	(Tailgate Net Price)						Units
	Quick	Classroom		F.O.B.	\$0-	\$1,001-	\$4,001-	\$15,001-	\$40,001-	\$100,001-	Per
Model No.	Ship	Basics	Description	Warehouse	\$1,000	\$4,000	\$15,000	\$40,000	\$100,000	\$250,000	Ctn.

## SAGE™ SERIES - R2M (Room to Move) Mobile Task Chairs

Ergonomically contoured polypropylene shell, a pneumatic cylinder. Chair moves with you to help activate your best sitting position. With an ergonomic seat secured by four air coils that flex and compress as you move, the chair provides controlled movement in all directions from front-to-back, side-to-side and in-between. Chair swivels 360°. Pedestal base has a five-prong construction. Five 2" diameter, dual-wheel, hooded swivel casters. The flame retardant additive has been tested and meet the acceptance criteria of California TB-133. Compliance with 527 CMR, Section 29 requires regulated seating (including molded seating) to meet the flammability test criteria of California TB-133. Optional 5-pack of fixed glides and 5-pack of soft-wheel casters are available.

3,			' '								
SGR2MTASK18			16"-19" seat height.	568.00	198.80	193.12	173.24	164.72	159.04	151.09	1
UGLIDE			Optional Fixed Glides (5 pack).	50.00	17.50	17.00	15.25	14.50	14.00	13.30	1
U9024CAST			Optional Soft-Wheel Casters (5 pack).	75.00	26.25	25.50	22.88	21.75	21.00	19.95	1
Optional Configuration	<b>1S</b> - Availabl	le with a 6 -	- 8 weeks lead time unless stated otherwise.								
Flame Retardant Additive - Add "FR" to model no. (e.g. SGR2MTASK18FR)(Min. order -100)				50.00	17 50	17.00	15 25	14 50	14 00	13.30	

#### **SAGE™ SERIES** - Mobile Task Chairs

One-piece molded polypropylene shell, a pneumatic cylinder. Chair swivels 360°. Pedestal base has a five-prong construction. Five 2" diameter, dual-wheel, hooded swivel casters. Models are available with a seat pad that consists of polyurethane foam covered with fabric. Optional configurations include armrests and a flame retardant additive. The flame retardant additive has been tested and meet the acceptance criteria of California TB-133. Compliance with 527 CMR, Section 29 requires regulated seating (including molded seating) to meet the flammability test criteria of California TB-133. Optional 5-pack of fixed glides and 5-pack of soft-wheel casters are available.

SGTASK15			14"-17" seat height.	470.00	164.50	159.80	143.35	136.30	131.60	125.02	1
SGTASK18		<b>✓</b>	16"-20½" seat height.	528.00	184.80	179.52	161.04	153.12	147.84	140.45	1
		pg. 20									
SGTASK18P	<b>√</b> pg. 5	<b>√</b> pg. 20	16"-20½" seat height, upholstered padded seat.	586.00	205.10	199.24	178.73	169.94	164.08	155.88	1
UGLIDE			Optional Fixed Glides (5 pack).	50.00	17.50	17.00	15.25	14.50	14.00	13.30	1
U9024CAST			Optional Soft-Wheel Casters (5 pack).	75.00	26.25	25.50	22.88	21.75	21.00	19.95	1
Optional Configuration	<b>15</b> - Availab	le with a 6	8 weeks lead time unless stated otherwise.								
Armrests - Add "A" to model no. (e.g., SGTASK18A). Only available in Graphite color. Available on model 30.00 10.50 10.20 9.15 8.7 SGTASK18 only.						8.70	8.40	7.98			
Flame Retardant Additive - Add	"FR" to mod	el no. (e.g., .	SGTASK15FR) (Min. order -100).	50.00	17.50	17.00	15.25	14.50	14.00	13.30	

# SAGE™ SERIES - Lab Stools

One-piece molded polypropylene shell, pneumatic cylinder. Chair swivels 360°. Pedestal base has a five-prong construction. Adjustable 18" diameter Chrome footring. Five 2" diameter, dual-wheel, hooded swivel casters. Models are available with a seat pad that consists of polyurethane foam covered with fabric. Seat height adjusts from 19% to 27"; the footring is adjustable from 8" to 14". The overall height is adjustable from 34½" to 42". Optional configurations include a flame retardant additive. The flame retardant additive has been tested and meet the acceptance criteria of California TB-133. Compliance with 527 CMR, Section 29 requires regulated seating (including molded seating) to meet the flammability test criteria of California TB-133. Optional 5-pack of fixed glides and 5-pack of soft-wheel casters are available

27 requires regulated scaling (	COLAD 2012 AF											
SGLAB		1	Lab stool.	607.00	212.45	206.38	185.14	176.03	169.96	161.46	1	
		pg. 20										
SGLABP		1	Lab stool, upholstered padded seat.	665.00	232.75	226.10	202.83	192.85	186.20	176.89	1	
		pg. 20										
UGLIDE			Optional Fixed Glides (5 pack).	50.00	17.50	17.00	15.25	14.50	14.00	13.30	1	
U9024CAST			Optional Soft-Wheel Casters (5 pack).	75.00	26.25	25.50	22.88	21.75	21.00	19.95	1	
Optional Configurations - Available with a 6 - 8 weeks lead time unless stated otherwise.												
Flame Retardant Additive - Add	"FR" to mod	el no. (e.g., S	SGLABFR) (Not available with padded seat).	50.00	17.50	17.00	15.25	14.50	14.00	13.30		

# SAGE™ SERIES - Articulating Tablet Arm Chair Desks (21¼" x 15" x 10%" Top)

Tubular steel frame, one-piece molded polypropylene shell. Models are available with a plywood-core high-pressure laminate work surface with beveled and lacquer-sealed edges. Optional configurations include a left-handed work surface and a padded seat. Nylon-base swivel glides. Optional steel-base and felt-base glides are available. Metal surfaces are available chromed or with a powder coat finish. Seat height is 18". Overall dimensions: 341/16"H x 221/8"W x 285/8"H. Body Clearance: 15".

SG418TABR			Articulating tablet arm, right-handed, bookrack.	692.00	242.20	235.28	211.06	200.68	193.76	184.07	1
Optional Configurations - Available with a 6 - 8 weeks lead time unless stated otherwise.											
Left-Handed - Add "LH" to model no. (e.g., SG418TABRLH).  No Upcharge											
Padded Seat - Add "P" to model	60.00	21.00	20.40	18 30	17 40	16.80	15 96				

# SAGE™ SERIES - Fixed Tablet Arm Chair Desks (21¾" x 22¼" x 7¼" Top)

Tubular steel frame, one-piece molded polypropylene shell. Models are available with a plywood-core high-pressure laminate work surface with beveled and lacquer-sealed edges. Optional configurations include a padded seat. Nylon-base swivel glides. Optional steel-base and felt-base glides are available. Metal surfaces are available chromed or with a powder coat finish. Seat height is 18". Overall dimensions: 341/w"H x 22"W x 315/16"H. Body Clearance: 161/2".

SG418TAFBR			Tablet arm, right-handed, bookrack.	692.00	242.20	235.28	211.06	200.68	193.76	184.07	1
Optional Configurations - Available with a 6 - 8 weeks lead time unless stated otherwise.											
Padded Seat - Add "P" to model		60.00	21.00	20.40	18.30	17.40	16.80	15.96			

Products on this page are Greenguard® certified.



CLASSROOM	l FUI	RNIT	URE						SOLD IN F	FULL CARTONS	SONLY
				List Price	(Tailgate Net Price)						Units
	Quick	Classroom		F.O.B.	\$0-	\$1,001-	\$4,001-	\$15,001-	\$40,001-	\$100,001-	Per
Model No.	Ship	Basics	Description	Warehouse	\$1,000	\$4,000	\$15,000	\$40,000	\$100,000	\$250,000	Ctn.

## SAGE™ SERIES - Chair Desks (19%" x 25%" Top)

Tubular steel frame, one-piece molded polypropylene shell. Models are available with an FRW™ hard plastic work surface. Optional configurations include a backpack hanger, a left-handed work surface, and a padded seat. Available with or without a steel-rod bookrack. Nylon-base swivel glides. Optional steel-base and felt-base glides are available. Metal surfaces are available chromed or with a powder coat finish. Seat height 18". Overall dimensions: 39%"D x 25%"W x 32½"H. Body Clearance: 16½".



SGCOBRM			Right-handed, bookrack.	794.00	277.90	269.96	242.17	230.26	222.32	211.20	2
SGCONBRM			Right-handed, no bookrack.	762.00	266.70	259.08	232.41	220.98	213.36	202.69	2
Optional Configurations - Available with a 6 - 8 weeks lead time unless stated otherwise.											
Backpack Hanger - Add "BH" to	RВНМ).	20.00	7.00	6.80	6.10	5.80	5.60	5.32			
Left-Handed - Add "LH" to mode	No Upcharge										
Padded Seat - Add "P" to model no. (e.g., SGCOBRMP).				60.00	21.00	20.40	18.30	17.40	16.80	15.96	

# SAGE™ SERIES - Chair Desks (19%" x 25%" Top) with Civitas Frame

Tubular steel frame, one-piece molded polypropylene shell. Models are available with a particleboard-core high-pressure laminate work surface with beveled and lacquer-sealed edges. Optional configurations include an FRW™ hard plastic work surface and a left-handed work surface. Available with or without a steel-rod bookrack and backpack hanger. Nylon-base swivel glides. Optional steel-base and felt-base glides are available. Metal surfaces are available chromed or with a powder coat finish. Seat height is 17½".



~			•	~							/	
CCSG1			Laminate top, bookrack, right-handed.	671.00	234.85	228.14	204.66	194.59	187.88	178.49	2	
CCSG2			Laminate top, bookrack, backpack hanger, right-handed.	692.00	242.20	235.28	211.06	200.68	193.76	184.07	2	
CCSG3			Laminate top, no bookrack, right-handed.	639.00	223.65	217.26	194.90	185.31	178.92	169.97	2	
CCSG4			Laminate top, no bookrack, backpack hanger, right-handed.	660.00	231.00	224.40	201.30	191.40	184.80	175.56	2	
Optional Configuration	<b>1S</b> - Available	with a 6	8 weeks lead time unless stated otherwise.									
Hard Plastic Top - Add "M" to model no. (e.g., CCSG1M).			60.00	21.00	20.40	18.30	17.40	16.80	15.96			
Left-Handed - Add "LH" to mode	t-Handed - Add "LH" to model no. (e.g., CCSG1LH).			No Upcharge								

#### SAGE™ SERIES - Sled-Based Chair Desks (18%" x 25" Bowfront Top)

Tubular steel frame, one-piece molded polypropylene shell. Models are available with an FRW™ hard plastic work surface. A convenient double-entry configuration allows easy seat access from either side of the unit. Optional configurations include a backpack hanger and a padded seat. Available with or without a steel-rod bookrack. Four non-adjustable nylon glides. Seat height is 18". Overall dimensions: 39%"D x 25"W x 33¼"H. Body Clearance: 16¼".



SGSLEDBRM			Bookrack.	891.00	311.85	302.94	271.76	258.39	249.48	237.01	1
SGSLEDNBRM			No bookrack.	860.00	301.00	292.40	262.30	249.40	240.80	228.76	1
Optional Configurations - Available with a 6 - 8 weeks lead time unless stated otherwise.											
Backpack Hanger - Add "BH" to	Backpack Hanger - Add "BH" to model no. (e.g., SGSLEDBRBHM).					6.80	6.10	5.80	5.60	5.32	
Padded Seat - Add "P" to model	Padded Seat - Add "P" to model no. (e.g., SGSLEDBRMP).			60.00	21.00	20.40	18.30	17.40	16.80	15.96	

# SAGE™ SERIES - Chair Desks (19%" x 32½" Top) Collaborative Learning Top

Tubular steel frame, one-piece molded polypropylene shell. Work surface is hexagon-shaped to support collaborative grouping of desks. Models are available with a particleboard-core high-pressure laminate work surface with beveled and lacquer-sealed edges. Optional configurations include a cup holder, an FRW™ hard plastic work surface, a left-handed work surface, and work surfaces with a urethane-based Sure Edge\* finish. Available with or without a steel-rod bookrack and backpack hanger. Standard with Graphite glide sleeves only. Metal surfaces are available chromed or with a powder coat finish. Seat height is 17%". Overall dimensions: 34½"D x 22"W x 31½"H. Body Clearance: 16½".



5	SGC1CT		Laminate top, bookrack, right-handed.	735.00	257.25	249.90	224.18	213.15	205.80	195.51	2
	SGC2CT		Laminate top, bookrack, backpack hanger, right-handed.	756.00	264.60	257.04	230.58	219.24	211.68	201.10	2
	SGC3CT		Laminate top, no bookrack, right-handed.	704.00	246.40	239.36	214.72	204.16	197.12	187.26	2
	SGC4CT		Laminate top, no bookrack, backpack hanger, right-handed.	714.00	249.90	242.76	217.77	207.06	199.92	189.92	2
	Optional Configuration										
	Cup Holder - Add "C" to model n	o. (e.g., SGC1CTC).		45.00	15.75	15.30	13.73	13.05	12.60	11.97	
	Hard Plastic Top - Add "M" to mo	del no. (e.g., SGC1CTN	1).	60.00	21.00	20.40	18.30	17.40	16.80	15.96	
	eft-Handed - Add "LH" to model no. (e.g., SGC1LHCT).			No Upcharge							
	ure Edge Finish - Add "AE" to model no. (e.g., SGC1CTAE).			Add 15% to th	he base model i	no. See How to	Order for more	info.			

Sage Series continued on page 56.



CLASSROOM	1 FUI	RNIT	URE						SOLD IN F	ULL CARTONS	S ONLY
				List Price	(Tailgate Net Price)						
	Quick	Classroom		F.O.B.	\$0-	\$1,001-	\$4,001-	\$15,001-	\$40,001-	\$100,001-	Per
Model No.	Ship	Basics	Description	Warehouse	\$1,000	\$4,000	\$15,000	\$40,000	\$100,000	\$250,000	Ctn.

# SAGE™ SERIES - Agile Combo Units (193/8" x 253/8" Top)

Tubular steel frame, ergonomically contoured polypropylene shell, twin-wheel soft caster on each front leg for enhanced mobility and a compression-brake ("sit-lock") feature. Models are available with a particleboard-core high-pressure laminate work surface with beveled and lacquer-sealed edges. Optional configurations include a left-handed work surface, an FRW™ hard plastic work surface, and a padded seat. Available with or without a steel-rod bookrack and backpack hanger. Each rear leg shall have a rubber-base swivel glide. Metal surfaces are available chromed or with a powder coat finish. Seat height is 17½". 36¾"D x 25¾"W x 32½"H. Body Clearance: 16½".



	,									
ACS1		Laminate top, bookrack, right-handed.	593.00	207.55	201.62	180.87	171.97	166.04	157.74	2
ACS2		Laminate top, bookrack, backpack hanger, right-handed	614.00	214.90	208.76	187.27	178.06	171.92	163.32	2
ACS3		Laminate top, no bookrack, right-handed.	562.00	196.70	191.08	171.41	162.98	157.36	149.49	2
ACS4		Laminate top, no bookrack, backpack hanger, right-handed.	583.00	204.05	198.22	177.82	169.07	163.24	155.08	2
Optional Configuration	<b>1S</b> - Available wi	th a 6 - 8 weeks lead time unless stated otherwise.								
Hard Plastic Top - Add "M" to mo	Hard Plastic Top - Add "M" to model no. (e.g., ACS1M).			21.00	20.40	18.30	17.40	16.80	15.96	
Left-Handed - Add "LH" to model no. (e.g., ACS1LH).			No Upcharge							
Padded Seat - Add "P" to model	ded Seat - Add "P" to model no. (e.g., ACS1P).			21.00	20.40	18.30	17.40	16.80	15.96	

#### SAGE™ SERIES - Agile Combo Units (19¾" x 32½" Top) Collaborative Learning Top

Tubular steel frame, ergonomically contoured polypropylene shell, twin-wheel soft caster on each front leg for enhanced mobility and a compression-brake ("sit-lock") feature. Work surface is hexagon-shaped to support collaborative grouping of desks. Models are available with a particleboard-core high-pressure laminate work surface with beveled and lacquer-sealed edges. Optional configurations include a cup holder, an FRW™hard plastic work surface, a left-handed work surface, and work surfaces with a urethane-based Sure Edge® finish. Available with or without a steel-rod bookrack and backpack hanger. Each rear leg shall have a rubber-base swivel glide. Metal surfaces are available chromed or with a powder coat finish. Seat height is 17½".



ACS1CT		Laminate top, bookrack, right-handed.	656.00	229.60	223.04	200.08	190.24	183.68	174.50	2	
ACS2CT		Laminate top, bookrack, backpack hanger, right-handed.	677.00	236.95	230.18	206.49	196.33	189.56	180.08	2	
ACS3CT		Laminate top, no bookrack, right-handed.	625.00	218.75	212.50	190.63	181.25	175.00	166.25	2	
ACS4CT		Laminate top, no bookrack, backpack hanger, right-handed.	646.00	226.10	219.64	197.03	187.34	180.88	171.84	2	
Optional Configuration	<b>1S</b> - Available with a 6 -	- 8 weeks lead time unless stated otherwise.									
Cup Holder - Add "C" to model n	no. (e.g., ACS1CTC).		45.00	15.75	15.30	13.73	13.05	12.60	11.97		
Hard Plastic Top - Add "M" to mo	Hard Plastic Top - Add "M" to model no. (e.g., ACS1CTM).			21.00	20.40	18.30	17.40	16.80	15.96		
Left-Handed - Add "LH" to mode	oft-Handed - Add "LH" to model no. (e.g., ACS1LHCT).			No Upcharge							
Sure Edge Finish - Add "AE" to n	re Edge Finish - Add "AE" to model no. (e.g., ACS1CTAE).			Add 15% to the base model no. See How to Order for more info.							

# SAGE™ SERIES - Agile Combo Units (321/2"W x 197/4"D Top) Collaborative Learning Top with Civitas Frame

Tubular steel frame, ergonomically contoured polypropylene shell, twin-wheel soft caster on each front leg for enhanced mobility and a compression-brake ("sit-lock") feature. Models are available with a particleboard-core high-pressure laminate work surface with beveled and lacquer-sealed edges. Optional configurations include an FRW<sup>TM</sup> hard plastic work surface and a left-handed work surface. Available with or without a steel-rod bookrack and backpack hanger. Each rear leg shall have a rubber-base swivel glide. Metal surfaces are available chromed or with a powder coat finish. Seat height is 17½".



							•		•		/
ACCS1CT			Laminate top, bookrack, right-handed.	591.00	206.85	200.94	180.26	171.39	165.48	157.21	2
ACCS2CT			Laminate top, bookrack, backpack hanger, right-handed.	611.00	213.85	207.74	186.36	177.19	171.08	162.53	2
ACCS3CT			Laminate top, no bookrack, right-handed.	561.00	196.35	190.74	171.11	162.69	157.08	149.23	2
ACCS4CT			Laminate top, no bookrack, backpack hanger, right-handed.	581.00	203.35	197.54	177.21	168.49	162.68	154.55	2
Optional Configuration	<b>ns</b> - Availabi	le with a 6	- 8 weeks lead time unless stated otherwise.								
Hard Plastic Top - Add "M" to model no. (e.g., ACCS1CTM).			60.00	21.00	20.40	18.30	17.40	16.80	15.96		
Left-Handed - Add "LH" to mod	ft-Handed - Add "LH" to model no. (e.g., ACCS1LHCT).			No Upcharge							

#### **HOW TO ORDER:**

- Plastic, top and frame finish colors and color codes are listed on pages viii-ix.
- To order chairs, specify the model number, plastic seat and frame finish color codes (e.g., SG418-BLU40-CHRM).
- To order task and lab stools, specify the model number, plastic seat and base color codes (e.g., SGTASK18-BLU40-BLK01).
- To order combo units, specify the model number, plastic seat, top and frame finish color codes (e.g., SG418TAFBR-BLU40-MPL385CLR-CHRM).
- Glide Options:
- Felt-Base Glides Add "FG" to model no. (e.g. SG418FG)
- Steel-Base Glides Add "SG" to model no. (e.g. SG418SG)
- Sure Edge Finish Option: Add 15% to the base model no. (Example: If the model SGC1CT list price is \$365.00, then the price for model SGC1CTAE with the Sure Edge Finish will be \$420.00 (rounded to the nearest dollar).

<b>CLASSROOM</b>	I FUI	RNIT	URE						SOLD IN F	ULL CARTONS	SONLY
				List Price	(Tailgate Net Price)						Units
	Quick	Classroom		F.O.B.	\$0-	\$1,001-	\$4,001-	\$15,001-	\$40,001-	\$100,001-	Per
Model No.	Ship	Basics	Description	Warehouse	\$1,000	\$4,000	\$15,000	\$40,000	\$100,000	\$250,000	Ctn.

#### **TELOS® SERIES - 4-Leg Stack Chairs**

Tubular steel frame, molded Martest® 21 or Fortified Recycled Wood™ (FRW™) hard plastic seat and back. Nylon-base swivel glides. Optional steel-base and felt-base glides are available. Metal surfaces are available chromed or with a powder coat finish.



		<u>-</u>					l .		l .	$\vdash$
N318		18" seat height.	245.00	85.75	83.30	74.73	71.05	68.60	65.17	4
N316		16" seat height.	238.00	83.30	80.92	72.59	69.02	66.64	63.31	4
N314		14" seat height.	225.00	78.75	76.50	68.63	65.25	63.00	59.85	5
N312		12" seat height.	225.00	78.75	76.50	68.63	65.25	63.00	59.85	5

**Optional Configurations** - Available with a 6 - 8 weeks lead time unless stated otherwise.

Ganging Device - Add "G" to model no. (e.g., N318G) (Min. order -100). Available on 18" seat height chairs 23.00 8.05 7.82 7.02 6.67 6.44 6.12 only.

#### **TELOS® SERIES - Mobile Task Chairs**

Martest® 21 or Fortified Recycled Wood™ (FRW™) hard plastic seat and back, a pneumatic cylinder. Chair swivels 360°. Pedestal base has a five-prong construction. Five 2" diameter, dual-wheel, hooded swivel casters. Optional 5-pack of fixed glides and 5-pack of soft-wheel casters are available.



	N3TASK16		13¾" to 16¾" seat height.	470.00	164.50	159.80	143.35	136.30	131.60	125.02	1
	N3TASK18		15"-19%" seat height.	528.00	184.80	179.52	161.04	153.12	147.84	140.45	1
•	UGLIDE		Optional Fixed Glides (5 pack).	50.00	17.50	17.00	15.25	14.50	14.00	13.30	1
	U9024CAST		Optional Soft-Wheel Casters (5 pack).	75.00	26.25	25.50	22.88	21.75	21.00	19.95	1

#### **TELOS® SERIES - Lab Stools**

Martest® 21 or Fortified Recycled Wood™ (FRW™) hard plastic seat and back, a pneumatic cylinder. Chair swivels 360°. Pedestal base has a five-prong construction. Adjustable 18" diameter Chrome footring. Five 2" diameter, dual-wheel, hooded swivel casters. Seat height adjusts from 18%" to 26%"; the footring shall be adjustable from 8" to 14". The overall height of this unit adjusts from 31%" to 39%". Optional 5-pack of fixed glides and 5-pack of soft-wheel casters are available.



	N3LAB		Lab stool.	607.00	212.45	206.38	185.14	176.03	169.96	161.46	1	ı
•	UGLIDE		Optional Fixed Glides (5 pack).	50.00	17.50	17.00	15.25	14.50	14.00	13.30	1	
>	U9024CAST		Optional Soft-Wheel Casters (5 pack).	75.00	26.25	25.50	22.88	21.75	21.00	19.95	1	ĺ

#### **TELOS® SERIES - Chair Desks**

Tubular steel frame, Martest® 21 or Fortified Recycled Wood™ (FRW™) hard plastic seat and back. Models are available with an FRW™ hard plastic work surfaces. Available with two work surfaces: 19%" x 25%" and 18" x 24". Optional configurations include a backpack hanger. Available with or without a steel-rod bookrack and. Nylon-base swivel glides. Optional steel-base and felt-base glides are available. Metal surfaces are available chromed or with a powder coat finish. Seat height 18". Work Surface (19%" x 25%") Overall Dimensions: 36%"D x 24"W x 31"H. Body Clearance: 16". Work Surface (18" x 24"). Overall Dimensions: 36%"D x 25%"W x 31"H. Body Clearance: 16".



N3COBRM		19%" x 25%", bookrack.	578.00	202.30	196.52	176.29	167.62	161.84	153.75	2
N3CONBRM		19%" x 25%", no bookrack.	546.00	191.10	185.64	166.53	158.34	152.88	145.24	2
N3CORBRM		18" x 24" bookrack.	567.00	198.45	192.78	172.94	164.43	158.76	150.82	2
N3CORNBRM		18" x 24", no bookrack.	536.00	187.60	182.24	163.48	155.44	150.08	142.58	2

# **Optional Configurations** - Available with a 6 - 8 weeks lead time unless stated otherwise.

Backpack Hanger - Add "BH" to model no. (e.g., N3COBRBHM). 20.00 7.00 6.80 6.10 5.80 5.60 5.32

#### **HOW TO ORDER:**

- Plastic, top and frame finish colors and color codes are listed on pages viii-ix.
- To order chairs, specify the model number, plastic seat, and frame finish color codes (e.g., N318-BLU40-CHRM).
- To order task and lab stools, specify the model number, plastic seat and base color codes (e.g., N3TASK18-BLU40-BLK01).
- To order combo units, specify the model number, plastic seat, top and frame finish color codes (e.g., N3CORBRM-BLU40-BRN38-CHRM).
- Glide Options:
- Felt-Base Glides Add "FG" to model no. (e.g. N318FG)
- Steel-Base Glides Add "SG" to model no. (e.g. N318SG)

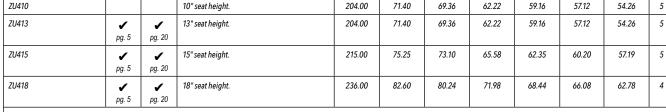
CLASSROOM	1 FUF	RNIT	URE						SOLD IN F	FULL CARTONS	SONLY
				List Price			(Tailgate I	Net Price)			Units
	Quick	Classroom		F.O.B.	\$0-	\$1,001-	\$4,001-	\$15,001-	\$40,001-	\$100,001-	Per
Model No.	Ship	Basics	Description	Warehouse	\$1,000	\$4,000	\$15,000	\$40,000	\$100,000	\$250,000	Ctn.

# **ZUMA® SERIES - 4-Leg Stack Chairs**

Tubular steel frame, one-piece molded polypropylene shell. Optional configurations include armrests, a bookrack, a ganging device for 18" seat height only, seat pads for 18" seat height only, and a flame retardant additive. The flame retardant additive has been tested and meet the acceptance criteria of California TB-133. Compliance with 527 CMR, Section 29 requires regulated seating (including molded seating) to meet the flammability test criteria of California TB-133. Models with molded polypropylene armrests cannot accept an optional ganging device. Nylon-base swivel glides. Optional steel-base and felt-base glides are available. Metal surfaces are available chromed or with a powder coat finish.

204.00







<b>Optional Configurations</b> - Available with a 6 - 8 weeks lead time unless stated otherwise.								
Armrests - Add "A" to model no. (e.g., ZU413A). Only available in Graphite color. Not available on 10" seat height chairs.	30.00	10.50	10.20	9.15	8.70	8.40	7.98	
Bookrack - Add "BR" to model no. (e.g., ZU418BR). Available on 18" seat height chairs only.	30.00	10.50	10.20	9.15	8.70	8.40	7.98	
Flame Retardant Additive - Add "FR" to model no. (e.g., ZU415FR)	50.00	17.50	17.00	15.25	14.50	14.00	13.30	
Ganging Device - Add "G" to model no. (e.g., ZU418G) (Min. order -100) Available on 18" seat height chairs only.	23.00	8.05	7.82	7.02	6.67	6.44	6.12	

# **ZUMA® SERIES - 4-Leg Stacking Caster Chair**

Tubular steel frame, one-piece molded polypropylene shell. Four 2" dual-wheel casters. Recommend chairs stack 5 high. Metal surfaces are available chromed or with a powder coat finish.

ZUST13C	·	13" seat height.	257.00	89.95	87.38	78.39	74.53	71.96	68.36	4
ZUST15C		15" seat height.	268.00	93.80	91.12	81.74	77.72	75.04	71.29	4
ZUST18C		18" seat height.	289.00	101.15	98.26	88.15	83.81	80.92	76.87	4



# **ZUMA® SERIES - C2M (Choose To Move Chairs) 4-Leg Chairs**

Tubular steel frame and ergonomically contoured polypropylene shell. While the chair is in active mode, you can move from side-to-side or back-and-forth, letting students shift and adjust to their most comfortable position. When general seating is more appropriate, a simple twist transforms the chair into an ergonomic, fixed position. Nylon-base swivel glides. Standard with Graphite glide sleeves only. Metal surfaces are available chromed.



ZC2M15		15" seat height.	332.00	116.20	112.88	101.26	96.28	92.96	88.31	1
ZC2M18	1	18" seat height.	372.00	130.20	126.48	113.46	107.88	104.16	98.95	1
	pg. 21									ı

#### ZUMA® SERIES - 4-Leg Stack Chairs with Civitas Leg Frame

Tubular steel frame, one-piece molded polypropylene shell. Optional configurations include locking swivel casters and a flame retardant additive. The flame retardant additive has been tested and meet the acceptance criteria of California TB-133. Compliance with 527 CMR, Section 29 requires regulated seating (including molded seating) to meet the flammability test criteria of California TB-133. Nylon-base swivel glides. NOTE: For standard and optional glides, glide sleeves are available only in Virco's Graphite color.



CZ18	/	18" seat height.	210.00	73.50	71.40	64.05	60.90	58.80	55.86	4
	pg. 2	0								
Optional Configuration	IS - Available with	6 - 8 weeks lead time unless stated otherwise	e.							
Casters - Add "C" to model no. (e	e.g., CZ18C).		50.00	17.50	17.00	15.25	14.50	14.00	13.30	
Flame Retardant Additive - Add '	"FR" to model no. (e	g., CZ18FR).	50.00	17.50	17.00	15.25	14.50	14.00	13.30	

# ZUMA® SERIES - Floor Rocker

Ergonomically contoured polypropylene shell with a color-coordinated base. The base is covered with a non-marring black padded cushion for a smooth rock. Rockers provide a gentle back-and-forth motion and encourage healthy sitting. Approximate seat height is 51/4".



58

ZFLROCK15		<b>√</b> pg. 20	K - 4th Grade. Overall dimensions: 16"W x 21"D x 171/4"H.	215.00	75.25	73.10	65.58	62.35	60.20	57.19	1	
ZFLROCK18	<b>√</b> pg. 5	<b>√</b> pg. 20	5th Grade and up. Overall dimensions: 18"W x 221/2"D x 191/2"H.	236.00	82.60	80.24	71.98	68.44	66.08	62.78	1	

Products on this page are Greenguard® certified.



CLASSROOM	l FUI	RNIT	URE						SOLD IN F	FULL CARTONS	SONLY
				List Price			(Tailgate I	Net Price)			Units
	Quick	Classroom		F.O.B.	\$0-	\$1,001-	\$4,001-	\$15,001-	\$40,001-	\$100,001-	Per
Model No.	Ship	Basics	Description	Warehouse	\$1,000	\$4,000	\$15,000	\$40,000	\$100,000	\$250,000	Ctn.

## **ZUMA® SERIES - Rocking Chairs**

Tubular steel frame, one-piece molded polypropylene shell with color-coordinated glides. Optional configurations include armrests and a flame retardant additive. The flame retardant additive has been tested and meet the acceptance criteria of California TB-133. Compliance with 527 CMR, Section 29 requires regulated seating (including molded seating) to meet the flammability test criteria of California TB-133. Four nylon glides, two of which cover the ends of the frame tubes. Recommended for use on carpeted surfaces only; however, an optional factory-installed felt strip on the bottom of each leg is available for flooring applications where a felt contact surface is appropriate. Models are available with optional rear bump glides designed for environments where limited motion may be desired, such as areas for children with severe sensory integration problems or Autism. Models with the optional rear bump glides come standard with Graphite color glides. Metal surfaces are available chromed.

1		
-	7	,

ZRUCK 13			13 seatheight.	301.00	105.33	102.34	91.01	07.29	04.20	00.07	4
		pg. 20									
ZROCK15		1	15" seat height.	307.00	107.45	104.38	93.64	89.03	85.96	81.66	2
		pg. 20									
ZROCK18	1	1	17%" seat height.	331.00	115.85	112.54	100.96	95.99	92.68	88.05	2
	pg. 6	pg. 20									
Optional Configuration	<b>ns</b> - Availab	le with a 6	- 8 weeks lead time unless stated otherwise.								
Armrosta Add "A" to model no	/a = 700C	V124) Only	available in Cranbite cales	20.00	10.50	10.20	0.15	0.70	0.40	700	

Armrests - Add "A" to model no. (e.g., ZROCK13A). Only available in Graphite color.	30.00	10.50	10.20	9.15	8.70	8.40	7.98	
Bump Glides - Add "BG" to model no. (e.g., ZROCK18BG).	No Upcharge							
Felt Strip on Each Leg - Add "FG" to model no. (e.g., ZROCK18FG).	No Upcharge							
Flame Retardant Additive - Add "FR" to model no. (e.g., ZROCK15FR)	50.00	17.50	17.00	15.25	14.50	14.00	13.30	

#### ZUMA® SERIES - Cantilever Chairs

Tubular steel frame, one-piece molded polypropylene shell. Optional configurations include armrests, a bookrack for 15<sup>13</sup>%" and 18%" seat height only, and a flame retardant additive. The flame retardant additive has been tested and meet the acceptance criteria of California TB-133. Compliance with 527 CMR, Section 29 requires regulated seating (including molded seating) to meet the flammability test criteria of California TB-133. Four nylon, swiveling, self-leveling nylon-base glides, two of which cover the ends of the frame tubes. Optional swiveling, self-leveling steel-base and felt-base glides are available. Metal surfaces are available chromed or with a powder coat finish. Standard with Graphite color glides only.



ZCANT13		1315%" seat height.	215.00	75.25	73.10	65.58	62.35	60.20	57.19	2
ZCANT15	1	15¹¾6" seat height.	226.00	79.10	76.84	68.93	65.54	63.28	60.12	2
	pg. 20									
ZCANT18	1	181/s" seat height.	247.00	86.45	83.98	75.34	71.63	69.16	65.70	2
	pg. 20									
Optional Configuration	<b>IS</b> - Available with a	6 - 8 weeks lead time unless stated otherwise.								
Armrests - Add "A" to model no.	Armrests - Add "A" to model no. (e.g., ZCANT18A). (For 18" seat height) Only available in Graphite color.				10.20	9.15	8.70	8.40	7.98	
Bookrack - Add "BR" to model no. (e.g., ZCANT15BR). (For 15" and 18" seat heights)			30.00	10.50	10.20	9.15	8.70	8.40	7.98	
Flame Retardant Additive - Add "FR" to model no. (e.g., ZCANT13FR)				17.50	17.00	15.25	14.50	14.00	13.30	

#### **ZUMA® SERIES - Stacking Cantilever Chairs**

Tubular steel frame, one-piece molded polypropylene shell. Recommend chairs stack 4 high. Under-seat bumpers protect contact surfaces and allow chair to easily rest on table/desk surface. Four nylon, swiveling, self-leveling nylon-base glides, two of which cover the ends of the frame tubes. Optional swiveling, self-leveling steel-base and felt-base glides are available. Metal surfaces are available chromed or with a powder coat finish. Standard with Graphite color glides only.



ZSTCANT13		13" seat height.	242.00	84.70	82.28	73.81	70.18	67.76	64.37	4
ZSTCANT15	1	15" seat height.	252.00	88.20	85.68	76.86	73.08	70.56	67.03	4
	pg. 21									
ZSTCANT18	1	18" seat height.	273.00	95.55	92.82	83.27	79.17	76.44	72.62	4
	pg. 21									

#### **ZUMA® SERIES - R2M (Room to Move) Mobile Task Chairs**

Ergonomically contoured polypropylene shell, a pneumatic cylinder. Chair moves with you to help activate your best sitting position. With an ergonomic seat secured by four air coils that flex and compress as you move, the chair provides controlled movement in all directions from front-to-back, side-to-side and in-between. Chair swivels 360°. Pedestal base has a five-prong construction. Five 2" diameter, dual-wheel, hooded swivel casters. The flame retardant additive has been tested and meet the acceptance criteria of California TB-133. Compliance with 527 CMR, Section 29 requires regulated seating (including molded seating) to meet the flammability test criteria of California TB-133. Optional 5-pack of fixed glides and 5-pack of soft-wheel casters are available.



ZR2MTASK18		16"-19" seat height.	547.00	191.45	185.98	166.84	158.63	153.16	145.50	1
UGLIDE		Optional Fixed Glides (5 pack).	50.00	177.45	172.38	154.64	147.03	141.96	134.86	1
U9024CAST		Optional Soft-Wheel Casters (5 pack).	75.00	17.50	17.00	15.25	14.50	14.00	13.30	1

ZUMA Series continued on page 60.



CLASSROOM	1 FUI	RNIT	URE						SOLD IN F	ULL CARTONS	SONLY
				List Price	(Tailgate Net Price)						Units
	Quick	Classroom		F.O.B.	\$0-	\$1,001-	\$4,001-	\$15,001-	\$40,001-	\$100,001-	Per
Model No.	Ship	Basics	Description	Warehouse	\$1,000	\$4,000	\$15,000	\$40,000	\$100,000	\$250,000	Ctn.

# **ZUMA® SERIES - Mobile Task Chairs**

One-piece molded polypropylene shell, a pneumatic cylinder. Chair swivels 360°. Pedestal base has a five-prong construction. Five 2" diameter, dual-wheel, hooded swivel casters. Optional configurations include armrests and a flame retardant additive. The flame retardant additive has been tested and meet the acceptance criteria of California TB-133. Compliance with 527 CMR, Section 29 requires regulated seating (including molded seating) to meet the flammability test criteria of California TB-133. Optional 5-pack of fixed glides and 5-pack of soft-wheel casters are available.



seasing (measure seasing), to meet the manual of the measure of part of measure o											
ZTASK15			14"-17" seat height.	449.00	157.15	152.66	136.95	130.21	125.72	119.43	1
ZTASK18	1	1	16"-20½" seat height.	507.00	177.45	172.38	154.64	147.03	141.96	134.86	1
	pg. 6	pg. 21									
UGLIDE			Optional Fixed Glides (5 pack).	50.00	17.50	17.00	15.25	14.50	14.00	13.30	1
U9024CAST			Optional Soft-Wheel Casters (5 pack).	75.00	26.25	25.50	22.88	21.75	21.00	19.95	1
Optional Configuration	<b>IS</b> - Availab	le with a 6 -	8 weeks lead time unless stated otherwise.								
Armrests - Add "A" to model no. (e.g., ZTASK18A). Available on model ZTASK18 only. Only available in Graphite color.			30.00	10.50	10.20	9.15	8.70	8.40	7.98		
Flame Retardant Additive - Add "FR" to model no. (e.g., ZTASK15FR)					17.50	17.00	15.25	14.50	14.00	13.30	

#### **ZUMA® SERIES - Lab Stools (Adjustable-Height)**

One-piece molded polypropylene shell, a pneumatic cylinder. Chair swivels 360°. Pedestal base has a five-prong construction. Adjustable 18" diameter Chrome footring. Five 2" diameter, dual-wheel, hooded swivel casters. Seat height adjusts from 19½" to 27"; the footring is adjustable from 8" to 14". The overall height is adjustable from 34½" to 42". Optional configurations include a flame retardant additive. The flame retardant additive has been tested and meet the acceptance criteria of California TB-133. Compliance with 527 CMR, Section 29 requires regulated seating (including molded seating) to meet the flammability test criteria of California TB-133. Optional 5-pack of fixed glides and 5-pack of soft-wheel casters are available.



ZLAB	1	1	19½"-27" seat height.	586.00	205.10	199.24	178.73	169.94	164.08	155.88	1
	pg. 6	pg. 21									
UGLIDE			Optional Fixed Glides (5 pack).	50.00	17.50	17.00	15.25	14.50	14.00	13.30	1
U9024CAST			Optional Soft-Wheel Casters (5 pack).	75.00	26.25	25.50	22.88	21.75	21.00	19.95	1
Optional Configurations - Available with a 6 - 8 weeks lead time unless stated otherwise.											
Flame Retardant Additive - Add "FR" to model no. (e.g., ZLABFR)					17.50	17.00	15.25	14.50	14.00	13.30	

### **ZUMA® SERIES - Lab Stools (Fixed-Height)**

Tubular steel frame, one-piece molded polypropylene shell. Self-returning swivel seat rotates approximately 180°. Optional configurations include a flame retardant additive. The flame retardant additive has been tested and meet the acceptance criteria of California TB-133. Compliance with 527 CMR, Section 29 requires regulated seating (including molded seating) to meet the flammability test criteria of California TB-133. Nylon-base swivel glides. Optional steel-base and felt-base glides are available. Metal surfaces are available chromed or with a powder coat finish.



ZU18LS		18%" seat height.	449.00	157.15	152.66	136.95	130.21	125.72	119.43	1		
ZU21LS		21%" seat height.	463.00	162.05	157.42	141.22	134.27	129.64	123.16	1		
Optional Configuration	Optional Configurations - Available with a 6 - 8 weeks lead time unless stated otherwise.											
Flame Retardant Additive - Add "FR" to model no. (e.g., ZU18LSFR)				17.50	17.00	15.25	14.50	14.00	13.30			

# ZUMA® SERIES - Chair Desks (193/8" x 253/8" Bowfront Top)

Tubular steel frame, one-piece molded polypropylene shell. Models are available with an FRW™ hard plastic work surface. Optional configurations include a backpack hanger and a left-handed work surface. Available with or without a steel-rod bookrack. Nylon-base swivel glides. Optional steel-base and felt-base glides are available. Metal surfaces are available chromed or with a powder coat finish. Overall dimensions: 37%"D x 25%"W x 32%"H. Body Clearance: 16½".

721.00

252.35

245.14

219.91

209.09

201.88



ZCOBRM

ZCONBRM		<b>✓</b>	Right-handed, no bookrack.	669.00	234.15	227.46	204.05	194.01	187.32	177.95	2	
		pg. 21										
<b>Optional Configurations</b> - Available with a 6 - 8 weeks lead time unless stated otherwise.												
Backpack Hanger - Add "BH" to	20.00	7.00	6.80	6.10	5.80	5.60	5.32					
Left-Handed - Add "LH" to model no. (e.g., ZCOLHBRM).				No Upcharge								

## ZUMA® SERIES - SledCombo® Chair Desks (18%" x 25" Bowfront Top)

Right-handed, bookrack.

Tubular steel frame, one-piece molded polypropylene shell. Models are available with an FRW™ hard plastic work surface. A convenient double-entry configuration allows easy seat access from either side of the unit. Optional configurations include a backpack hanger. Available with or without a steel-rod bookrack. Four non-adjustable nylon glides. Seat height is 18". Overall dimensions: 39%"D x 25"W x 33"H. Body Clearance: 16¼".



·												
ZSLEDBRM		Book	okrack.	714.00	249.90	242.76	217.77	207.06	199.92	189.92	1	
ZSLEDNBRM		No b	bookrack.	683.00	239.05	232.22	208.32	198.07	191.24	181.68	1	
Optional Configuration	Optional Configurations - Available with a 6 - 8 weeks lead time unless stated otherwise.											
Backpack Hanger - Add "BH" to model no. (e.g., ZSLEDBRBHM).				20.00	7.00	6.80	6.10	5.80	5.60	5.32		

CLASSROOM	I FUI	RNIT	URE						SOLD IN F	ULL CARTONS	SONLY
				List Price			(Tailgate I	Net Price)			Units
	Quick	Classroom		F.O.B.	\$0-	\$1,001-	\$4,001-	\$15,001-	\$40,001-	\$100,001-	Per
Model No.	Ship	Basics	Description	Warehouse	\$1,000	\$4,000	\$15,000	\$40,000	\$100,000	\$250,000	Ctn.

# ZUMA® SERIES - Articulating Tablet Arm Chair Desks (211/4" x 15" x 105/8" Top)

Tubular steel frame, one-piece molded polypropylene shell. Models are available with a plywood-core high-pressure laminate work surface with beveled and lacquer-sealed edges. Optional configurations include a left-handed work surface. Nylon-base swivel glides. Optional steel-base and felt-base glides are available. Metal surfaces are available chromed or with a powder coat finish. Seat height is 18". Overall dimensions: 32", "H x 22", "W x 28", "H. Body Clearance: 15".

		-									
	ZU418TABR		21¼" x 15" x 10¾" articulating tablet arm, right- handed, bookrack.	697.00	243.95	236.98	212.59	202.13	195.16	185.40	1
14											

**Optional Configurations** - Available with a 6 - 8 weeks lead time unless stated otherwise.

Left-Handed - Add "LH" to model no. (e.g., ZU418TABRLH). No Upcharge

# ZUMA® SERIES - Fixed Tablet Arm Chair Desks (221/16" x 241/4" x 71/4" Top)

Tubular steel frame, one-piece molded polypropylene shell. Models are available with a plywood-core high-pressure laminate work surface with beveled and lacquer-sealed edges. Optional configurations include a left-handed work surface. Nylon-base swivel glides. Optional steel-base and felt-base glides are available. Standard with Graphite glide sleeves only. Metal surfaces are available chromed or with a powder coat finish. Seat height is 18". Overall dimensions: 32\%"D x 22"W x 32\%"H. Body Clearance: 16".

ZU418TAFBR 21¾" x 22¼" x 7¼" fixed tablet arm, right-handed, bookrack. 550.00 192.50 187.00 167.75 159.50 154.00 146.30	1
---	---

**Optional Configurations** - Available with a 6 - 8 weeks lead time unless stated otherwise.

Left-Handed - Add "LH" to model no. (e.g., ZU418TAFBRLH). No Upcharge

### ZUMA® SERIES - Chair Desks (19¾" x 25¾" Top) with Civitas Frame

Tubular steel frame, one-piece molded polypropylene shell. Models are available with a particleboard-core high-pressure laminate work surface with beveled and lacquer-sealed edges. Optional configurations include an FRW ™ hard plastic work surface and a left-handed work surface. Available with or without a steel-rod bookrack and backpack hanger. Nylon-base swivel glides. Optional steel-base and felt-base glides are available. Metal curfaces are available, through or with a powder cost finish. Seat height in 18%"

ale available. Ivietal sullaces al	te available. Metal surfaces are available Unionieu of with a powder toat missir. Seat neight is 10%.											
CCZ1		Laminate top, bookrack, right-handed.	586.00	205.10	199.24	178.73	169.94	164.08	155.88	2		
CCZ2		Laminate top, bookrack, backpack hanger, right-handed.	607.00	212.45	206.38	185.14	176.03	169.96	161.46	2		
CCZ3		Laminate top, no bookrack, right-handed.	554.00	193.90	188.36	168.97	160.66	155.12	147.36	2		
CCZ4		Laminate top, no bookrack, backpack hanger, right-handed.	575.00	201.25	195.50	175.38	166.75	161.00	152.95	2		
Optional Configuration	<b>15</b> - Available with a 6	- 8 weeks lead time unless stated otherwise.										
Hard Plastic Top - Add "M" to model no. (e.g., CCZ1M).         60.00         21.00         20.40         18.30         17.40         16.80         15.96												
Left-Handed - Add "LH" to model no. (e.g., CCZ1LH).  No Upcharge												

#### **ZUMA® SERIES - Agile Combo Units (193/8" x 253/8" Top)**

Tubular steel frame, ergonomically contoured polypropylene shell, twin-wheel soft caster on each front leg for enhanced mobility and a compression-brake ("sit-lock") feature. Models are available with a particleboard-core high-pressure laminate work surface with beveled and lacquer-sealed edges. Optional configurations include an FRW ™ hard plastic work surface and a left-handed work surface. Available with or without a steel-rod bookrack and backpack hanger. Each rear leg shall have a rubber-base swivel glide.

Metal surfaces are available chromed or with a powder coat finish. Seat height is 17½". 36¾"D x 25¾"W x 32½"H. Body Clearance: 16½".

		•	——————————————————————————————————————		*						
ACZ1			Laminate top, bookrack, right-handed.	483.00	169.05	164.22	147.32	140.07	135.24	128.48	2
ACZ2			Laminate top, bookrack, right-handed, backpack hanger.	504.00	176.40	171.36	153.72	146.16	141.12	134.06	2
ACZ3			Laminate top, no bookrack, right-handed.	452.00	158.20	153.68	137.86	131.08	126.56	120.23	2
ACZ4			Laminate top, no bookrack, right-handed, backpack hanger.	473.00	165.55	160.82	144.27	137.17	132.44	125.82	2
<b>Optional Configuration</b>	<b>1S</b> - Availab	le with a 6	- 8 weeks lead time unless stated otherwise.								
Hard Plastic Top - Add "M" to mo	odel no. (e.g.	, ACZ1M).		60.00	21.00	20.40	18.30	17.40	16.80	15.96	

# ZUMA® SERIES - Agile Combo Units (32½"W x 19%"D Top) Collaborative Learning Top with Civitas Frame

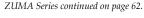
Tubular steel frame, ergonomically contoured polypropylene shell, twin-wheel soft caster on each front leg for enhanced mobility and a compression-brake ("sit-lock") feature. Models are available with a particleboard-core high-pressure laminate work surface with beveled and lacquer-sealed edges. Optional configurations include an FRW™hard plastic work surface and a left-handed work surface. Available with or without a steel-rod bookrack and backpack hanger. Each rear leg shall have a rubber-base swivel glide. Metal surfaces are available chromed or with a powder coat finish. Seat height is 17½".

No Upcharge

without a steer-fou booklack and backpack nanger. Lacri learley shan have a tubber-base swiver gride. I wetar surface are available chrome of which a powder toat mish. Seat neight is 17/2.												
ACCZ1CT			Laminate top, bookrack, right-handed.	495.00	173.25	168.30	150.98	143.55	138.60	131.67	2	
ACCZ2CT			Laminate top, bookrack, backpack hanger, right-handed.	516.00	180.60	175.44	157.38	149.64	144.48	137.26	2	
ACCZ3CT			Laminate top, no bookrack, right-handed.	463.00	162.05	157.42	141.22	134.27	129.64	123.16	2	
ACCZ4CT			Laminate top, no bookrack, backpack hanger, right-handed.	484.00	169.40	164.56	147.62	140.36	135.52	128.74	2	
Optional Configuration	<b>15</b> - Availab	le with a 6 -	- 8 weeks lead time unless stated otherwise.									
Hard Plastic Top - Add "M" to model no. (e.g., ACCZ1CTM).         60.00         21.00         20.40         18.30         17.40         16.80         15.96												
Left-Handed - Add "LH" to model no. (e.a., ACCZ1LHCT).  No Upcharae												







Left-Handed - Add "LH" to model no. (e.g., ACZ1LH).



CLASSROOM	I FUF	RNIT	URE						SOLD IN F	ULL CARTONS	ONLY
				List Price			(Tailgate I	Net Price)			Units
	Quick	Classroom		F.O.B.	\$0-	\$1,001-	\$4,001-	\$15,001-	\$40,001-	\$100,001-	Per
Model No.	Ship	Basics	Description	Warehouse	\$1,000	\$4,000	\$15,000	\$40,000	\$100,000	\$250,000	Ctn.

# ZUMA® SERIES - Chair Desks (197/8" x 321/2" Top) Collaborative Learning Top

Tubular steel frame, one-piece molded polypropylene shell. Work surface is hexagon-shaped to support collaborative grouping of desks. Models are available with a particleboard-core high-pressure laminate work surface with beveled and lacquer-sealed edges. Optional configurations include a cup holder, an FRW™ hard plastic work surface, a left-handed work surface, and work surfaces with a urethane-based Sure Edge® finish. Available with or without a steel-rod bookrack and backpack hanger. Standard with Graphite glide sleeves only. Metal surfaces are available chromed or with a powder coat finish.

ZC1CT		Laminate top, bookrack, right-handed.	732.00	256.20	248.88	223.26	212.28	204.96	194.71	2	
ZC2CT		Laminate top, bookrack, backpack hanger, right-handed.	753.00	263.55	256.02	229.67	218.37	210.84	200.30	2	
ZC3CT		Laminate top, no bookrack, right-handed.	700.00	245.00	238.00	213.50	203.00	196.00	186.20	2	
ZC4CT		Laminate top, no bookrack, backpack hanger, right-handed.	721.00	252.35	245.14	219.91	209.09	201.88	191.79	2	
Optional Configuration	<b>15</b> - Available with a d	6 - 8 weeks lead time unless stated otherwise.									
Cup Holder - Add "C" to model n	no. (e.g., ZC1CTC).		45.00	15.75	15.30	13.73	13.05	12.60	11.97		
Hard Plastic Top - Add "M" to mo	Hard Plastic Top - Add "M" to model no. (e.g., ZC1CTM).				20.40	18.30	17.40	16.80	15.96		
Left-Handed - Add "LH" to mode	el no. (e.g., ZC1LHCT).	<u> </u>	No Upcharge	•							
Sure Edge Finish - Add "AE" to n	nodel no. (e.g., ZC1CTA	E).	Add 15% to t	he base model	no. See How to	Order for more	info.				

# ZUMA® SERIES - Agile Combo Units (197/8" x 321/2" Top) Collaborative Learning Top

Tubular steel frame, ergonomically contoured polypropylene, twin-wheel soft caster on each front leg for enhanced mobility and a compression-brake ("sit-lock") feature. Work surface is hexagon-shaped to support collaborative grouping of desks. Models are available with a particleboard-core high-pressure laminate work surface with beveled and lacquer-sealed edges. Optional configurations include a cup holder, an FRW™ hard plastic work surface, a left-handed work surface, and work surfaces with a urethane-based Sure Edge® finish. Available with or without a steel-rod bookrack and backpack hanger. Each rear leg shall have a rubber-base swivel glide. Metal surfaces are available chromed or with a powder coat finish.



ACZ1CT			Laminate top, bookrack, right-handed.	546.00	191.10	185.64	166.53	158.34	152.88	145.24	2
ACZ2CT			Laminate top, bookrack, backpack hanger, right-handed.	567.00	198.45	192.78	172.94	164.43	158.76	150.82	2
ACZ3CT			Laminate top, no bookrack, right-handed.	515.00	180.25	175.10	157.08	149.35	144.20	136.99	2
ACZ4CT			Laminate top, no bookrack, backpack hanger, right-handed.	536.00	187.60	182.24	163.48	155.44	150.08	142.58	2
Optional Configuration	15 - Available	with a 6 -	8 weeks lead time unless stated otherwise.								
Cup Holder - Add "C" to model r	no. (e.g., ACZ1	СТС).		45.00	15.75	15.30	13.73	13.05	12.60	11.97	
Hard Plastic Top - Add "M" to mo		60.00	21.00	20.40	18.30	17.40	16.80	15.96			
Left-Handed - Add "LH" to mode	Left-Handed - Add "LH" to model no. (e.g., ACZ1LHCT).  No Upcharge										
Sure Edge Finish - Add "AE" to n	ure Edge Finish - Add "AE" to model no. (e.g., ACZ1CTAE).  Add 15% to the base model no. See How to Order for more info.										

# **ZUMA® SERIES - Student Desks (20"D x 261/8"W Top)**

Tubular steel frame, rectangular Fortified Recycled Wood™ (FRW™) hard plastic work surface which includes a pencil groove. Available with a 30", 22"-34"H and 29"-41" adjustable table height. Legs are available chromed or with a powder coat finish. Nylon-base swivel glide. Optional steel-base and felt-base glides are available.

Optional configurations include the following:

Chrome Backpack Hanger: Steel rod with a mounting plate, attached to the underside of the work surface. (BH)

Casters: Two front legs with casters. (Only available on model ZADJ2026M). (C2)

Paper/Pencil Tray: A plastic paper/pencil tray is available for use with the book basket. (BRT)

Plastic Book Box: A 17½"W x 16"D x 4¼"H rectangular book box consisting of molded polypropylene. (BOX)

Wire Book Basket: An all-steel, open-view, book basket measuring 4"H x 18"W x 15"D. (BR)



VIII DOOK BUSKEL. All all Steel,	to Substitution and the substitution of the substitution and the substit										
Z202630M			20"D x 261/2"W x 30"H.	403.00	141.05	137.02	122.92	116.87	112.84	107.20	2
ZADJ2026M	1	1	20"D x 261/2"W x 22"-34"H.	372.00	130.20	126.48	113.46	107.88	104.16	98.95	2
	pg. 5	pg. 21									
Z2026SUM			20"D x 261/2"W x 29"-41"H.	414.00	144.90	140.76	126.27	120.06	115.92	110.12	2
Optional Configuration	8 weeks lead time unless stated otherwise.										
Backpack Hanger - Add "BH" to	model no. (e	e.g., Z20263	ОВНМ).	20.00	7.00	6.80	6.10	5.80	5.60	5.32	
Casters (two front leg casters) - A ZADJ2026M)	Add "C2" to r	nodel no. (e	.g., ZADJ2026MC2). (Only available on model	25.00	8.75	8.50	7.63	7.25	7.00	6.65	
Paper/Pencil Tray - Add "BRT" to	Paper/Pencil Tray - Add "BRT" to model no. (e.g., Z202630BRTM).					17.00	15.25	14.50	14.00	13.30	
Plastic Book Box - Add "BOX" to	26BOXM).	30.00	10.50	10.20	9.15	8.70	8.40	7.98			
Wire Book Basket - Add "BR" to	model no. (e	.g., Z20263	OBRM).	30.00	10.50	10.20	9.15	8.70	8.40	7.98	

CLASSROOM	l FUI	RNIT	URE						SOLD IN F	ULL CARTONS	SONLY
				List Price			(Tailgate I	Net Price)			Units
	Quick	Classroom		F.O.B.	\$0-	\$1,001-	\$4,001-	\$15,001-	\$40,001-	\$100,001-	Per
Model No.	Ship	Basics	Description	Warehouse	\$1,000	\$4,000	\$15,000	\$40,000	\$100,000	\$250,000	Ctn.

# ZUMA® SERIES - Student Desks (22¾"D x 31%"W Top)

Tubular steel frame, rectangular Fortified Recycled Wood™ (FRW™) hard plastic work surface which includes a pencil groove. 30" table height. Legs are available chromed or with a powder coat finish. Nylon-base swivel glide. Optional steel-base and felt-base glides are available.

Optional configurations include the following:

Chrome Backpack Hanger: Steel rod with a mounting plate, attached to the underside of the work surface. (BH)

Paper/Pencil Tray: A plastic paper/pencil tray is available for use with the book basket. (BRT)

Plastic Book Box: A 17½"W x 16"D x 4¾"H rectangular book box consisting of molded polypropylene. (BOX)

Wire Book Basket: An all-steel, open-view, book basket measuring 4"H x 18"W x 15"D. (BR)



Z203130M	30M 22%"D x 31%"W x 30"H.				158.20	153.68	137.86	131.08	126.56	120.23	2
ZADJ2031M	ADJ2031M 22¾"D x 31¾"W x 22"-34"H.				147.00	142.80	128.10	121.80	117.60	111.72	2
Optional Configurations - Available with a 6 - 8 weeks lead time unless stated otherwise.											
Backpack Hanger - Add "BH" to I	ОВНМ).	20.00	7.00	6.80	6.10	5.80	5.60	5.32			
Paper/Pencil Tray - Add "BRT" to model no. (e.g., Z203130BRTM).					17.50	17.00	15.25	14.50	14.00	13.30	
Plastic Book Box - Add "BOX" to model no. (e.g., ZADJ2031BOXM).				30.00	10.50	10.20	9.15	8.70	8.40	7.98	
Wire Book Basket - Add "BR" to model no. (e.g., Z203130BRM).				30.00	10.50	10.20	9.15	8.70	8.40	7.98	

# **ZUMA® SERIES - ZBOOM Desks (28" x 28" Top)**

Tubular steel frame, boomerang-shaped work surface. Models are available with a particleboard-core high-pressure laminate work surface with a T-mold edge banding or an optional FRW™ hard plastic work surface. Work surface enables 4-desk clusters for collaborative learning activities. Models come standard with a 22" to 34" top-height adjustment range. Metal surfaces are available chromed or with a powder coat finish. Nylon-base swivel glides. Optional steel-base and felt-base glides are available.

Optional configurations include the following:

Chrome Backpack Hanger: Steel rod with a mounting plate, attached to the underside of the work surface. (BH)

Caster: A single caster is available only for the desk's middle leg; this single caster is not available for use with desks having stand-up height legs. Use of the caster increases the height range from 22".34" to 23".34" to 23".34

Paper/Pencil Tray: A plastic paper/pencil tray is available for use with the book basket. (BRT)

Plastic Book Box: A 171/2"W x 16"D x 41/4"H rectangular book box consisting of molded polypropylene. (BB)

Stand-Up Height: An optional stand-up height top range of 29"-41". (SU)

Stand-Up Height Leg Brace: An arched, tubular steel leg brace is available for use only with optional stand-up height models. Use of the leg brace reduces the height range from 29"-41" to 31"-41". Leg brace components are only available with a powder coat finish. (LB)

Tote Tray: A 3" clear deep plastic tote tray is available and includes attachment rails and fasteners for mounting the tote tray beneath a desk top. (TT)

Wire Book Basket: An all-steel, open-view, book basket measuring 4"H x 18"W x 15"D. (BR)



ZBOOM			Laminated top.	383.00	134.05	130.22	116.82	111.07	107.24	101.88	2
Optional Configuration	<b>IS</b> - Available ı	with a 6 - 8	weeks lead time unless stated otherwise.								
Backpack Hanger - Add "BH" to I	model no. (e.g.,	, ZBOOMBI	Н).	20.00	7.00	6.80	6.10	5.80	5.60	5.32	
Caster - Add "C" to model no. (e.	g., ZBOOMC).			50.00	17.50	17.00	15.25	14.50	14.00	13.30	
Gang Brackets - Add "G" to mode	Gang Brackets - Add "G" to model no. (e.g., ZBOOMG).					7.48	6.71	6.38	6.16	5.85	
Hard Plastic Top - Add "M" to mo	60.00	21.00	20.40	18.30	17.40	16.80	15.96				
Paper/Pencil Tray - Add "BRT" to model no. (e.g., ZBOOMBRT).					17.50	17.00	15.25	14.50	14.00	13.30	
Plastic Book Box - Add "BB" to m	odel no. (e.g., l	ZBOOMBB)	).	30.00	10.50	10.20	9.15	8.70	8.40	7.98	
Stand-Up Height - Add "SU" to n	nodel no. (e.g.,	ZBOOMSU,	).	40.00	14.00	13.60	12.20	11.60	11.20	10.64	
Stand-Up Height Leg Brace - Add	30.00	10.50	10.20	9.15	8.70	8.40	7.98				
Tote Tray - Add "TT" to model no.	30.00	10.50	10.20	9.15	8.70	8.40	7.98				
Wire Book Basket - Add "BR" to I	30.00	10.50	10.20	9.15	8.70	8.40	7.98				

# **ZUMA® SERIES - Wheelchair Height ZBOOM Desks (33" x 33" Top)**

Tubular steel frame, boomerang-shaped work surface. Models are available with a particleboard-core high-pressure laminate work surface with a F-mold edge banding. Work surface enables 4-desk clusters for collaborative learning activities. Models come standard with a 22%" to 34%" top-height adjustment range. Metal surfaces are available chromed or with a powder coat finish. Nylon-base swivel glides. Optional steel-base and felt-base glides are available.

Optional configurations include the following:

Caster: A single caster is available only for the desk's middle leg.

Gang Brackets: These consist of two steel plates with a strip of 3M® Dual Lock fastener adhered to each; two gang brackets are secured to the underside of the work surface along the edges. Ganging takes place by fastening the gang brackets of adjoining desks. Paper/Pencil Tray: A plastic paper/pencil tray is available for use with the book basket.

Plywood Laminate top with 1" reveal bevel up edge profile.

ZBOOMW			Laminated top with T-mold banding, 22%"- 34%"H.	425.00	148.75	144.50	129.63	123.25	119.00	113.05	2
Optional Configuration	Ptional Configurations - Available with a 6 - 8 weeks lead time unless stated otherwise.										
Caster - Add "C" to model no. (e.	NC).		50.00	17.50	17.00	15.25	14.50	14.00	13.30		
Gang Brackets - Add "G" to mod	iang Brackets - Add "G" to model no. (e.g., ZBOOMWG).				7.70	7.48	6.71	6.38	6.16	5.85	
Plywood Laminate top with 1" reveal bevel up edge profile - Add "PLT2" to model no. (e.g., ZBOOMWPLT2).				60.00	21.00	20.40	18.30	17.40	16.80	15.96	



CLASSROOM	I FUF	RNIT	URE						SOLD IN F	FULL CARTONS	S ONLY
				List Price	(Tailgate Net Price)						
	Quick	Classroom		F.O.B.	\$0-	\$1,001-	\$4,001-	\$15,001-	\$40,001-	\$100,001-	Per
Model No.	Ship	Basics	Description	Warehouse	\$1,000	\$4,000	\$15,000	\$40,000	\$100,000	\$250,000	Ctn.

# ZUMA® SERIES - ZBOOM Desks with 5000 Series Legs (28" x 28" Top)

Tubular steel thick profile legs, boomerang-shaped work surface. Models are available with a particleboard-core high-pressure laminate work surface with a T-mold edge banding or an optional FRW™ hard plastic work surface. Work surface enables 4-desk clusters for collaborative learning activities. Models come standard with a 30" fixed-height. Metal surfaces are available with a powder coat finish. Optional configurations include the following:

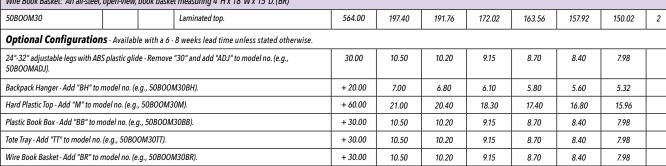
Adjustable Legs: 24" to 32" adjustable legs with ABS plastic glides. Upper legs have a powder coat finish with chrome lower legs. (ADJ)

Chrome Backpack Hanger: Steel rod with a mounting plate, attached to the underside of the work surface. (BH)

Plastic Book Box: A 171/2 "W x 16"D x 41/4"H rectangular book box consisting of molded polypropylene. (BB)

Tote Tray: A 3" clear deep plastic tote tray is available and includes attachment rails and fasteners for mounting the tote tray beneath a desk top. (TT)

Wire Book Basket: An all-steel, open-view, book basket measuring 4"H x 18"W x 15"D. (BR)



# ZUMA® SERIES - 2-Student Desks (22"D x 60"W Top)

Tubular steel frame. Models are available with a 25%", 27%" or 29%" fixed-height. Models come with an 1½" thick particleboard-core high-pressure laminate work surface with 1½" profile T-mold edge banding. Metal surfaces are available chromed or with a powder coat finish. Nylon-base swivel glides.

Optional configurations include the following:

Chrome Backpack Hanger: Steel rod with a mounting plate, attached to the underside of the work surface. (BH)

Paper/Pencil Tray: A plastic paper/pencil tray is available for use with the book basket. (BRT)

Plastic Book Box: A 17½"W x 16"D x 4¼"H rectangular book box consisting of molded polypropylene. (BOX)

Wire Book Basket: An all-steel, open-view, book basket measuring 4"H x 18"W x 15"D. (BR)

wife book backet. All all-steet, Open-view, Dook basket measuring 4 m x 10 w x 10 D. (bit)													
ZDESK226025			25%" fixed height.	759.00	265.65	258.06	231.50	220.11	212.52	201.89	1		
ZDESK226027			27%" fixed height.	764.00	267.40	259.76	233.02	221.56	213.92	203.22	1		
ZDESK226029	29%" fixed height.	775.00	271.25	263.50	236.38	224.75	217.00	206.15	1				
Optional Configurations - Available with a 6 - 8 weeks lead time unless stated otherwise.													
Backpack Hanger - Add "BH" to model no. (e.g., ZDESK226025BH).					7.00	6.80	6.10	5.80	5.60	5.32			
Paper/Pencil Tray - Add "BRT" to model no. (e.g., ZDESK226025BRT).			50.00	17.50	17.00	15.25	14.50	14.00	13.30				
Plastic Book Boxes - Add "BOX" to model no. (e.g., ZDESK226025BOX).			30.00	10.50	10.20	9.15	8.70	8.40	7.98				
Wire Book Basket - Add "BR" to	Nire Book Basket - Add "BR" to model no. (e.g., ZDESK226025BR).			30.00	10.50	10.20	9.15	8.70	8.40	7.98			

# **ZUMA® SERIES - Student Desks (22%"D x 31%"W Top)**

Tubular steel frame. Models are available with a 25", 27" or 29" fixed-height. Models come with an FRW™ hard plastic work surface which includes a pencil groove. Metal surfaces are available chromed or with a powder coat finish. Nylon-base swivel glides.

Optional configurations include the following:

Chrome Backpack Hanger: Steel rod with a mounting plate, attached to the underside of the work surface. (BH)

Paper/Pencil Tray: A plastic paper/pencil tray is available for use with the book basket. (BRT)

Plastic Book Box: A 17½"W x 16"D x 4¼"H rectangular book box consisting of molded polypropylene. (BOX)

Wire Book Basket: An all-steel, open-view, book basket measuring 4"H x 18"W x 15"D. (BR)

ZDESK25M			25" fixed height.	487.00	170.45	165.58	148.54	141.23	136.36	129.54	2		
ZDESK27M			27" fixed height.	494.00	172.90	167.96	150.67	143.26	138.32	131.40	2		
ZDESK29M		<b>√</b> pg. 22	29" fixed height.	499.00	174.65	169.66	152.20	144.71	139.72	132.73	2		
Optional Configurations - Available with a 6 - 8 weeks lead time unless stated otherwise.													
Backpack Hanger - Add "BH" to	Backpack Hanger - Add "BH" to model no. (e.g., ZDESK25BHM).				7.00	6.80	6.10	5.80	5.60	5.32			
Paper/Pencil Tray - Add "BRT" to	Paper/Pencil Tray - Add "BRT" to model no. (e.g., ZDESK25BRTM).			50.00	17.50	17.00	15.25	14.50	14.00	13.30			
Plastic Book Box - Add "BOX" to	lastic Book Box - Add "BOX" to model no. (e.g., ZDESK25BOXM).			30.00	10.50	10.20	9.15	8.70	8.40	7.98			
Wire Book Basket - Add "BR" to	/ire Book Basket - Add "BR" to model no. (e.g., ZDESK25BRM).			30.00	10.50	10.20	9.15	8.70	8.40	7.98			



CLASSROOM	I FUI	RNIT	URE						SOLD IN F	ULL CARTONS	SONLY
				List Price	(Tailgate Net Price)						
	Quick	Classroom		F.O.B.	\$0-	\$1,001-	\$4,001-	\$15,001-	\$40,001-	\$100,001-	Per
Model No.	Ship	Basics	Description	Warehouse	\$1,000	\$4,000	\$15,000	\$40,000	\$100,000	\$250,000	Ctn.

# ZUMA® SERIES - Student Desks (28" x 21%" Top)

Tubular steel frame. Models are available with an FRW™ hard plastic work surface which includes a pencil groove. Metal surfaces are available chromed or with a powder coat finish. Nylon-base swivel glides. Optional configurations include the following:

Paper/Pencil Tray: A plastic paper/pencil tray is available for use with the book basket. (BRT)

Plastic Book Box: A 17½"W x 16"D x 4¼"H rectangular book box consisting of molded polypropylene. (BOX)

Wire Book Basket: An all-steel, open-view, book basket measuring 4"H x 18"W x 15"D. (BR)

ZDESK29QM		1	Hard plastic top.	499.00	174.65	169.66	152.20	144.71	139.72	132.73	2		
		pg. 22											
Optional Configuration	Optional Configurations - Available with a 6 - 8 weeks lead time unless stated otherwise.												
Paper/Pencil Tray - Add "BRT" to	9QBRTM).	50.00	17.50	17.00	15.25	14.50	14.00	13.30					
Plastic Book Box - Add "BOX" to model no. (e.g., ZDESK29QBOXM).					10.50	10.20	9.15	8.70	8.40	7.98			
Wire Book Basket - Add "BR" to r	Vire Book Basket - Add "BR" to model no. (e.g., ZDESK29QBRM).				10.50	10.20	9.15	8.70	8.40	7.98			

#### ZUMA® SERIES - Wheelchair-Accessible Student Desk

Tubular steel cantilever frame. Work surface height is 29%". Models are available with a 23"D x 35"W x 1½" thick particleboard-core high-pressure laminate bowfront work surface with 1½" profile T-mold edge banding. Metal surfaces are available chromed or with a powder coat finish. Nylon-base swivel glides. This desk provides 30" minimum width of unobstructed clearance, and 19" minimum depth of unobstructed clearance, which complies with Federal ADA guidelines and standards.

ZDESK29W		Wheelchair-accessible student desk.	541.00	189.35	183.94	165.01	156.89	151.48	143.91	1

# **ZUMA® SERIES - Trapezoid Shaped Student Desks**

Tubular steel frame. Models are available with an FRW™ hard plastic work surface which includes a pencil groove. Available with a 30" fixed height, 22"-34" and 29"-41" adjustable table height. Six desks can be clustered into a 6-foot hexagon (HEX model numbers) or 7-foot octagon (OCT model numbers) for collaborative learning activities. Metal surfaces are available chromed or with a powder coat finish. Nylon-base swivel glides. Optional steel-base and felt-base glides are available.

Optional configurations include the following:

Chrome Backpack Hanger: Steel rod with a mounting plate, attached to the underside of the work surface. (BH)

Paper/Pencil Tray: A plastic paper/pencil tray is available for use with the book basket. (BRT)

 $\textit{Plastic Book Box: A 17} \\ \text{$^{\prime\prime}$ W x 16"D x 4$\%$"H rectangular book box consisting of molded polypropylene. (BOX) }$ 

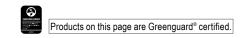
Casters: Two rear legs with casters. (C2) (Only available on models ZHEXM and ZOCTM).

Wire Book Basket: An all-steel, open-view, book basket measuring 4"H x 18"W x 15"D. (BR)

NOTE: Work surface size does not permit the optional backpack hanger to be used simultaneously with the optional book basket, or with the book basket and pencil tray.

ZHEXM	<b>√</b> pg. 22	Groups as a Hexagon, 21%"D x 33"W. 22"-34"H adjustable height.	327.00	114.45	111.18	99.74	94.83	91.56	86.98	2
ZHEX30M		Groups as a Hexagon, 21%"D x 33"W. 30"H fixed height.	369.00	129.15	125.46	112.55	107.01	103.32	98.15	2
ZHEXSUM		Groups as a Hexagon, 21%"D x 33"W. 29"-41"H stand-up adjustable height.	369.00	129.15	125.46	112.55	107.01	103.32	98.15	2
ZOCTM		Groups as an Octagon, 21½"D x 30¾"W. 22"- 34"H adjustable height.	327.00	114.45	111.18	99.74	94.83	91.56	86.98	2
<b>ZOCT30M</b>		Groups as an Octagon, 21%"D x 30¾"W. 30"H fixed height.	369.00	129.15	125.46	112.55	107.01	103.32	98.15	2
ZOCTSUM		Groups as a Octagon, 21%"D x 30%"W. 29"- 41"H stand-up adjustable height.	369.00	129.15	125.46	112.55	107.01	103.32	98.15	2
Optional Configurations	- Available with a 6	8 weeks lead time unless stated otherwise.								
Backpack Hanger - Add "BH" to m	odel no. (e.g., ZHEXBH	IM).	20.00	7.00	6.80	6.10	5.80	5.60	5.32	
Casters (two rear leg) - Add "C2" to ZOCTM)	o model no. (e.g., ZHE)	(MC2). (Only available on models ZHEXM and	25.00	8.75	8.50	7.63	7.25	7.00	6.65	
Paper/Pencil Tray - Add "BRT" to model no. (e.g., ZHEXBRTM).			50.00	17.50	17.00	15.25	14.50	14.00	13.30	
Plastic Book Box - Add "BOX" to m	lastic Book Box - Add "BOX" to model no. (e.g., ZOCT30BOXM).			10.50	10.20	9.15	8.70	8.40	7.98	
Wire Book Basket - Add "BR" to m	re Book Basket - Add "BR" to model no. (e.g., ZHEXBRM).			10.50	10.20	9.15	8.70	8.40	7.98	

- Plastic, top and frame finish colors and color codes are listed on pages viii-ix.
- To order chairs, specify the model number, plastic seat and frame finish color codes (e.g., ZU415-BLU40-CHRM).
- To order task and lab stools, specify the model number, plastic seat and base color codes (e.g., ZTASK18-BLU40-BLK01).
- To order combo units, specify the model number, plastic seat, top and frame finish color codes (e.g., ZSLEDBRM-BLU40-BRN38-CHRM).
- To order student desks, specify the model number, plastic (which includes book box and pencil tray), top and frame finish color codes (e.g., ZHEXBRTM-BLU40-BRN38-GRY02).
- Glide Options:
- Felt-Base Glides Add "FG" to model no. (e.g. ZU418FG)
- Steel-Base Glides Add "SG" to model no. (e.g. ZU418SG)
- Sure Edge Finish Option: Add 15% to the base model no. (Example: If the model ACZ1CT list price is \$365.00, then the price for model ACZ1CTAE with the Sure Edge Finish will be \$420.00 (rounded to the nearest dollar).



#### **CLASSROOM FURNITURE** List Price (Tailgate Net Price) Quick F.O.B. Per \$0-\$1 001 \$4 001-\$15,001-\$40 001-\$100 001-Model No. Ship Basics Description Warehouse Ctn. \$100,000



#### **ZUMAfrd™ SERIES - Cantilever Chair**

Tubular steel frame, molded Martest® 21 or Fortified Recycled Wood™ (FRW™) hard plastic seat and back. Four nylon, swiveling, self-leveling nylon-base glides, two of which cover the ends of the frame tubes. Optional swiveling, self-leveling steel-base and felt-base glides are available. Metal surfaces are available chromed or with a powder coat finish. Standard with Graphite color glides only.

ZFRDCANT18		18%" seat height.	479.00	167.65	162.86	146.10	138.91	134.12	127.41	1
LINDCANTIO		10% Seat Height.	77 7.00	107.03	102.00	170.10	130.71	137.12	127.71	, ,

# **ZUMAfrd™ SERIES - 4-Leg Chair**

Tubular steel frame, molded Martest\* 21 or Fortified Recycled Wood<sup>IM</sup> (FRWI<sup>M</sup>) hard plastic seat and back, steel-rod bookrack, nylon-base swivel glides. Optional steel-base and felt-base glides are available. Metal surfaces are available chromed or with a powder coat finish. Standard with Graphite color glides only.

ZFRD418BR		18" seat height, bookrack.	512.00	179.20	174.08	156.16	148.48	143.36	136.19	1



# ZUMAfrd™ SERIES - Chair Desk (19%"D x 25%"W Top)

Tubular steel frame, Martest® 21 or Fortified Recycled Wood™ (FRW™) hard plastic seat and back. Models are available with an FRW™ hard plastic work surface. Available with or without a steel-rod bookrack. Nylon-base swivel glides. Optional steel-base and felt-base glides are available. Metal surfaces are available chromed or with a powder coat finish.

ZFRDCOBRM		Chair desk, bookrack.	821.00	287.35	279.14	250.41	238.09	229.88	218.39	1
ZFRDCONBRM		Chair desk, no bookrack.	790.00	276.50	268.60	240.95	229.10	221.20	210.14	1

- Plastic, top and frame finish colors and color codes are listed on pages viii-ix.
- To order chairs, specify the model number, plastic seat and frame finish color codes (e.g., ZFRD418BR-BLU40-CHRM).
- To order combo units, specify the model number, plastic seat, top and frame finish color codes (e.g., ZFRDCOBRM-BLU40-BRN38-CHRM).
- Glide Options
- Felt-Base Glides Add "FG" to model no. (e.g. ZFRD418BRFG)
- Steel-Base Glides Add "SG" to model no. (e.g. ZFRD418BRSG)



CLASSROOM	1 FUI	RNIT	URE						SOLD IN F	FULL CARTONS	ONLY
				List Price	(Tailgate Net Price)						Units
	Quick	Classroom		F.O.B.	\$0-	\$1,001-	\$4,001-	\$15,001-	\$40,001-	\$100,001-	Per
Model No.	Ship	Basics	Description	Warehouse	\$1,000	\$4,000	\$15,000	\$40,000	\$100,000	\$250,000	Ctn.

#### 120 SERIES - Stools

Tubular steel frame, one-piece molded polypropylene seat, nylon-base swivel glides. Optional steel-base and felt-base glides are available for models 12018, 12024 and 12030 only. Metal surfaces are available chromed or with a powder coat finish.

1:-1		-
	1.	1
	-	-





12018		<b>√</b> pg. 16	17%" seat height.	174.00	60.90	59.16	53.07	50.46	48.72	46.28	2
12024		<b>√</b> pg. 16	23%" seat height.	185.00	64.75	62.90	56.43	53.65	51.80	49.21	2
12030			29%" seat height.	195.00	68.25	66.30	59.48	56.55	54.60	51.87	2
1201927SG	<b>√</b> pg. 2	<b>√</b> pg. 16	19"-27" adjustable seat height, steel-base swivel glides.	195.00	68.25	66.30	59.48	56.55	54.60	51.87	2
1202533SG			25"-33" adjustable seat height, steel-base swivel glides.	206.00	72.10	70.04	62.83	59.74	57.68	54.80	2

#### **HOW TO ORDER:**

- Plastic and frame finish colors and color codes are listed on pages viii-ix.
- To order, specify the model number, plastic seat and frame finish color codes. (e.g., 12018-BLU51-CHRM).
- Glide Options:
- Felt-Base Glides Add "FG" to model no. (e.g. 12018FG) Not offered on models 1201927SG & 1202533SG.
- Steel-Base Glides Add "SG" to model no. (e.g. 12018SG)

## 121 SERIES - Stools (Martest® 21 Hard Plastic)

Tubular steel frame, molded Martest® 21 or Fortified Recycled Wood™ (FRW™) hard plastic seat, nylon-base swivel glides. Optional steel-base and felt-base glides are available for models 12118, 12124 and 12130 only. Metal surfaces are available chromed or with a powder coat finish.





-	12118	<b>√</b> pg. 2	<b>√</b> pg. 16	17%" seat height.	242.00	84.70	82.28	73.81	70.18	67.76	64.37	2
	12124	<b>√</b> pg. 2	<b>√</b> pg. 16	23%" seat height.	252.00	88.20	85.68	76.86	73.08	70.56	67.03	2
ĺ	12130	<b>√</b> pg. 2	<b>√</b> pg. 16	29%" seat height.	263.00	92.05	89.42	80.22	76.27	73.64	69.96	2
	1211927SG	<b>√</b> pg. 2	<b>√</b> pg. 16	19"-27" adjustable seat height, steel-base swivel glides only.	263.00	92.05	89.42	80.22	76.27	73.64	69.96	2
	1212533SG			25"-33" adjustable seat height, steel-base swivel glides only.	273.00	95.55	92.82	83.27	79.17	76.44	72.62	2

## **HOW TO ORDER:**

- · Plastic and frame finish colors and color codes are listed on pages viii-ix.
- To order, specify the model number, plastic seat and frame finish color codes. (e.g., 12118-BLU51-CHRM).
- Glide Options:
- Felt-Base Glides Add "FG" to model no. (e.g. 12118FG) Not offered on models 1211927SG & 1212533SG.
- Steel-Base Glides Add "SG" to model no. (e.g. 12118SG)

## 122 SERIES - Stools

Tubular steel frame, formed steel seat with a Masonite® inset, nylon-base swivel glides. Optional steel-base and felt-base glides are available for models 12218, 12224 and 12230 only. Metal surfaces are available with a Silver Mist steel frame powder coat finish.







Virco®

12218		<b>√</b> pg. 16	17%" seat height	175.00	61.25	59.50	53.38	50.75	49.00	46.55	2
12224		<b>√</b> pg. 16	23%" seat height	186.00	65.10	63.24	56.73	53.94	52.08	49.48	2
12230		<b>√</b> pg. 16	29%" seat height	196.00	68.60	66.64	59.78	56.84	54.88	52.14	2
1221927SG	<b>√</b> pg. 2	<b>√</b> pg. 16	19"-27" adjustable seat height, steel-base swivel glides only	196.00	68.60	66.64	59.78	56.84	54.88	52.14	2
1222533SG		<b>√</b> pg. 16	25"-33" adjustable seat height, steel-base swivel glides only	207.00	72.45	70.38	63.14	60.03	57.96	55.06	2

- To order, specify the model number and Silver Mist frame (GRY02). (e.g., 12218-GRY02).
- Glide Options:
- Felt-Base Glides Add "FG" to model no. (e.g. 12218FG) Not offered on models 1221927SG & 1202533SG.
- Steel-Base Glides Add "SG" to model no. (e.g. 12218SG)



#### **CLASSROOM FURNITURE** List Price (Tailgate Net Price) F.O.B. Per \$0-\$1 001-\$4 001-\$15,001-\$40,001 \$100 001-Model No. Basics Description Warehouse Ctn. \$100,000

#### 123 SERIES - Stools All wood seat and frame. Natural Oak color. 12318 1 18" seat height. 328.00 114.80 111.52 100.04 95.12 91.84 87.25 24" seat height. 339.00 118.65 115.26 103.40 98.31 94.92 90.17 1 12330 30" seat height. 377.00 131.95 128.18 114.99 109.33 105.56 100.28 1



#### **HOW TO ORDER:**

• To order, specify the model number and Natural Oak (OAK083). (e.g., 12318-OAK083).

(FI)
3
A

125 SERIES - Stool	S									
Tubular steel frame, 1" thick we	ooden seat, nylon-base	swivel glides. Black frame with Chrome lower legs	Light Oak sea	t and backrest.						
1251836	pg. 16	18"-29½" seat height.	568.00	146.42	146.42	138.82	138.82	129.31	129.31	1
1251836B	pg. 16	18"-29%" seat height.  *No. of ctns. for this item.	776.00	199.82	199.82	189.44	189.44	176.46	176.46	*2

#### **HOW TO ORDER:**

To order, specify the model number and OAK083-BLK01. (e.g., 1251836-OAK083-BLK01).

#### 5000 SERIES - Student Desks (22" x 32" Top) Tubular steel thick profile legs. Models are available with an 11/11 thick particleboard-core high-pressure laminate work surface with 11/11 profile T-mold edge banding. Upper legs have a powder coat finish with chrome lower legs. Premium ABS plastic adjustable glides. 50SL223230 30" fixed height, laminated top, no bookrack 367.00 128.45 124.78 111.94 106.43 102.76 97.62 2 **Optional Configurations** - Available with a 6 - 8 weeks lead time unless stated otherwise. 24"-32" adjustable legs with ABS plastic glide - Remove "30" and add "ADJ" to model no. (e.g., 30.00 10.50 10.20 9.15 8.70 8.40 7.98 50SL2232ADJ). Bookrack - Add "BR" to model no. (e.g., 50SL223230BR). 30.00 10.50 10.20 9.15 8.70 8.40 7.98 Backpack Hanger - Add "BH" to model no. (e.g., 50SL223230BH). 20.00 7.00 6.80 6.10 5.80 5.60 5.32 Plastic Book Box - Add "BB" to model no. (e.g., 50SL223230BB). 9.15 30.00 10.50 10.20 8.70 8.40 7.98 Tote Tray - Add "TT" to model no. (e.g., 50SL223230TT). 49.00 17.15 14.95 13.72 13.03 16.66 Sure Edge Finish - Add "AE" to model no. (e.g., 50SL2232AE30). Add 15% to the base model no. See How to Order for more info.

- Plastic, top and frame finish colors and color codes are listed on pages viii-ix.
- To order, specify the model number, top, and frame finish color codes (e.g., 72LBM-BRN38-CHRM).
- Glide Options:
- Felt-Base Glides Add "FG" to model no. (e.g. 50SL223230FG)
- Steel-Base Glides Add "SG" to model no. (e.g. 50SL223230SG)
- Sure Edge Finish Option: Add 15% to the base model no. (Example: If the model 50SL223230 list price is \$365.00, then the price for model 50SL2232AE30 with the Sure Edge Finish will be \$420.00 (rounded to the nearest dollar).

CLASSROOM	CLASSROOM FURNITURE SOLD IN FULL CARTONS ONLY											
				List Price			(Tailgate I	Net Price)			Units	
	Quick	Classroom		F.O.B.	\$0-	\$1,001-	\$4,001-	\$15,001-	\$40,001-	\$100,001-	Per	
Model No.	Ship	Basics	Description	Warehouse	\$1,000	\$4,000	\$15,000	\$40,000	\$100,000	\$250,000	Ctn.	

# 72 SERIES - Student Desks (18" x 24" Top)

Tubular steel frame, nylon-base swivel glides. Models are available with an FRW™ hard plastic work surface, or a particleboard-core high-pressure laminate work surface with beveled and lacquer-sealed edges. Optional configurations include a steel-rod bookrack and a plywood-core high-pressure laminate work surface with beveled and lacquer-sealed edges. Models are available with a 25"-30" adjustable-height work surface; or a 30" fixed-height work surface. Metal surfaces are available chromed. Optional steel-base and felt-base glides are available.

72LB		25"-30" adjustable height, laminate top, no bookrack.	293.00	102.55	99.62	89.37	84.97	82.04	77.94	2
72LBM	<b>√</b> pg. 22	25"-30" adjustable height, hard plastic top, no bookrack.	343.00	120.05	116.62	104.62	99.47	96.04	91.24	2
72LBN30		30" fixed height, laminated top, no bookrack.	333.00	116.55	113.22	101.57	96.57	93.24	88.58	2
72LBN30M	<b>√</b> pg. 22	30" fixed height, hard plastic top, no bookrack.	383.00	134.05	130.22	116.82	111.07	107.24	101.88	2



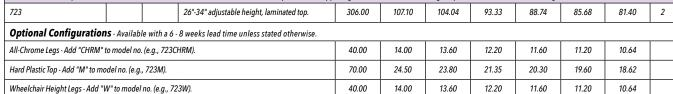
Phonai Configurations Available with a C.								
Bookrack - Add "BR" to model no. (e.g., 72BRLB).	30.00	10.50	10.20	9.15	8.70	8.40	7.98	
Hard Plastic Top - Add "M" to model no. (e.g., 72LBM).	50.00	17.50	17.00	15.25	14.50	14.00	13.30	
Plywood Top - Add "PL" to model no. (e.g., 72LBPL).	60.00	21.00	20.40	18.30	17.40	16.80	15.96	

#### **HOW TO ORDER:**

- Plastic, top and frame finish colors and color codes are listed on pages viii-ix.
- To order, specify the model number, top, and frame finish color codes (e.g., 72LBM-BRN38-CHRM).
- Glide Options:
- Felt-Base Glides Add "FG" to model no. (e.g. 72LBFG)
- Steel-Base Glides Add "SG" to model no. (e.g. 72LBSG)

# 723 SERIES - Student Desks (34"W x 20"D Top)

Tubular steel frame, nylon-base swivel glides. Models are available with a particleboard-core high-pressure laminate work surface with beveled and lacquer-sealed edges. Models are available with a 26".34" adjustable-height work surface; or a 251/4".351/4" adjustable wheelchair height work surface. Wheelchair height work surface provides 30" minimum width of unobstructed clearance, and 19" minimum depth of unobstructed clearance, and 27" minimum height beneath the work surface of unobstructed clearance, which complies with Federal ADA guidelines and standards. Optional configurations include all-chrome legs and an FRW™ hard plastic work surface. Metal surfaces are available chromed or with a powder coat upper leg finish and chrome lower legs. Optional steel-base and felt-base glides are available.



# **HOW TO ORDER:**

- Top and frame finish colors and color codes are listed on pages viii-ix.
- To order, specify the model number, top, and frame finish color codes (e.g., 723-MPL385CLR-CHRM).
- Glide Options:
- Felt-Base Glides Add "FG" to model no. (e.g. 723MFG)
- Steel-Base Glides Add "SG" to model no. (e.g. 723MSG)

# 751 SERIES - Student Desks (18" x 24" Top)

Tubular steel frame, enclosed steel book box with a lift-lid top. Adjustable top height range of 22" to 30". Book box dimensions are 23\%"W x 17\%"D x 5"H. Models are available with a particleboard-core highpressure laminate work surface with beveled and lacquer-sealed edges. Optional configurations include an FRW™ hard plastic work surface, a plywood-core high-pressure laminate work surface with beveled and lacquer-sealed edges, work surfaces with a urethane-based Sure Edge® finish and a leg brace.

Four nylon-base swivel glides, one of which is adjustable. Optional steel-base and felt-base glides are available. Models are available with a book box and upper legs with a powder coat finish and chrome lower legs.



Optional Configurations - Available with a 6 - 8 weeks lead time unless stated otherwise.									
Hard Plastic Top - Add "M" to model no. (e.g., 751MBBM).         50.00         17.50         17.00         15.25         14.50         14.00         13.30									
Leg Brace - Add "LB" to model no. (e.g., 751MBBLB).	30.00	10.50	10.20	9.15	8.70	8.40	7.98		
Plywood Top - Add "PL" to model no. (e.g., 751MBBPL).	60.00	21.00	20.40	18.30	17.40	16.80	15.96		
Sure Edge Finish - Add "AE" to model no. (e.g., 751MBBAE).  Add 15% to the base model no. See How to Order for more info.									

- Top and frame finish colors and color codes are listed on pages viii-ix.
- To order, specify the model number, book box, top, and frame finish color codes (e.g., 751MBB-BLK01-OAK084CLR-BLK01).
- Felt-Base Glides Add "FG" to model no. (e.g. 751MBBFG)
- Steel-Base Glides Add "SG" to model no. (e.g. 751MBBSG)
- Sure Edge Finish Option: Add 15% to the base model no. (Example: If the model 751MBB list price is \$365.00, then the price for model 751MBBAE with the Sure Edge Finish will be \$420.00 (rounded to the nearest dollar).



	CLASSROOM FURNITURE SOLD IN FULL CARTONS ONLY												
ĺ					List Price			(Tailgate	Net Price)			Units	
		Quick	Classroom		F.O.B.	\$0-	\$1,001-	\$4,001-	\$15,001-	\$40,001-	\$100,001-	Per	
	Model No.	Ship	Basics	Description	Warehouse	\$1,000	\$4,000	\$15,000	\$40,000	\$100,000	\$250,000	Ctn.	

## 765 SERIES - Student Desks

Tubular steel frame, large steel book compartment and a 15" x 31" polyethylene modesty panel. The double-level book compartment consists of steel and has the following dimensions: inside width: 11½"; overall depth: 15½"; overall inside height: 14"; inside height, top level: 4"; inside height, bottom level: 10". Adjustable top height range of 22" to 30". Models are available with a particleboard-core high-pressure laminate work surface with beveled and lacquer-sealed edges. Optional configurations include an FRW™ hard plastic work surface. Four nylon-base swivel glides, one of which is adjustable. Optional steel-base and felt-base glides are available. The book box and upper legs are available with a powder coat finish. The lower legs are chromed.

and let base grace are available. The book box and apper legs are available man a powder coat missis. The lower legs are another.												
765MBB	1	1	Laminate top.	337.00	117.95	114.58	102.79	97.73	94.36	89.64	1	
	pg. 6	pg. 22										
Optional Configurations - Available with a 6 - 8 weeks lead time unless stated otherwise.												
Hard Plastic Top - Add "M" to mo	ard Plastic Top - Add "M" to model no. (e.g., 765MBBM).				24.50	23.80	21.35	20.30	19.60	18.62		

#### **HOW TO ORDER:**

- Top and frame finish colors and color codes are listed on pages viii-ix.
- To order, specify the model number, top, edge and frame finish color codes (e.g., 765MBB-OAK084CLR-BLK01).
- Glide Options:
- Felt-Base Glides Add "FG" to model no. (e.g. 765MBBFG)
- Steel-Base Glides Add "SG" to model no. (e.g. 765MBBSG)

# 785 SERIES - Student Desks (18" x 24" Top) - Open-Front Book Box

Tubular steel frame, open-front book box. Models are available with a tubular steel leg brace. Adjustable top height range of 22" to 30". Models are available with a particleboard-core high-pressure laminate work surface with beveled and lacquer-sealed edges. Optional configurations include all-chrome legs, an FRW™ hard plastic work surface, a plywood-core high-pressure laminate work surface with beveled and lacquer-sealed edges, work surfaces with a urethane-based Sure Edge® finish and a leg brace. Four nylon-base swivel glides, one of which is adjustable. Optional steel-base and felt-base glides are available. Models are available with a book box and upper legs with a powder coat finish and chrome lower legs.

785	<b>√</b> pg. 7	<b>√</b> pg. 23	Laminate top, plastic book box.	185.00	64.75	62.90	56.43	53.65	51.80	49.21	2
785MBB	<b>√</b> pg. 7	<b>√</b> pg. 23	Laminate top.	195.00	68.25	66.30	59.48	56.55	54.60	51.87	2
Optional Configuration	- 8 weeks lead time unless stated otherwise.	,		,	,				•		
All-Chrome Legs - Add "CHRM" brace (LB).	40.00	14.00	13.60	12.20	11.60	11.20	10.64				
Hard Plastic Top - Add "M" to mo	Hard Plastic Top - Add "M" to model no. (e.g., 785MBBM).					17.00	15.25	14.50	14.00	13.30	
Leg Brace - Add "LB" to model n	30.00	10.50	10.20	9.15	8.70	8.40	7.98				
Plywood Top - Add "PL" to mode	60.00	21.00	20.40	18.30	17.40	16.80	15.96				
Sure Edge Finish - Add "AE" to n	ure Edge Finish - Add "AE" to model no. (e.g., 785MBBAE).				Add 15% to the base model no. See How to Order for more info.						

#### **HOW TO ORDER:**

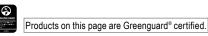
- Plastic, top and frame finish colors and color codes are listed on pages viii-ix.
- To order, specify the model number, book box, top, and frame finish color codes (e.g., 785-BLK01-GRY091BLK01-BLK01).
- Glide Ontions:
- Felt-Base Glides Add "FG" to model no. (e.g. 785FG)
- Steel-Base Glides Add "SG" to model no. (e.g. 785SG)
- Sure Edge Finish Option: Add 15% to the base model no. (Example: If the model 785MBB list price is \$365.00, then the price for model 785MBBAE with the Sure Edge Finish will be \$420.00 (rounded to the nearest dollar).

#### 785 SERIES - Student Desks (32½" x 19¾" Top) Collaborative Top

Tubular steel frame, open-front book box. Tops are hexagon-shaped to support collabortive grouping of desks. Adjustable top height range of 22" to 30". Models are available with a particleboard-core high-pressure laminate work surface with beveled and lacquer-sealed edges. Optional configurations include a backpack hanger and an FRW™ hard plastic work surface. Four nylon-base swivel glides, one of which is adjustable. Optional steel-base and felt-base glides are available. Models are available with powder coat finish upper legs and chrome lower legs.

785CT		<b>√</b> pg. 23	Laminate top, plastic book box (21"W x 16"D x 4½"H)	245.00	85.75	83.30	74.73	71.05	68.60	65.17	2
785MBBCT			Laminate top, metal book box (21½"W x 15"D x 4¾"H)	255.00	89.25	86.70	77.78	73.95	71.40	67.83	2
Optional Configuration	Optional Configurations - Available with a 6 - 8 weeks lead time unless stated otherwise.										
Backpack Hanger - Add "BH" to model no. (e.g., 785CTBH).				20.00	7.00	6.80	6.10	5.80	5.60	5.32	
Hard Plastic Top - Add "M" to me	Hard Plastic Top - Add "M" to model no. (e.g., 785CTM).			60.00	21.00	20.40	18.30	17.40	16.80	15.96	

- Plastic, top and frame finish colors and color codes are listed on pages viii-ix.
- To order, specify the model number, book box, top, and frame finish color codes (e.g., 785CT-BLU51-MPL385CLR-BLK01).
- Glide Options:
- Felt-Base Glides Add "FG" to model no. (e.g. 785CTFG)
- Steel-Base Glides Add "SG" to model no. (e.g. 785CTSG)



CLASSROOM	1 FUI	RNIT	URE						SOLD IN F	FULL CARTONS	SONLY
				List Price	(Tailgate Net Price)						Units
	Quick	Classroom		F.O.B.	\$0-	\$1,001-	\$4,001-	\$15,001-	\$40,001-	\$100,001-	Per
Model No.	Ship	Basics	Description	Warehouse	\$1,000	\$4,000	\$15,000	\$40,000	\$100,000	\$250,000	Ctn.

# 7900 SERIES - Student Desks for Hexagon or Octagon Configurations

Tubular steel frame, open-front plastic book box. Trapezoid shaped work surfaces enables six desks to cluster into a 6-foot hexagon or octagon for collaborative learning activities. Adjustable top height range of 22" to 30". Book box dimensions are 19%"Wx 17"D x 4%"H. Models are available with an FRW™hard plastic work surface. Optional configurations include a backpack hanger and a plastic book box. Four adjustable steel-base glides. The upper legs are available with a powder coat finish. The lower legs are chromed.



79НЕХМ			Groups as a Hexagon, 21%"D x 33"W, hard plastic top.	421.00	147.35	143.14	128.41	122.09	117.88	111.99	1	
790CTM			Groups as an Octagon, 21%"D x 30%"W, hard plastic top.	421.00	147.35	143.14	128.41	122.09	117.88	111.99	1	
Optional Configurations - Available with a 6 - 8 weeks lead time unless stated otherwise.												
Backpack Hanger - Add "BH" to I	20.00	7.00	6.80	6.10	5.80	5.60	5.32					
lastic Book Box - Add "BB" to model no. (e.g., 79HEXBBM).			30.00	10.50	10.20	9.15	8.70	8.40	7.98			

#### **HOW TO ORDER:**

- Plastic, top and frame finish colors and color codes are listed on pages viii-ix.
- To order, specify the model number, book box, top, and frame finish color codes (e.g., 79HEXM-GRN12-OAK84-GRY02).

# 7900 SERIES - Student Desks

Tubular steel frame, open-front plastic book box. Adjustable top height range of 22" to 30". Models are available with an FRW™ hard plastic work surface, or a plywood-core high-pressure laminate work surface with beveled and lacquer-sealed edges. Four adjustable steel-base glides. The upper legs are available with a powder coat finish. The lower legs are chromed.



792026BB		20" x 26" laminated plywood top.	444.00	155.40	150.96	135.42	128.76	124.32	118.10	2
792026BBM		20" x 261/8" hard plastic top.	504.00	176.40	171.36	153.72	146.16	141.12	134.06	2
792448BB		Two-student desk, 24" x 48" laminated plywood top.	661.00	231.35	224.74	201.61	191.69	185.08	175.83	2

#### **HOW TO ORDER:**

- Plastic, top and frame finish colors and color codes are listed on pages viii-ix.
- To order, specify the model number, book box, top, and frame finish color codes (e.g., 792026BB-BLU65-MPL385CLR-GRY02).

#### 871 SERIES - Student Desks

Tubular steel frame, open-front plastic book box, nylon-base adjustable glides. Adjustable top height range of 22" to 30". Book box dimensions are 18½"W x 16"D x 4¾"H. Models are available with a particle-board-core high-pressure laminate work surface with beveled and lacquer-sealed edges. Optional configurations include an FRW™ hard plastic work surface, a plywood-core high-pressure laminate work surface with beveled and lacquer-sealed edges, and work surfaces that have an optional urethane-based Sure Edge® finish. Model 878 has an 1½" thick particleboard-core high-pressure laminate work surface with 1½" profile T-mold edge banding. The upper legs are available with a powder coat finish. The lower legs are chromed.



071	pg. 23	20 x 20 lanimated top, plastic book box.	300.00	155.10	151.24	117.73	111.74	100.00	102.00	2	
8771	<b>✓</b> pg. 23	20" x 26" laminated top, no plastic book box.	375.00	131.25	127.50	114.38	108.75	105.00	99.75	2	
878	<b>✓</b> pg. 23	24" x 48" laminate top, two-student desk, plastic book boxes.	647.00	226.45	219.98	197.34	187.63	181.16	172.10	1	
Optional Configuration	Optional Configurations - Available with a 6 - 8 weeks lead time unless stated otherwise.										
Hard Plastic Top (20" x 26") - Add	d "M" to model no. (e.	g., 871M). (Not available for model 878)	60.00	21.00	20.40	18.30	17.40	16.80	15.96		
Plywood Top (20" x 26") - Add "I	70.00	24.50	23.80	21.35	20.30	19.60	18.62				
Sure Edge Finish (20" x 26") - Ad	ld "AE" to model no. (e	.a., 871AE).	Add 15% to t	he base model	no. See How to	Order for more	e info.				

- Plastic, top and frame finish colors and color codes are listed on pages viii-ix.
- To order, specify the model number, book box, top, and frame finish color codes (e.g., 871-PUR43-MPL385CLR-GRY02).
- Sure Edge Finish Option: Add 15% to the base model no. (Example: If the model 871 list price is \$365.00, then the price for model 871AE with the Sure Edge Finish will be \$420.00 (rounded to the nearest dollar).

CLASSROOM	1 FUI	RNIT	URE						SOLD IN F	ULL CARTONS	SONLY
				List Price	(Tailgate Net Price)						Units
	Quick	Classroom		F.O.B.	\$0-	\$1,001-	\$4,001-	\$15,001-	\$40,001-	\$100,001-	Per
Model No.	Ship	Basics	Description	Warehouse	\$1,000	\$4,000	\$15,000	\$40,000	\$100,000	\$250,000	Ctn.

#### 873 SERIES - Student Desks

Tubular steel frame, enclosed steel book box with a lift-lid top, nylon-base adjustable glides. Adjustable top height range of 22" to 30". Book box dimensions are 18%"W x 16"D x 4%"H. Models are available with a particleboard-core high-pressure laminate work surface with beveled and lacquer-sealed edges. Optional configurations include an FRW $^{\text{TM}}$  hard plastic work surface. The upper legs are available with a powder coat finish. The lower legs are chromed.

873			18" x 24" laminate top.	519.00	181.65	176.46	158.30	150.51	145.32	138.05	2
Optional Configurations - Available with a 6 - 8 weeks lead time unless stated otherwise.											
Hard Plastic Top . Add "M" to mo	50.00	17.50	17.00	15 25	14 50	14.00	13 30				

#### **HOW TO ORDER:**

- · Top and frame finish colors and color codes are listed on pages viii-ix.
- To order, specify the model number, book box, top, and frame finish color codes (e.g., 873-BLK01-OAK084CLR-BLK01).

#### **MOLECULE SERIES - Student Desks**

Tubular steel frame, nylon glides. Unique shaped 24" x 32" collaborative top allows for single-student use or grouping of multiple desks in various arrangements. Models are available with a 24-32" adjustable height work surface. Models are available with an 1\%" thick particleboard-core high-pressure laminate work surface with 1\%" profile T-mold edge banding. Metal surfaces are available with a powder coat finish. Nylon glides. Optional steel-base and felt-base glides are available.

Optional configurations include the following:

Chrome Backpack Hanger: Steel rod with a mounting plate, attached to the underside of the work surface. (BH)

Casters: 2 locking casters can be added to the rear legs. (C)

Paper/Pencil Tray: A plastic paper/pencil tray is available for use with the book basket. (BRT)

Plastic Book Box: A 17½"W x 16"D x 4¼"H rectangular book box consisting of molded polypropylene. (BB)

Wire Book Basket: An all-steel, open-view, book basket measuring 4"H x 18"W x 15"D. (BR)

Tote Tray: A 3" clear deep plastic tote tray is available and includes attachment rails and fasteners for mounting the tote tray beneath a desk top. (TT)

MC2432			24"D x 32"W x 24-32"H	257.00	89.95	87.38	78.39	74.53	71.96	68.36	2
Optional Configuration											
Bookrack - Add "BR" to model n	30.00	10.50	10.20	9.15	8.70	8.40	7.98				
Backpack Hanger - Add "BH" to	20.00	7.00	6.80	6.10	5.80	5.60	5.32				
Casters - Add "C" to model no. (e	e.g., MC243.	2C).		50.00	17.50	17.00	15.25	14.50	14.00	13.30	
Paper/Pencil Tray - Add "BRT" to model no. (e.g., MC2432BRT).					17.50	17.00	15.25	14.50	14.00	13.30	
Plastic Book Box - Add "BB" to n	30.00	10.50	10.20	9.15	8.70	8.40	7.98				
Tote Tray - Add "TT" to model no. (e.g., MC2432TT).					17.15	16.66	14.95	14.21	13.72	13.03	

#### **HOW TO ORDER:**

- Top, banding and frame finish colors and color codes are listed on pages viii-ix.
- To order, specify the model number, book box, top, banding and frame finish color codes (e.g., MC2432-GRY091BLK01-BLK01).
- Glide Options:
- Felt-Base Glides Add "FG" to model no. (e.g. MC2432FG)
- Steel-Base Glides Add "SG" to model no. (e.g. MC2432SG)

#### SIGMA® SERIES - Adjustable Cantilever Desks

Tubular steel frame, nylon glides. Models are available with a 31%"W x 22%"D bowfront or 28"W x 21%"D FRW™ hard plastic work surface. Adjustable top height range of 22" to 31". Metal surfaces are available chromed or with a powder coat finish.

Optional configurations include the following:

Chrome Backpack Hanger: Steel rod with a mounting plate, attached to the underside of the work surface. (BH)

Paper/Pencil Tray: A plastic paper/pencil tray is available for use with the book basket. (BRT)
Plastic Book Box: A 17½"Wx 16"Dx 4½"H rectangular book box consisting of molded polypropylene. (BB)

Wire Book Basket: An all-steel, open-view, book basket measuring 4"H x 18"W x 15"D. (BR)

73ADJM			31%"W x 22¾"D bowfront hard plastic top.	461.00	161.35	156.74	140.61	133.69	129.08	122.63	2
73QADJM			28"W x 21%"D hard plastic top.	461.00	161.35	156.74	140.61	133.69	129.08	122.63	2
Optional Configurations - Available with a 6 - 8 weeks lead time unless stated otherwise.											
Backpack Hanger - Add "BH" to model no. (e.g., 73ADJBHM).         20.00         7.00         6.80         6.10         5.80         5.60         5.32											

Backpack Hanger - Add "BH" to model no. (e.g., 73ADJBHM).	20.00	7.00	6.80	6.10	5.80	5.60	5.32	
Plastic Book Box - Add "BB" to model no. (e.g., 73ADJBBM).	30.00	10.50	10.20	9.15	8.70	8.40	7.98	
Paper/Pencil Tray - Add "BRT" to model no. (e.g., 73ADJBRTM).	50.00	17.50	17.00	15.25	14.50	14.00	13.30	
Wire Book Basket - Add "BR" to model no. (e.g., 73ADJBRM).	30.00	10.50	10.20	9.15	8.70	8.40	7.98	

- Top, edge and frame finish colors and color codes are listed on pages viii-ix.
- To order, specify the model number, top, edge and frame finish color codes (e.g., 73ADJM-BRN38-GRY02).



CLASSROOM	l FUI	RNIT	URE						SOLD IN F	ULL CARTONS	SONLY
				List Price			(Tailgate I	Net Price)			Units
	Quick	Classroom		F.O.B.	\$0-	\$1,001-	\$4,001-	\$15,001-	\$40,001-	\$100,001-	Per
Model No.	Ship	Basics	Description	Warehouse	\$1,000	\$4,000	\$15,000	\$40,000	\$100,000	\$250,000	Ctn.

## SIGMA® SERIES - Student Desks

Tubular steel frame, nylon glides. Models are available with a 25", 27", or 30" fixed-height work surface. Models are available with a particleboard-core high-pressure laminate work surface with beveled and lacquer-sealed edges. Optional configurations include an FRW<sup>™</sup> hard plastic work surface, a plywood-core high-pressure laminate work surface with beveled and lacquer-sealed edges, and work surfaces that have an optional urethane-based Sure Edge® finish. Also included are a steel-rod bookrack and a chrome backpack hanger. Metal surfaces are available chromed or with a powder coat finish.

_			4
		_	1
	}		Ì
		_	_
		-	-

18" x 24" Tops







73025		25" fixed height, 18" x 24" laminate top.	236.00	82.60	80.24	71.98	68.44	66.08	62.78	2
73027		27" fixed height, 18" x 24" laminate top.	237.00	82.95	80.58	72.29	68.73	66.36	63.04	2
73030		30" fixed height, 18" x 24" laminate top.	238.00	83.30	80.92	72.59	69.02	66.64	63.31	2
20" x 26" Tops										
73325		25" fixed height, 20" x 26" laminate top.	257.00	89.95	87.38	78.39	74.53	71.96	68.36	2
73327		27" fixed height, 20" x 26" laminate top.	258.00	90.30	87.72	78.69	74.82	72.24	68.63	2
73330		30" fixed height, 20" x 26" laminate top.	259.00	90.65	88.06	79.00	75.11	72.52	68.89	2
18¾" x 24%" Curved Top	os									
73525		25" fixed height, curved laminate top.	246.00	86.10	83.64	75.03	71.34	68.88	65.44	2
73527		27" fixed height, curved laminate top.	247.00	86.45	83.98	75.34	71.63	69.16	65.70	2
73530		30" fixed height, curved laminate top.	252.00	88.20	85.68	76.86	73.08	70.56	67.03	2
Optional Configuration	<b>S</b> - Available with a 6	8 weeks lead time unless stated otherwise.								
Backpack Hanger - Add "BH" to	model no. (e.g., 7332	5BH).	20.00	7.00	6.80	6.10	5.80	5.60	5.32	

30.00

50.00

60.00

60.00

70.00

10.50

17.50

21.00

21.00

24 50

10.20

17.00

20.40

20.40

23.80

Add 15% to the base model no. See How to Order for more info.

915

15.25

18.30

18.30

21.35

#### **HOW TO ORDER:**

Top, edge and frame finish colors and color codes are listed on pages viii-ix.

Hard Plastic Top (18" x 24" and 18%" x 24%") - Add "M" to model no. (e.g., 73525M).

Plywood Top (18" x 24" and 18¾" x 24%") - Add "PL" to model no. (e.g., 73325PL).

- To order, specify the model number, top, edge and frame finish color codes (e.g., 73330-MPL385CLR-GRY02).
- Sure Edge Finish Option: Add 15% to the base model no. (Example: If the model 73330 list price is \$365.00, then the price for model 73330AE with the Sure Edge Finish will be \$420.00 (rounded to the nearest dollar).

#### TEXT® SERIES - Student Desks

Wire Book Basket - Add "BR" to model no. (e.g., 73325BR).

Hard Plastic Top (20" x 26") - Add "M" to model no. (e.g., 73325M).

Plywood Top (20" x 26") - Add "PL" to model no. (e.g., 73325PL).

Sure Edge Finish - Add "AE" to model no. (e.g., 73330AE).

Tubular steel frame. Models are available with a 21%" x 28", %" thick FRW™ hard plastic work surface. Models are available with a 24%" or 30" fixed-height, and 26"-34" adjustable height work surface. Metal surfaces are available with a powder coat finish. Nylon glides. Optional felt-base glides are available.

Optional configurations include the following:

Chrome Backpack Hanger: Steel rod with a mounting plate, attached to the underside of the work surface. (BH)

Caster: A single caster is available only for the desk's middle leg; this single caster is not available for use with desks having stand-up height legs. Use of the caster increases the height range from 22"-34" to 23"-

Paper/Pencil Tray: A plastic paper/pencil tray is available for use with the book basket. (BRT)

Plastic Book Box: A 171/2"W x 16"D x 41/4"H rectangular book box consisting of molded polypropylene. (BB)

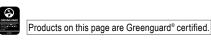
Wire Book Basket: An all-steel, open-view, book basket measuring 4"H x 18"W x 15"D. (BR)



TD2128Y24M			24%" fixed height, hard plastic top.	607.00	212.45	206.38	185.14	176.03	169.96	161.46	1	
TD2128Y30M			30" fixed height, hard plastic top.	628.00	219.80	213.52	191.54	182.12	175.84	167.05	1	
TD2128YADJM	1	1	26"-34" adjustable height, hard plastic top.	586.00	205.10	199.24	178.73	169.94	164.08	155.88	1	
	pg. 7	pg. 23										
TMOD27			Perforated steel modesty panel	150.00	52.50	51.00	45.75	43.50	42.00	39.90	1	
Optional Configuration	<b>ons</b> - Availab	le with a 6	- 8 weeks lead time unless stated otherwise.									
Backpack Hanger - Add "BH"	o model no. (	e.g., TD2128	Y24BHM).	20.00	7.00	6.80	6.10	5.80	5.60	5.32		
Casters - Add "C" to model no	(e.g., TD2128	Y30CM). (A	vailable only on 30" fixed height legs)	50.00	17.50	17.00	15.25	14.50	14.00	13.30		
Paper/Pencil Tray - Add "BRT"	Paper/Pencil Tray - Add "BRT" to model no. (e.g., TD2128Y24BRTM).			50.00	17.50	17.00	15.25	14.50	14.00	13.30		
Plastic Book Box - Add "BOX"	astic Book Box - Add "BOX" to model no. (e.g., TD2128Y24BBM).			30.00	10.50	10.20	9.15	8.70	8.40	7.98		
Wire Book Basket - Add "BR" t	e Book Basket - Add "BR" to model no. (e.g., TD2128Y24BRM).				10.50	10.20	9.15	8.70	8.40	7.98		

#### **HOW TO ORDER:**

- Plastic, top and frame finish colors and color codes are listed on pages viii-ix.
- To order, specify the model number, top and frame finish color codes (e.g., TD2128Y24M-BRN38-GRY02).
- Glide Options:
- Felt-Base Glides Add "FG" to model no. (e.g. TD2128Y24MFG)



8 40

14.00

16.80

16.80

19.60

798

13.30

15.96

15.96

18.62

8 70

14.50

17.40

17.40

20.30

CLASSROOM	1 FUF	RNIT	URE						SOLD IN F	FULL CARTONS	S ONLY
				List Price			(Tailgate I	Net Price)			
	Quick	Classroom		F.O.B.	\$0-	\$1,001-	\$4,001-	\$15,001-	\$40,001-	\$100,001-	No. of Ctns.
Model No.	Ship	Basics	Description	Warehouse	\$1,000	\$4,000	\$15,000	\$40,000	\$100,000	\$250,000	Per Unit

# TEXT® SERIES - 2-Student Desks (24" x 48")

Tubular steel frame, accommodates 2 students. Models are available with a 24" x 48", 1\%" thick particleboard-core high-pressure laminate work surface with 1\%" profile T-mold edge banding. Metal surfaces are available with a powder coat finish. Nylon glides. Optional felt-base glides are available.

Optional Wire Book Basket: An all-steel, open-view, book basket measuring 4"H x 18"W x 15"D. Models with a book basket include the letters BR.

Optional Paper/Pencil Tray: A plastic paper/pencil tray is available for use with the book basket. Models with a book basket and paper/pencil tray include the letters BRT.

Optional Plastic Book Box: A 171/2"W x 16"D x 41/4"H rectangular book box consisting of molded polypropylene. Models with a book box include the letters BB.

	TD24488YADJBB	<b>√</b> pg. 24	Laminated top, two plastic book boxes.	630.00	220.50	214.20	192.15	182.70	176.40	167.58	1
	TD24488YADJBR		Laminated top, two wire book baskets.	630.00	220.50	214.20	192.15	182.70	176.40	167.58	1
A	TD24488YADJBRT		Laminated top, two wire book baskets each with plastic pencil trays.	651.00	227.85	221.34	198.56	188.79	182.28	173.17	1

#### **HOW TO ORDER:**

- Plastic, top and frame finish colors and color codes are listed on pages viii-ix.
- To order, specify the model number, book box, top, banding, and frame finish color codes (e.g., TD24488YADJBB-GRN12-GRY091BLK01-GRY02).
- Glide Ontions
- Felt-Base Glides Add "FG" to model no. (e.g. TD24488YADJBBFG)

#### 540 SERIES - Teacher Desks

Single-pedestal, 30" x 48" teacher desk features a locking box and file drawer, and an independent locking center drawer. Double-pedestal, 30" x 60" teacher desk features an independent locking center drawer, and two hanging box/file drawers with independent locks. Models are available with an 1½" thick particleboard-core high-pressure laminate work surface with 1½" profile T-mold edge banding. Four adjustable nylon glides. Optional adjustable steel-base glides are available. Metal surfaces are available with a powder coat finish, legs are available chromed.



543	1	1	Single-pedestal, 48"L x 30"D x 29%"H.	1596.00	558.60	542.64	486.78	462.84	446.88	424.54	1
	pg. 7	pg. 23									
546	<b>√</b> pg. 7	<b>√</b> pg. 24	Double-pedestal, 60"L x 30"D x 29%"H.	2220.00	777.00	754.80	677.10	643.80	621.60	590.52	1

#### **HOW TO ORDER:**

- Top, banding and frame finish colors and color codes are listed on pages viii-ix.
- To order, specify the model number, top, banding and frame finish color codes (e.g., 546-MPL385BRN38-BLK01).
- Glide Options:
- Steel-Base Glides Add "SG" to model no. (e.g. 543SG)

#### TETRA™ SERIES - Teachers' Desks

Tubular steel frame. Models are available with an 11/6" thick particleboard-core high-pressure laminate work surface with 11/6" profile T-mold edge banding. Models come with a full 3-sided modesty panel. Metal surfaces are available with a powder coat finish. Nylon adjustable glides. Optional steel-base glides are available.

# -5

	RECTANGLE TOPS											
	TR244830TD			24"D x 48"W x 30"H	1079.00	377.65	366.86	329.10	312.91	302.12	287.01	5
	TR247230TD			24"D x 72"W x 30"H	1334.00	466.90	453.56	406.87	386.86	373.52	354.84	5
1	TR304830TD			30"D x 48"W x 30"H	1202.00	420.70	408.68	366.61	348.58	336.56	319.73	5
	TR307230TD			30"D x 72"W x 30"H	1462.00	511.70	497.08	445.91	423.98	409.36	388.89	5
	Optional Configuration	<b>IS</b> - Availabi	le with a 6 - 8	8 weeks lead time unless stated otherwise.								
	Casters - Add "C" to model no. (e	e.g., TR2448.	30TDC).		50.00	17.50	17.00	15.25	14.50	14.00	13.30	
	PENINSULA TOPS											
7	TR246630PRTD			24"D x 66"W x 30"H	1336.00	467.60	454.24	407.48	387.44	374.08	355.38	6
ı	TR306630PRTD			30"D x 66"W x 30"H	1635.00	572.25	555.90	498.68	474.15	457.80	434.91	6
	Optional Configuration	<b>IS</b> - Availabi	le with a 6 - 8	8 weeks lead time unless stated otherwise.								
	Casters - Add "C" to model no. (e	.g., TR2466	30PRTDC).		50.00	17.50	17.00	15.25	14.50	14.00	13.30	
Ì	WHEELBARROW TOPS											
	TR244830WBTD			24"D x 48"W x 30"H	1106.00	387.10	376.04	337.33	320.74	309.68	294.20	5
	TR247230WBTD			24"D x 72"W x 30"H	1360.00	476.00	462.40	414.80	394.40	71.96	361.76	5
	TR304830WBTD			30"D x 48"W x 30"H	1229.00	430.15	417.86	374.85	356.41	344.12	326.91	5
	TR307230WBTD			30"D x 72"W x 30"H	1488.00	520.80	505.92	453.84	431.52	416.64	395.81	5

# TR307230WBTD HOW TO ORDER:

- Top, banding and frame finish colors and color codes are listed on pages viii-ix.
- To order, specify the model number, top, banding, modesty panel and frame finish color codes (e.g., TR244830TD-MPL385BRN38-GRY02-GRY02).



CLASSROOM	l FUF	RNIT	URE						SOLD IN F	ULL CARTONS	SONLY
				List Price			(Tailgate I	Net Price)			
	Quick	Classroom		F.O.B.	\$0-	\$1,001-	\$4,001-	\$15,001-	\$40,001-	\$100,001-	No. of Ctns.
Model No.	Ship	Basics	Description	Warehouse	\$1,000	\$4,000	\$15,000	\$40,000	\$100,000	\$250,000	Per Unit

# **TEXTAMETER™ SERIES - Instructor Desks**

Tubular steel frame. Models have a single pedestal configuration on the right side, an elliptical leg on the left side, and are standard with a center drawer and twin- wheel, locking ABS plastic casters. A three-drawer (box/box/file) unitized pedestal consists of welded steel components. The pedestals incorporates a drawer interlock system to allow only one drawer per pedestal to open at one time. Pedestal drawers are equipped with full-suspension steel ball-bearing slides. A master-keyed, core-removable lock secures drawers with one lock assembly ("gang locking"); one lock per pedestal. Models come with an 1½" thick particleboard-core high-pressure laminate work surface with 1½" profile T-mold edge banding. Metal surfaces are available with a powder coat finish.

T3050		30"W x 50¼"L x 28¾"H.	2940.00	1029.00	999.60	896.70	852.60	823.20	782.04	7
T3050L		30"W x 50¼"L x 28¾"H, left-side pedestal.	2940.00	1029.00	999.60	896.70	852.60	823.20	782.04	7
T3056P		30"W x 56"L x 28%"H, top with radius on one end.	2966.00	1038.10	1008.44	904.63	860.14	830.48	788.96	7
T3056PL		30"W x 56"L x 28%"H, top with radius on one end, left-side pedestal.	2966.00	1038.10	1008.44	904.63	860.14	830.48	788.96	7
T3060		30"Wx 60"Lx 28¾"H.	2993.00	1047.55	1017.62	912.87	867.97	838.04	796.14	7
T3060L		30"W x 60"L x 28¾"H, left-side pedestal.	2993.00	1047.55	1017.62	912.87	867.97	838.04	796.14	7
T3066P	<b>√</b> pg. 24	30"W x 66"L x 28¾"H, top with radius on one end.	3019.00	1056.65	1026.46	920.80	875.51	845.32	803.05	7
T3066PL		30"W x 66"L x 28¾"H, top with radius on one end, left-side pedestal.	3019.00	1056.65	1026.46	920.80	875.51	845.32	803.05	7





## **HOW TO ORDER:**

- Top and frame finish colors and color codes are listed on pages viii-ix. The modesty panel is only available with a Silver Mist powder coat finish.
- To order, specify the model number, top, banding, modesty panel and frame finish color codes (e.g., T3066P-MPL385BRN38-GRY02-GRY02).

## **INSTRUCTOR MEDIA TOWERS**

Instructor Media Tower; exterior footprint dimensions: 27"W x 30"D x 40%"H. High-pressure laminate particleboard top with T-mold banding and round grommet, top measures 27"W x 30"D x 11/4" thick; full-length perforated steel panel with access grommet on right and left sides; full-length, perforated steel IT access door with 3-point locking mechanism on non-user side; perforated steel bottom panel with access grommet, adjustable nylon feet.

Optional 4-pack of field-installed, twin-wheel locking nylon casters for Instructor Media Tower, either as stand-alone unit or as part of an Instructor Media Station. Casters are not for use on an Instructor Media Station desk's steel leg. Optional 4-pack of field-installed, twin-wheel locking nylon casters for Instructor Media Tower, either as stand-alone unit or as part of an Instructor Media Station. Casters are not for use on an Instructor Media Station desk's steel leg. Optional field-installed, adjustable steel shelf for Instructor Media Tower, either as stand-alone unit or as part of an Instructor Media Station. Shelf measures 21½"Wx 22"Dx¾" H







	ІМТ1		Instructor Media Tower, 27"W x 30"D x 40%"H. full-length, perforated steel access door with 3-point locking mechanism on user side.	2040.00	714.00	693.60	622.20	591.60	571.20	542.64	2
	ІМТ2		Instructor Media Tower, 27"W x 30"D x 40%"H. 12"H perforated steel access door with 3-point locking mechanism on user side.	2133.00	746.55	725.22	650.57	618.57	597.24	567.38	2
	<i>IMT3</i>		Instructor Media Tower, 27"W x 30"D x 40%"H. 24"H perforated steel access door with 3-point locking mechanism on user side; locking file drawer beneath 24"H access door on user side.	2558.00	895.30	869.72	780.19	741.82	716.24	680.43	2
	ІМТ4		Instructor Media Tower, 27"W x 30"D x 40%"H. 12"H perforated steel access door with 3-point locking mechanism on user side; one box drawer above one file drawer that both lock with a single locking mechanism, 12"H access door on user side.	2810.00	983.50	955.40	857.05	814.90	786.80	747.46	2
4	IMTIT		Optional, lectern top assembly for Instructor Media Tower.	391.00	136.85	132.94	119.26	113.39	109.48	104.01	1
	IMTS		Optional, adjustable steel shelf kit for Instructor Media Tower.	79.00	27.65	26.86	24.10	22.91	22.12	21.01	1
	Optional Configuration	S - Available with a 6 -	8 weeks lead time unless stated otherwise.								
Ì	Casters - Add "C" to model no. (e	.g., IMT1C).		50.00	17.50	17.00	15.25	14.50	14.00	13.30	

- Laminate, banding and frame finish colors and color codes are listed on pages viii-ix.
- To order specify the model number, laminate, banding and frame finish. (e.g., IMT2-MPL385BRN38-GRY02).

CLASSROOM	A FUI	RNIT	URE						SOLD IN F	ULL CARTONS	S ONLY
				List Price			(Tailgate I	Net Price)			
	Quick	Classroom		F.O.B.	\$0-	\$1,001-	\$4,001-	\$15,001-	\$40,001-	\$100,001-	No. of Ctns.
Model No.	Ship	Basics	Description	Warehouse	\$1,000	\$4,000	\$15,000	\$40,000	\$100,000	\$250,000	Per Unit

## **INSTRUCTOR MEDIA STATIONS**

Instructor Media Station (Desk Instructor Media Tower); 30"D x 48"W x 28%"H desk that can be positioned on the right or left side of the Media Tower, 11%" high-pressure laminate particleboard top with T-mold banding and round grommet; steel leg with adjustable nylon glides; perforated steel modesty panel; Instructor Media Tower; exterior footprint dimensions: 27"W x 30"D x 40%"H. High-pressure laminate particleboard top with T-mold banding and round grommet, top measures 27"W x 30"D x 11%" thick; full-length perforated steel panel with access grommet on right and left sides; full-length, perforated steel IT access door

with 3-point locking mechanism or	n non-user side; perforated steel bottom panel with access grommet,	adjustable nylo	n feet.	1		ı		1	
IMS30481	Instructor Media Station (Desk Instructor Media Tower); 30"D x 48"W x 28%"H desk, full-length, perforated steel access door with 3-point locking mechanism on user side.	2829.00	990.15	961.86	862.85	820.41	792.12	752.51	6
IMS30482	Instructor Media Station (Desk Instructor Media Tower); 30"D x 48"W x 28%"H desk, 12"H perforated steel access door with 3-point locking mechanism on user side; two locking file draw- ers beneath 12"H access door on user side.	2921.00	1022.35	993.14	890.91	847.09	817.88	776.99	6
IMS30483	Instructor Media Station (Desk Instructor Media Tower); 30"D x 48"W x 28%"H desk, 24"H perforated steel access door with 3-point locking mechanism on user side; locking file drawer beneath 24"H access door on user side.	3346.00	1171.10	1137.64	1020.53	970.34	936.88	890.04	6
IMS30484	Instructor Media Station (Desk Instructor Media Tower); 30"D x 48"W x 28¾"H desk, 12"H perforated steel access door with 3-point locking mechanism on user side; one box drawer above one file drawer that both lock with a single locking mechanism, 12"H access door on user side.	3598.00	1259.30	1223.32	1097.39	1043.42	1007.44	957.07	6
IMS30561	Instructor Media Station (Desk Instructor Media Tower); 30"D x 56"W x 28%"H desk, full-length, perforated steel access door with 3-point locking mechanism on user side.	3702.00	1295.70	1258.68	1129.11	1073.58	1036.56	984.73	6
IMS30562	Instructor Media Station (Desk Instructor Media Tower); 30"D x 56"W x 28%"H desk, 12"H perforated steel access door with 3-point locking mechanism on user side; two locking file draw- ers beneath 12"H access door on user side.	3026.00	1059.10	1028.84	922.93	877.54	847.28	804.92	6
IMS30563	Instructor Media Station (Desk Instructor Media Tower); 30"D x 56"W x 28%"H desk, 24"H perforated steel access door with 3-point locking mechanism on user side; locking file drawer beneath 24"H access door on user side.	3451.00	1207.85	1173.34	1052.56	1000.79	966.28	917.97	6
IMS30564	Instructor Media Station (Desk Instructor Media Tower); 30"D x 56"W x 28¾"H desk, 12"H perforated steel access door with 3-point locking mechanism on user side; one box drawer above one file drawer that both lock with a single locking mechanism, 12"H access door on user side.	3702.00	1295.70	1258.68	1129.11	1073.58	1036.56	984.73	6
Optional Configurations	Available with a 6 - 8 weeks lead time unless stated otherwise.								

50.00

17.50

17.00

15.25

14.50

14.00

13.30



# **HOW TO ORDER:**

Casters - Add "C" to model no. (e.g., IMS30481C).

- Laminate, banding and frame finish colors and color codes are listed on pages viii-ix.
   To order specify the model number, laminate, banding and frame finish. (e.g., IMS30481-MPL385BRN38-GRY02).

CLASSROOM	I FUI	RNIT	URE	CLASSROOM FURNITURE SOLD IN FULL CARTONS ONLY											
				List Price	(Tailgate Net Price)										
	Quick	Classroom		F.O.B.	\$0-	\$1,001-	\$4,001-	\$15,001-	\$40,001-	\$100,001-	Per				
Model No.	Ship	Basics	Description	Warehouse	\$1,000	\$4,000	\$15,000	\$40,000	\$100,000	\$250,000	Ctn.				

# METONYMY SERIES - Step Stool, Bench and Desk

Metonymy is an innovative three-piece unit with versatility designed right in. It consists of a compact desk, padded bench and footrest that neatly nest together. In an instant, it recombines to become a tip-proof step stool, speaker's podium, standing desk or bookstand. Metonymy features elegant, balanced curves and smooth handholds. All pieces nest for storage within the confines of the 24" x 20" x 30" desk. Constructed of high-pressure laminate on a plywood core, with solid steel frame and non-marring glides. The chair's metal surfaces shall be available El Dorado Bronze metal powder coat finish.



ME	Т		Set includes: 12" high step stool, 18" high bench, and 30" high desk	1418.00	496.30	482.12	432.49	411.22	397.04	377.19	1
ME	TS12		12" high step stool.	315.00	110.25	107.10	96.08	91.35	88.20	83.79	1
ME	TB18		18" high bench.	525.00	183.75	178.50	160.13	152.25	147.00	139.65	1
ME	TD30		30" high desk.	735.00	257.25	249.90	224.18	213.15	205.80	195.51	1

#### **HOW TO ORDER:**

To order, specify the model number color codes listed below. (e.g., METS12GRY005).

#### MET:

Black laminate with Clear edge. Bench seat is upholstered with black fabric. Black stool top - METBLK001
Grey laminate with Smoke edge. Bench seat is upholstered with Graphite fabric. Light Gray stool top - METGRY005
Navy laminate with Clear edge. Bench seat is upholstered with Navy fabric. Dark Gray stool top - METBLU043
Fusion Maple laminate with Clear edge. Bench seat is upholstered with Goose fabric. Brown stool top - METMPL385
Carmel Sagawood laminate with Black edge. Bench seat is upholstered with Black fabric. Black stool top - METWHT066
Asian Sand laminate with Clear edge. Bench seat is upholstered with Goose fabric. Brown stool top - METWHT066

#### <u>METS12.</u>

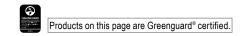
Black laminate with Clear edge and Black stool top - METS12BLK001
Grey laminate with Smoke edge and Light Gray stool top - METS12GRY005
Navy laminate with Clear edge and Dark Gray stool top - METS12BLU043
Fusion Maple laminate with Clear edge and Brown stool top - METS12MPL385
Carmel Sagawood laminate with Black edge and Black stool top - METS12W0D619
Looks Likatre laminate with Smoke edge and Black stool top - METS12WHT066
Asian Sand laminate with Clear edge and Brown stool top - METS12MPL008

#### МЕТВ18

Black laminate with Clear edge and Black fabric - METB18BLK001
Grey laminate with Smoke edge and Graphite fabric - METB18GRY005
Navy laminate with Clear edge and Navy fabric - METB18BLU043
Fusion Maple laminate with Clear edge and Goose fabric - METB18MPL385
Carmel Sagawood laminate with Black edge and Black fabric - METB18W0D619
Looks Likatre laminate with Smoke edge and Black fabric - METB18WHT066
Asian Sand laminate with Clear edge and Goose fabric - METB18MPL008

#### METD30

Black laminate with Clear edge - METD30BLK001 Grey laminate with Smoke edge - METD30GRY005 Navy laminate with Clear edge - METD30BLU043 Fusion Maple laminate with Clear edge - METD30MPL385 Carmel Sagawood laminate with Black edge - METD30W0D619 Looks Likatre laminate with Smoke edge - METD30WHT066 Asian Sand laminate with Clear edge - METD30MPL008



TABLES									SOLD IN F	FULL CARTONS	S ONLY
				List Price			(Tailgate	Net Price)			
	Quick	Classroom		F.O.B.	\$0-	\$1,001-	\$4,001-	\$15,001-	\$40,001-	\$100,001-	No. of Ctns.
Model No.	Ship	Basics	Description	Warehouse	\$1,000	\$4,000	\$15,000	\$40,000	\$100,000	\$250,000	Per Unit

# **MAKERSPACE SERIES TABLES**

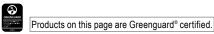
Four steel-tube legs, an unfinished ¾" thick plywood work surface inset into the frame and a 30" fixed-height. Four adjustable nylon-base glides.

Optional configurations include a ¾" thick plywood core surfaced with a high-pressure laminate, adjustable legs with a top height range of 25" to 33" and a stand-up height range of 33" to 41".

Fixed height legs are available with a powder cost finish. Adjustable height upper legs are available with a powder cost finish and change lower legs.

rixed neight legs are available w	ith a powder coat finish. Adjustable height upper legs are available v	vith a powder coa	t finish and chr	omed lower le	gs.				
UNFINISHED PLYWOOD T	OP, 30" FIXED-HEIGHT								
VSC203630U	36"W x 20"D x 30"H, unfinished plywood top	666.00	233.10	226.44	203.13	193.14	186.48	177.16	5
VSC204830U	48"W x 20"D x 30"H, unfinished plywood top	708.00	247.80	240.72	215.94	205.32	198.24	188.33	5
VSC206030U	60"W x 20"D x 30"H, unfinished plywood top	739.00	258.65	251.26	225.40	214.31	206.92	196.57	5
VSC243630U	36"Wx 24"D x 30"H, unfinished plywood top	697.00	243.95	236.98	212.59	202.13	195.16	185.40	5
VSC244830U	48"W x 24"D x 30"H, unfinished plywood top	739.00	258.65	251.26	225.40	214.31	206.92	196.57	5
VSC246030U	60"W x 24"D x 30"H, unfinished plywood top	771.00	269.85	262.14	235.16	223.59	215.88	205.09	5
VSC247230U	72"Wx 24"D x 30"H, unfinished plywood top	813.00	284.55	276.42	247.97	235.77	227.64	216.26	5
VSC248430U	84"W x 24"D x 30"H, unfinished plywood top	865.00	302.75	294.10	263.83	250.85	242.20	230.09	5
VSC304830U	48"W x 30"D x 30"H, unfinished plywood top	792.00	277.20	269.28	241.56	229.68	221.76	210.67	5
VSC306030U	60"W x 30"D x 30"H, unfinished plywood top	834.00	291.90	283.56	254.37	241.86	233.52	221.84	5
VSC307230U	72"Wx30"Dx30"H, unfinished plywood top	876.00	306.60	297.84	267.18	254.04	245.28	233.02	5
VSC308430U	84"W x 30"D x 30"H, unfinished plywood top	928.00	324.80	315.52	283.04	269.12	259.84	246.85	5
VSC309630U	96"W x 30"D x 30"H, unfinished plywood top	981.00	343.35	333.54	299.21	284.49	274.68	260.95	5
VSC364830U	48"W x 36"D x 30"H, unfinished plywood top	886.00	310.10	301.24	270.23	256.94	248.08	235.68	5
VSC366030U	60"W x 36"D x 30"H, unfinished plywood top	928.00	324.80	315.52	283.04	269.12	259.84	246.85	5
VSC367230U	72"Wx36"Dx30"H, unfinished plywood top	1233.00	431.55	419.22	376.07	357.57	345.24	327.98	5
VSC368430U	84"W x 36"D x 30"H, unfinished plywood top	1285.00	449.75	436.90	391.93	372.65	359.80	341.81	5
VSC369630U	96"Wx 36"Dx 30"H, unfinished plywood top	1338.00	468.30	454.92	408.09	388.02	374.64	355.91	5
<b>Optional Configurations</b>	- Available with a 6 - 8 weeks lead time unless stated otherwise.								
Laminate Top - Remove "U" from I	model no. (e.g., VSC203630).	50.00	17.50	17.00	15.25	14.50	14.00	13.30	
Adjustable Height Legs (25"-33")	Remove "30" and add "ADJ" to model no. (e.g., VSC2036ADJ).	30.00	10.50	10.20	9.15	8.70	8.40	7.98	
STAND-UP, UNFINISHED I	PLYWOOD TOP, 33"-41" ADJUSTABLE HEIGHT								
VSC2448ADJUSU	48"Wx 24"D x 33"-41"H, stand-up, unfinished plywood top	855.00	299.25	290.70	260.78	247.95	239.40	227.43	6
VSC2454ADJUSU	54"W x 24"D x 33"-41"H, stand-up, unfinished plywood top	876.00	306.60	297.84	267.18	254.04	245.28	233.02	6
VSC2460ADJUSU	60"W x 24"D x 33"-41"H, stand-up, unfinished plywood top	886.00	310.10	301.24	270.23	256.94	248.08	235.68	6
VSC2472ADJUSU	72 "W x 24"D x 33"-41"H, stand-up, unfinished plywood top	928.00	324.80	315.52	283.04	269.12	259.84	246.85	6
VSC3048ADJUSU	48"W x 30"D x 33"-41"H, stand-up, unfinished plywood top	907.00	317.45	308.38	276.64	263.03	253.96	241.26	6
VSC3054ADJUSU	54"W x 30"D x 33"-41"H, stand-up, unfinished plywood top	928.00	324.80	315.52	283.04	269.12	259.84	246.85	6
VSC3060ADJUSU	60"W x 30"D x 33"-41"H, stand-up, unfinished plywood top	949.00	332.15	322.66	289.45	275.21	265.72	252.43	6
VSC3072ADJUSU	72"W x 30"D x 33"-41"H, stand-up, unfinished plywood top	991.00	346.85	336.94	302.26	287.39	277.48	263.61	6
Optional Configurations	- Available with a 6 - 8 weeks lead time unless stated otherwise.								
Laminate Top - Remove "U" from I	nodel no. (e.g., VSC2448ADJSU).	50.00	17.50	17.00	15.25	14.50	14.00	13.30	
Optional Accessories									
VSCPSP	Seven-outlet power strip with surge protection attached to an unfinished plywood panel. Pow strip can be mounted inward or outward on Makerspace Tables. 173/16″L x 51/4″ W x 23/4″	er	64.40	62.56	56.12	53.36	51.52	48.94	1

- Laminate top and frame finish colors and color codes are listed on pages viii-ix.
   To order models with laminate top, specify the model number, laminate and frame finish color codes (e.g., VSC203630-MPL385CLR-GRY02)
   To order models with unfinished plywood top, specify the model number, top (NATURAL) and frame finish color codes (e.g., VSC203630U-NATURAL-GRY02)



<b>TABLES</b>									SOLD IN F	FULL CARTONS	S ONLY
				List Price			(Tailgate I	Net Price)			
	Quick	Classroom		F.O.B.	\$0-	\$1,001-	\$4,001-	\$15,001-	\$40,001-	\$100,001-	No. of Ctns.
Model No.	Ship	Basics	Description	Warehouse	\$1,000	\$4,000	\$15,000	\$40,000	\$100,000	\$250,000	Per Unit

# 4000 SERIES - Activity Tables

Tubular steel legs. Models are available with an 11/6" thick particleboard-core high-pressure laminate work surface with 11/6" profile T-mold edge banding. Top height adjusts from 22" to 30" in one-inch increments. Standard upper legs have a powder coat finish with chrome lower legs. Nylon-base swivel glides. Optional steel-base and felt-base glides are available.

# Optional Configurations include: • All-chromod adjustable leave

- All-chromed adjustable legs are enabling a top height of 22" to 30" in one-inch increments. Models with fully chromed adjustable legs include the letters CHRM.
- Short adjustable legs are enabling a top height of 17" to 25" in one-inch increments. Models with short adjustable legs include the letters LO.
- All-chromed short adjustable legs enabling a top height of 17" to 25" in one-inch increments. Models with short adjustable legs include the letters LO.
- All chromed non-adjustable legs enabling a 30" top height. Models with chromed non-adjustable legs include the letters N.
- Wheelchair-height adjustable legs are enabling a top height of 26" to 34" in one-inch increments. Models with wheelchair-height adjustable legs include the letters W.
- Work surfaces that have an optional urethane-based Sure Edge® finish.

Optional Accessories: (1) For a high-impact plastic book box, specify model UBOOK; (2) For a high-impact plastic tote tray kit, specify model UTOTE; (3) For a tie plate kit, specify model UGANG.

TTT	482436		<b>√</b> pg. 24	24" x 36", standard legs, 22"-30" height.	260.00	91.00	88.40	79.30	75.40	72.80	69.16	2
	482448	<b>√</b> pg. 8	<b>√</b> pg. 24	24" x 48", standard legs, 22"-30" height.	281.00	98.35	95.54	85.71	81.49	78.68	74.75	2
	482460	<b>√</b> pg. 8	<b>√</b> pg. 24	24" x 60", standard legs, 22"-30" height.	344.00	120.40	116.96	104.92	99.76	96.32	91.50	2
	482472		<b>√</b> pg. 24	24" x 72", standard legs, 22"-30" height.	386.00	135.10	131.24	117.73	111.94	108.08	102.68	2
M	483036			30" x 36", standard legs, 22"-30" height.	271.00	94.85	92.14	82.66	78.59	75.88	72.09	2
	483048		<b>√</b> pg. 24	30" x 48", standard legs, 22"-30" height.	292.00	102.20	99.28	89.06	84.68	81.76	77.67	2
	483060	<b>√</b> pg. 8	<b>√</b> pg. 24	30" x 60", standard legs, 22"-30" height.	355.00	124.25	120.70	108.28	102.95	99.40	94.43	2
	483072	<b>√</b> pg. 8	<b>√</b> pg. 24	30" x 72", standard legs, 22"-30" height.	397.00	138.95	134.98	121.09	115.13	111.16	105.60	2
1	483636			36" x 36", standard legs, 22"-30" height.	281.00	98.35	95.54	85.71	81.49	78.68	74.75	2
	483660		<b>√</b> pg. 24	36" x 60", standard legs, 22"-30" height.	365.00	127.75	124.10	111.33	105.85	102.20	97.09	2
	483672	<b>√</b> pg. 8	<b>√</b> pg. 24	36" x 72", standard legs, 22"-30" height.	407.00	142.45	138.38	124.14	118.03	113.96	108.26	2
m	4836R			36" round, standard legs, 22"-30" height.	281.00	98.35	95.54	85.71	81.49	78.68	74.75	2
	4842R		<b>√</b> pg. 24	42" round, standard legs, 22"-30" height.	349.00	122.15	118.66	106.45	101.21	97.72	92.83	2
	484848		<b>√</b> pg. 24	48" x 48", standard legs, 22"-30" height.	428.00	149.80	145.52	130.54	124.12	119.84	113.85	2
	4848R	<b>√</b> pg. 8	<b>√</b> pg. 24	48" round, standard legs, 22"-30" height.	428.00	149.80	145.52	130.54	124.12	119.84	113.85	2
	4860R		<b>√</b> pg. 24	60" round, standard legs, 22"-30" height.	567.00	198.45	192.78	172.94	164.43	158.76	150.82	2
m	48CLO48			48" clover, standard legs, 22"-30" height.	438.00	153.30	148.92	133.59	127.02	122.64	116.51	2
	48COOP72		<b>√</b> pg. 24	36" x 72" half-moon, standard legs, 22"-30" height.	705.00	246.75	239.70	215.03	204.45	197.40	187.53	2
	48FLOW60		<b>√</b> pg. 24	60" flower, standard legs, 22"-30" height.	834.00	291.90	283.56	254.37	241.86	233.52	221.84	2
	48HORSE60		<b>√</b> pg. 24	60" x 66" horseshoe, standard legs, 22"-30" height.	795.00	278.25	270.30	242.48	230.55	222.60	211.47	2
HI	48HORSE60DC		<b>√</b> pg. 24	60" deep-center horseshoe, standard legs, 22"-30" height.	795.00	278.25	270.30	242.48	230.55	222.60	211.47	3
	48KID72	<b>√</b> pg. 9	<b>√</b> pg. 24	48" x 72" kidney, standard legs, 22"-30" height.	705.00	246.75	239.70	215.03	204.45	197.40	187.53	2

4000 Series continued on page 80.



<b>TABLES</b>									SOLD IN F	FULL CARTONS	S ONLY
				List Price			(Tailgate I	Net Price)			
	Quick	Classroom		F.O.B.	\$0-	\$1,001-	\$4,001-	\$15,001-	\$40,001-	\$100,001-	No. of Ctns.
Model No.	Ship	Basics	Description	Warehouse	\$1,000	\$4,000	\$15,000	\$40,000	\$100,000	\$250,000	Per Unit

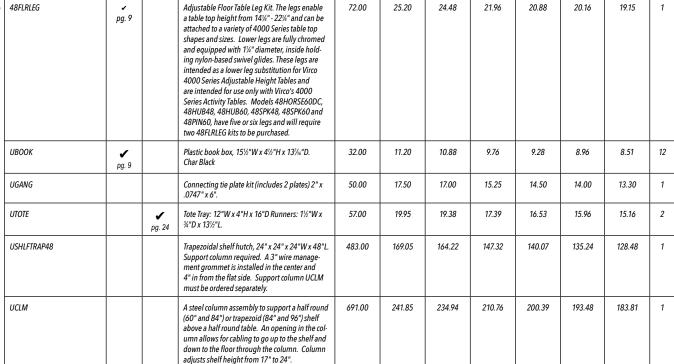
	4000 SERIES - Acti	vity Tab	les con	tinued								
TI	48TRAP48		<b>√</b> pg. 24	24" x 48" trapezoid, standard legs, 22"-30" height.	258.00	90.30	87.72	78.69	74.82	72.24	68.63	2
	48TRAP60	<b>√</b> pg. 9	<b>√</b> pg. 24	30" x 60" trapezoid, standard legs, 22"-30" height.	408.00	142.80	138.72	124.44	118.32	114.24	108.53	2
	48TRAP84			42" x 84" trapezoid, standard legs, 22"-30" height.	637.00	222.95	216.58	194.29	184.73	178.36	169.44	2
	48BU5060			50" x 60" Bubble, standard legs, 22"-30" height.	567.00	198.45	192.78	172.94	164.43	158.76	150.82	2
	48HUB48			48" Hub, standard legs, 22"-30" height.	438.00	153.30	148.92	133.59	127.02	122.64	116.51	3
	48HUB60			60" Hub, standard legs, 22"-30" height.	567.00	198.45	192.78	172.94	164.43	158.76	150.82	3
	48LF3060			30" x 60" Leaf, standard legs, 22"-30" height.	407.00	142.45	138.38	124.14	118.03	113.96	108.26	2
	48NEST48			48" Nest, standard legs, 22"-30" height.	300.00	105.00	102.00	91.50	87.00	84.00	79.80	2
	48NEST54		<b>√</b> pg. 24	54" Nest, standard legs, 22"-30" height.	342.00	119.70	116.28	104.31	99.18	95.76	90.97	2
	48NEST60		<b>√</b> pg. 24	60" Nest, standard legs, 22"-30" height.	384.00	134.40	130.56	117.12	111.36	107.52	102.14	2
M	48PIN60			60" Pinwheel, standard legs, 22"-30" height.	567.00	198.45	192.78	172.94	164.43	158.76	150.82	3
	48SL3048			30" x 48" Slide, standard legs, 22"-30" height.	344.00	120.40	116.96	104.92	99.76	96.32	91.50	2
	48SL3054		<b>√</b> pg. 24	30" x 54" Slide, standard legs, 22"-30" height.	376.00	131.60	127.84	114.68	109.04	105.28	100.02	2
	48SL3060		<b>√</b> pg. 24	30" x 60" Slide, standard legs, 22"-30" height.	407.00	142.45	138.38	124.14	118.03	113.96	108.26	2
	48SL3648			36" x 48" Slide, standard legs, 22"-30" height.	420.00	147.00	142.80	128.10	121.80	117.60	111.72	2
	48SL3654			36" x 54" Slide, standard legs, 22"-30" height.	513.00	179.55	174.42	156.47	148.77	143.64	136.46	2
	48SL3660			36" x 60" Slide, standard legs, 22"-30" height.	517.00	180.95	175.78	157.69	149.93	144.76	137.52	2
	48SPK48			48" Spoke, standard legs, 22"-30" height.	438.00	153.30	148.92	133.59	127.02	122.64	116.51	3
	48SPK60			60" Spoke, standard legs, 22"-30" height.	540.00	189.00	183.60	164.70	156.60	151.20	143.64	3
	48SWV54		<b>√</b> pg. 24	54" Swerve, standard legs, 22"-30" height.	567.00	198.45	192.78	172.94	164.43	158.76	150.82	2
	Optional Configuration	<b>IS</b> - Availabl	e with a 6 -	8 weeks lead time unless stated otherwise.								
	All-Chrome Legs - Add "CHRM"				40.00	14.00	13.60	12.20	11.60	11.20	10.64	
	Short Legs - Add "LO" to model i	10. (e.g., 482	436LO).		10.00	3.50	3.40	3.05	2.90	2.80	2.66	
	All-Chrome Short Legs - Add "LC	OCHRM" to m	odel no. (e.	g., 482436LOCHRM).	40.00	14.00	13.60	12.20	11.60	11.20	10.64	
	Non-Adjustable All-Chrome Leg	s - Add "N" to	model no.	(e.g., 482436N).	40.00	14.00	13.60	12.20	11.60	11.20	10.64	
	Wheelchair Legs - Add "W" to m	odel no. (e.g	, 482436W	).	40.00	14.00	13.60	12.20	11.60	11.20	10.64	
	Sure Edge Finish - Add "AE" to n	nodel no. (e.g	g., 482436A	E).	Add 15% to t	he base model	no. See How to	Order for more	info.			
ı				<b>A</b>								

<b>TABLES</b>									SOLD IN F	ULL CARTONS	S ONLY
				List Price	(Tailgate Net Price)						
	Quick	Classroom		F.O.B.	\$0-	\$1,001-	\$4,001-	\$15,001-	\$40,001-	\$100,001-	Per
Model No.	Ship	Basics	Description	Warehouse	\$1,000	\$4,000	\$15,000	\$40,000	\$100,000	\$250,000	Ctn.

# 4000 SERIES - Activity Tables continued

#### **Optional Accessories**







# **HOW TO ORDER:**

UGRMT27

- Top, banding and frame finish colors are listed on pages viii-ix.
- To order, specify the model number, top, banding and frame finish color codes (e.g., 482436-OAK084BLK01-BLK01).

ing 23/4" sleeves. Black.

Grommet kit, two grommet covers with match-

- Glide Options.
- Felt-Base Glides Add "FG" to model no. (e.g. 482436FG)
- Steel-Base Glides Add "SG" to model no. (e.g. 482436SG)
- Sure Edge Finish Option: Add 15% to the base model no. (Example: If the model 482436 list price is \$365.00, then the price for model 482436AE with the Sure Edge Finish will be \$420.00 (rounded to the nearest dollar).

57.00

19.95

19.38

17.39

16.53

15.96

15.16

2

TABLES									SOLD IN F	FULL CARTONS	S ONLY
				List Price			(Tailgate I	Net Price)			
	Quick	Classroom		F.O.B.	\$0-	\$1,001-	\$4,001-	\$15,001-	\$40,001-	\$100,001-	No. of Ctns.
Model No.	Ship	Basics	Description	Warehouse	\$1,000	\$4,000	\$15,000	\$40,000	\$100,000	\$250,000	Per Unit

# **5000 SERIES - Activity Tables**

Tubular steel thick profile legs. Models are available with an 11/4" thick particleboard-core high-pressure laminate work surface with 11/4" profile T-mold edge banding. Models come standard with a 30" fixed-height. Metal surfaces are available with a powder coat finish. Adjustable height legs have a powder coat finish upper with chrome lower legs.

- Optional Configurations include:

  24" to 32" adjustable legs with ABS plastic glides. (ADJ)

  26" to 34" adjustable legs with locking casters. (ADJC)

- 30" fixed height legs with locking casters. (C)
  30" fixed height legs with locking casters. (C)
  30" to 39" adjustable legs with ABS plastic glides. (ADJSU)
  30" to 39" adjustable legs with locking casters. (ADJCSU)
  Work surfaces that have an optional urethane-based Sure Edge® finish.

	<ul> <li>Work surfaces that have an optional</li> </ul>	urethane-basi	ed Sure Edge® finish.								
III	50243630		24" x 36", 30" height.	377.00	131.95	128.18	114.99	109.33	105.56	100.28	2
	50244830		24" x 48", 30" height.	399.00	139.65	135.66	121.70	115.71	111.72	106.13	2
,, ,	50246030		24" x 60", 30" height.	465.00	162.75	158.10	141.83	134.85	130.20	123.69	2
	50247230		24" x 72", 30" height.	509.00	178.15	173.06	155.25	147.61	142.52	135.39	2
M	50303630		30" x 36", 30" height.	388.00	135.80	131.92	118.34	112.52	108.64	103.21	2
M	50304830	<b>√</b> pg. 25	30" x 48", 30" height.	410.00	143.50	139.40	125.05	118.90	114.80	109.06	2
M	50306030	<b>√</b> pg. 25	30" x 60", 30" height.	476.00	166.60	161.84	145.18	138.04	133.28	126.62	2
	50307230	<b>√</b> pg. 25	30" x 72", 30" height.	520.00	182.00	176.80	158.60	150.80	145.60	138.32	2
闻	50363630		36" x 36", 30" height.	399.00	139.65	135.66	121.70	115.71	111.72	106.13	2
M	50366030		36" x 60", 30" height.	487.00	170.45	165.58	148.54	141.23	136.36	129.54	2
M	50367230		36" x 72", 30" height.	531.00	185.85	180.54	161.96	153.99	148.68	141.25	2
Ш	5036R30		36" round, 30" height.	399.00	139.65	135.66	121.70	115.71	111.72	106.13	2
前	5042R30		42" round, 30" height.	470.00	164.50	159.80	143.35	136.30	131.60	125.02	2
	50484830		48" x 48", 30" height.	553.00	193.55	188.02	168.67	160.37	154.84	147.10	2
闸	5048R30		48" round, 30" height.	553.00	193.55	188.02	168.67	160.37	154.84	147.10	2
	5060R30	<b>✓</b> pg. 25	60" round, 30" height.	699.00	244.65	237.66	213.20	202.71	195.72	185.93	2
ŢŢŢ	50BU506030		50" x 60" bubble, 30" height.	699.00	244.65	237.66	213.20	202.71	195.72	185.93	2
M	50CLO4830		48" clover, 30" height.	563.00	197.05	191.42	171.72	163.27	157.64	149.76	2
M	50COOP7230		36" x 72" cooperative, 30" height.	843.00	295.05	286.62	257.12	244.47	236.04	224.24	2
M	50FLOW6030		60" flower, 30" height.	978.00	342.30	332.52	298.29	283.62	273.84	260.15	2
· · ·	50HORS6030		60" x 66" horseshoe, 30" height.	937.00	327.95	318.58	285.79	271.73	262.36	249.24	2
FM	50HORS60DC30		60" deep-center horseshoe, 30" height.	937.00	327.95	318.58	285.79	271.73	262.36	249.24	2
	50HUB4830		48" hub, 30" height.	563.00	197.05	191.42	171.72	163.27	157.64	149.76	3

<b>TABLES</b>									SOLD IN F	FULL CARTONS	S ONLY
				List Price			(Tailgate I	Net Price)			
	Quick	Classroom		F.O.B.	\$0-	\$1,001-	\$4,001-	\$15,001-	\$40,001-	\$100,001-	No. of Ctns.
Model No.	Ship	Basics	Description	Warehouse	\$1,000	\$4,000	\$15,000	\$40,000	\$100,000	\$250,000	Per Unit

5000 SERIES - Activ	ity Tables co	ntinued							
50HUB6030		60" hub, 30" height.	699.00	244.65	237.66	213.20	202.71	195.72	185.93
50KID7230	<b>√</b> pg. 25	48" x 72" kidney, 30" height.	843.00	295.05	286.62	257.12	244.47	236.04	224.24
50LF306030		30"x60" leaf, 30" height.	531.00	185.85	180.54	161.96	153.99	148.68	141.25
50NEST4830		48" nest, 30" height.	419.00	146.65	142.46	127.80	121.51	117.32	111.45
50NEST5430	<b>√</b> pg. 25	54" nest, 30" height.	463.00	162.05	157.42	141.22	134.27	129.64	123.16
50NEST6030	<b>√</b> pg. 25	60" nest, 30" height.	507.00	177.45	172.38	154.64	147.03	141.96	134.86
50PIN6030		60" pinwheel, 30" height.	699.00	244.65	237.66	213.20	202.71	195.72	185.93
50SL304830		30" x 48" slide, 30" height.	465.00	162.75	158.10	141.83	134.85	130.20	123.69
50SL305430	<b>✓</b> pg. 25	30" x 54" slide, 30" height.	498.00	174.30	169.32	151.89	144.42	139.44	132.47
50SL306030	<b>✓</b> pg. 25	30" x 60" slide, 30" height.	531.00	185.85	180.54	161.96	153.99	148.68	141.25
50SL364830		36" x 48" slide, 30" height.	544.00	190.40	184.96	165.92	157.76	152.32	144.70
50SL365430		36" x 54" slide, 30" height.	656.00	229.60	223.04	200.08	190.24	183.68	174.50
50SL366030		36" x 60" slide, 30" height.	661.00	231.35	224.74	201.61	191.69	185.08	175.83
50SPK4830		48" spoke, 30" height.	563.00	197.05	191.42	171.72	163.27	157.64	149.76
50SPK6030		60" spoke, 30" height.	705.00	246.75	239.70	215.03	204.45	197.40	187.53
50SWV5430	<b>✓</b> pg. 25	54"swerve, 30" height.	699.00	244.65	237.66	213.20	202.71	195.72	185.93
50TRAP4830		24" x 48" trapezoid, 30" height.	375.00	131.25	127.50	114.38	108.75	105.00	99.75
50TRAP6030	<b>✓</b> pg. 25	30"x 60" trapezoid, 30" height.	532.00	186.20	180.88	162.26	154.28	148.96	141.51
50TRAP8430		42" x 84" trapezoid, 30" height.	487.00	170.45	165.58	148.54	141.23	136.36	129.54
<b>Optional Configurations</b>	- Available with a 6	- 8 weeks lead time unless stated otherwise.							
24"-32" adjustable legs with ABS 502436ADJ).	plastic glide - Remove	"30" and add "ADJ" to model no. (e.g.,	30.00	10.50	10.20	9.15	8.70	8.40	7.98
26"-34" adjustable legs with locki 502436ADJC).	ing casters - Remove *	30" and add "ADJC" to model no. (e.g.,	80.00	28.00	27.20	24.40	23.20	22.40	21.28
30" fixed height legs with locking	casters - Add "C" to r	nodel no. (e.g., 50243630C).	50.00	17.50	17.00	15.25	14.50	14.00	13.30
	ot available on all tabl	e "30" and add "ADJSU" to model no. (e.g., es. Contact your sales representative for availabil- 42" round.	70.00	24.50	23.80	21.35	20.30	19.60	18.62
	not available on all tal	30" and add "ADJCSU" to model no. (e.g., iles. Contact your sales representative for availabil- 42" round.	120.00	42.00	40.80	36.60	34.80	33.60	31.92
Sure Edge Finish - Add "AE" to mo	odel no. (e.g., 502436.	4E30).	Add 15% to to	he base model	no. See How to	Order for mor	e info.		
110111 TO ODDED									

- Top, banding and frame finish colors are listed on pages viii-ix.
   To order, specify the model number, top, n banding and frame finish color codes (e.g., 50243630-OAK084BLK01-BLK01).
   Sure Edge Finish Option: Add 15% to the base model no. (Example: If the model 50243630 list price is \$365.00, then the price for model 502436AE30 with the Sure Edge Finish will be \$420.00 (rounded to the nearest dollar).



TABLES									SOLD IN F	FULL CARTONS	S ONLY
				List Price			(Tailgate I	Net Price)			
	Quick	Classroom		F.O.B.	\$0-	\$1,001-	\$4,001-	\$15,001-	\$40,001-	\$100,001-	No. of Ctns.
Model No.	Ship	Basics	Description	Warehouse	\$1,000	\$4,000	\$15,000	\$40,000	\$100,000	\$250,000	Per Unit

#### 5700 SERIES - Tables

Tubular steel fixed height legs. Models are available with 1%" thick particleboard-core high-pressure laminate work surface with 1%" T-mold edge banding. Fully chromed non-adjustable legs enabling a 30" top height. Each leg shall be equipped with a 11/4" diameter, inside-holding nylon-base swivel glides. Wire management can be achieved by routing wires through the work surface grommet and down the inside of the leg. Wires can enter and exit through the leg opening at the top of the leg for access under the work surface, and/or wires can run down the leg and exit through leg opening at the bottom of the leg. Adjustable height upper legs have a powder coat finish with chrome lower legs.

Optional Configurations include:

- 24" to 32" adjustable legs. (ADJ)
- Work surfaces that have an optional urethane-based Sure Edge® finish.
- Optional Power Management: Includes one two-port USB/1 Power Outlet (P1). Power management node comes standard in Black.

1	T



**Optional Configurations** - Available with a 6 - 8 weeks lead time unless stated otherwise.

Cura Edga Finish Add "AF" to model no (a.g. 572440AF)	Add 150/ to th	na hasa madal	no Coo Howto	Order for mare	info		-	
One two-port USB/1 Power Outlet - Add "P1" to model no. (e.g., 57246030P1).	27.00	9.45	9.18	8.24	7.83	7.56	7.18	
24"-32" adjustable - Remove "30" and add "ADJ" to model no. (e.g., 572460ADJ).	30.00	10.50	10.20	9.15	8.70	8.40	7.98	



# Ontional Accessories

Optional Accessories										
ТКВМТ19		Keyboard mouse tray. 15"D x 19¼"W. Char Black-BLK01	277.00	96.95	94.18	84.49	80.33	77.56	73.68	1
TKBMT27	<b>√</b> pgs. 25,27	Keyboard mouse tray. 15"D x 27%"W.	336.00	117.60	114.24	102.48	97.44	94.08	89.38	1
ТКВМТС27		Keyboard mouse tray, curved. 12" x 27".	345.00	120.75	117.30	105.23	100.05	96.60	91.77	1

#### **HOW TO ORDER:**

87PF2436

- Top, banding and frame finish colors are listed on pages viii-ix.
- To order, specify the model number, top, banding and frame finish color codes (e.g., 57246030-OAK084BLK01-BLK01).

24"W x 36"L x 22"-30"H.

• Sure Edge Finish Option: Add 15% to the base model no. (Example: If the model 572460 list price is \$365.00, then the price for model 572460AE with the Sure Edge Finish will be \$420.00 (rounded to the nearest dollar).

# **FUTURE ACCESS® SERIES - Computer Tables**

Tubular steel pedestal legs, wire management panel. Available with a particleboard-core high-pressure laminate work surface with front and back sides post formed to a full radius. Ends have 3 mil. PVC Black edge banding. Tops are equipped with a 2%" diameter grommet. Adjustable top height range of 22" to 30". Four adjustable nylon glides. The upper legs are available with a powder coat finish. The lower legs are

Optional Accessories: (1) 29" wide keyboard mouse tray, specify TKBMT29; (2) 27" wide keyboard mouse tray, specify TKBMT27; (3) 24" wide keyboard mouse tray, specify TKBMT24; (4) CPU holder, specify T87CPU; (5) vertical cord manager, specify TVCM; (6) grommet kit with 31/2" diameter specify UGRMT35; (8) casters, specify U87CAST; (9) tie plate pack, specify UGANG; (10) half round shelf, specify 87PFSHLF48; (11) adjustable column for model 87PFSHLF48 half round shelf, specify UCLM.

1069.00

374.15

363.46

326.05











	87PF2448		24"W x 48"L x 22"-30"H.	1234.00	431.90	419.56	376.37	357.86	345.52	328.24	4
	87PF2460		24"W x 60"L x 22"-30"H.	1419.00	496.65	482.46	432.80	411.51	397.32	377.45	4
	87PF2472		24"W x 72"L x 22"-30"H.	1492.00	522.20	507.28	455.06	432.68	417.76	396.87	4
	87PF3036		30"W x 36"L x 22"-30"H.	1133.00	396.55	385.22	345.57	328.57	317.24	301.38	4
	87PF3048		30"W x 48"L x 22"-30"H.	1275.00	446.25	433.50	388.88	369.75	357.00	339.15	4
	87PF3060		30"W x 60"L x 22"-30"H.	1476.00	516.60	501.84	450.18	428.04	413.28	392.62	4
	87PF3072		30"W x 72"L x 22"-30"H	1626.00	569.10	552.84	495.93	471.54	455.28	432.52	4
•	87PFHR48		24"W x 48"L x 22"-30"H half round	1064.00	372.40	361.76	324.52	308.56	297.92	283.02	4
	87PFHR60		30"W x 60"L x 22"-30"H half round	1251.00	437.85	425.34	381.56	362.79	350.28	332.77	4
	87PFHR84		40"W x 84"L x 22"-30"H half round	2041.00	714.35	693.94	622.51	591.89	571.48	542.91	4
	Optional Accessories										
	TKBMT19		Keyboard mouse tray. 15"D x 191/4"W.	277.00	96.95	94.18	84.49	80.33	77.56	73.68	1



Keyboard mouse tray. 15"D x 243/4"W.

379.00

132.65

128.86

115.60

109.91

106.12

100.81

4

284.35

310.01

299.32

<b>TABLES</b>									SOLD IN F	FULL CARTONS	S ONLY
				List Price			(Tailgate I	Net Price)			
	Quick	Classroom		F.O.B.	\$0-	\$1,001-	\$4,001-	\$15,001-	\$40,001-	\$100,001-	No. of Ctns.
Model No.	Ship	Basics	Description	Warehouse	\$1,000	\$4,000	\$15,000	\$40,000	\$100,000	\$250,000	Per Unit

<b>Optional Accessorie</b>	s									
TKBMT27	pgs. 25,27	Keyboard mouse tray. 15"D x 27%"W.	336.00	117.60	114.24	102.48	97.44	94.08	89.38	1
ТКВМТ29	pg. 25	Keyboard mouse tray. 15"D x 29"W.	336.00	117.60	114.24	102.48	97.44	94.08	89.38	1
T87CPU		CPU holder: accommodates CPUs between 5½" and 10" wide; height-adjustment range is 6" to 19½" if inside-mounted, or 6" to 24¾" if outside-mounted.	423.00	148.05	143.82	129.02	122.67	118.44	112.52	1
CPUCADDY		Mobile CPU holder. 19%:"Lx 10%:"H. A cable lock is included with each unit to secure the CPU holder to a table leg. Supports a com- puter that is between 3" and 8" wide.	356.00	124.60	121.04	108.58	103.24	99.68	94.70	1
T762ELECT		Electrical power strip/surge protector: 12' cord and 7 electrical outlets.	139.00	48.65	47.26	42.40	40.31	38.92	36.97	1
ТРТРЗ		Power/communication outlet.	459.00	160.65	156.06	140.00	133.11	128.52	122.09	1
TVCM		Vertical cord manager.	192.00	67.20	65.28	58.56	55.68	53.76	51.07	1
UGRMT35		Grommet kit, two grommet covers with matching 3%" sleeves. (for use with 2"W x 2%"D power pole)	57.00	19.95	19.38	17.39	16.53	15.96	15.16	2
U87CAST		Four pack of swivel casters.	164.00	57.40	55.76	50.02	47.56	45.92	43.62	1
UGANG		Connecting tie plate kit (includes 2 plates).	50.00	17.50	17.00	15.25	14.50	14.00	13.30	1
87PFSHLF48		24" x 48" half round shelf. The shelf is equipped with a 3" grommet.	995.00	348.25	338.30	303.48	288.55	278.60	264.67	1
UCLM		A steel column assembly to support a half round (60" and 84") or trapezoid (84" and 96") shelf above a half round table. An opening in the column allows for cabling to go up to the shelf and down to the floor through the column. Column adjusts shelf height from 17" to 24" in one-inch increments. Specify model no.	691.00	241.85	234.94	210.76	200.39	193.48	183.81	1

- Laminate and frame finish colors are listed on pages viii-ix.
   To order, specify the model number, top, and frame finish color codes (e.g., 87PF3036-GRY091-BLK01).

TA	BLES									SOLD IN F	FULL CARTONS	S ONLY
					List Price			(Tailgate I	Net Price)			
		Quick	Classroom		F.O.B.	\$0-	\$1,001-	\$4,001-	\$15,001-	\$40,001-	\$100,001-	No. of Ctns.
Model N	No.	Ship	Basics	Description	Warehouse	\$1,000	\$4,000	\$15,000	\$40,000	\$100,000	\$250,000	Per Unit

# 8700 SERIES - Computer Tables

Tubular steel pedestal legs. Models are available with an 11/6" thick particleboard-core high-pressure laminate work surface with 11/6" profile T-mold edge banding. Adjustable top height range of 22" to 30". Four adjustable nylon-base swivel glides. The upper legs are available with a powder coat finish. The lower legs are chromed.

Optional configurations include work surfaces that have an optional urethane-based Sure Edge\* finish.

Optional Accessories: (1) 29" wide keyboard mouse tray, specify TKBMT29; (2) 27" wide keyboard mouse tray, specify TKBMT27; (3) 24" wide keyboard mouse tray, specify TKBMT24; (4) CPU holder, specify TRBMT29; (5) vertical cord manager, specify TVCM; (6) grommet kit with 3½" diameter, specify UGRMT35; (7) grommet kit with 2¾" diameter specify UGRMT27; (8) casters, specify U87CAST; (9) tie plate pack, specify UGANG; (10) wire management panel, specify TWMP.

	UGANG; (10) wire managemen	nt panel, spe	ecify TWMP.	, , , , , , ,	,3		, ,	,,,	.,,			
•	872436		<b>√</b> pg. 25	24"W x 36"L x 22"-30"H.	396.00	138.60	134.64	120.78	114.84	110.88	105.34	3
	872448	<b>√</b> pg. 10	<b>√</b> pg. 25	24"W x 48"L x 22"-30"H.	465.00	162.75	158.10	141.83	134.85	130.20	123.69	3
,	872460	<b>y</b> pg. 10	<b>√</b> pg. 25	24"W x 60"L x 22"-30"H.	523.00	183.05	177.82	159.52	151.67	146.44	139.12	3
	872472		<b>√</b> pg. 25	24"W x 72"L x 22"-30"H.	654.00	228.90	222.36	199.47	189.66	183.12	173.96	3
	873036			30"W x 36"L x 22"-30"H.	480.00	168.00	163.20	146.40	139.20	134.40	127.68	3
,	873048		<b>√</b> pg. 25	30"W x 48"L x 22"-30"H.	534.00	186.90	181.56	162.87	154.86	149.52	142.04	3
	873060	pg. 10	<b>√</b> pg. 25	30"W x 60"L x 22"-30"H.	607.00	212.45	206.38	185.14	176.03	169.96	161.46	3
	873072	<b>√</b> pg. 10		30"W x 72"L x 22"-30"H.	736.00	257.60	250.24	224.48	213.44	206.08	195.78	3
-	873672			36"W x 72"Lx 22"-30"H.	760.00	266.00	258.40	231.80	220.40	212.80	202.16	3
,	872048QR			20"D x 48"W x 22"-30"H quarter-round adjust- able height table. Ouarter-round shaped sur- face allows for 4 tables to be grouped together in a circular formation.	494.00	172.90	167.96	150.67	143.26	138.32	131.40	2
-	87TRAP48			24"W x 24"W x 24"W x 48"L x 22"-30"H.	689.00	241.15	234.26	210.15	199.81	192.92	183.27	3
	87TRAP60			30"W x 30"W x 30"W x 60"L x 22"-30"H.	733.00	256.55	249.22	223.57	212.57	205.24	194.98	3
-	87TRAP84			42"W x 42"W x 42"W x 84"L x 22"-30"H.	1419.00	496.65	482.46	432.80	411.51	397.32	377.45	3
*:	872430CC			24"W x 30"D x 30"H, corner connector with two tie-plates and one support leg.	347.00	121.45	117.98	105.84	100.63	97.16	92.30	2
	873030CC			30"W x 30"D x 30"H, corner connector with two tie-plates and one support leg.	347.00	121.45	117.98	105.84	100.63	97.16	92.30	2
Ì	Optional Configuration	<b>IS</b> - Availab	le with a 6	8 weeks lead time unless stated otherwise.								
	Sure Edge Finish - Add "AE" to r	nodel no. (e	.g., 572460	4 <i>E</i> ).	Add 15% to th	ne base model i	no. See How to	Order for more	info.			
Ì												

277.00

379.00

336.00

336.00

345.00

345.00

423.00

356.00

132.65

117.60

117.60

120.75

120.75

148.05

124.60

94.18

128.86

114.24

114.24

117.30

117.30

143.82

121.04

84.49

115.60

102.48

102.48

105.23

105.23

129.02

108.58

80.33

109.91

97.44

97.44

100.05

100.05

122.67

103.24

77.56

106.12

94.08

94.08

96.60

96.60

118.44

99.68

100.81

91.77

112.52

94.70

1

1

1

1

1

Keyboard mouse tray. 15"D x 191/4"W. Char

Keyboard mouse tray. 15"D x 24¾"W. Char

Keyboard mouse tray. 15"D x 271/4"W. Char

Keyboard mouse tray. 15"D x 29"W. Char

Keyboard mouse tray, curved. 12" x 27".

Keyboard mouse tray, curved. 12" x 29".

CPU holder: accommodates CPUs between

outside-mounted.

5%" and 10" wide; height-adjustment range is 6" to 19%" if inside-mounted, or 6" to 24%" if

Mobile CPU holder. 195/6"L x 103/4"W x 105/6"H.

A cable lock is included with each unit to secure

Black-BLK01

pgs. 25,27

pg. 25

-

**Optional Accessories** 

TKBMT19

TKBMT24

TKBMT27

ТКВМТ29

TKBMTC27

TKBMTC29

Т87СРИ

CPUCADDY














1

<b>TABLES</b>									SOLD IN F	FULL CARTONS	S ONLY
				List Price			(Tailgate I	Net Price)			
	Quick	Classroom		F.O.B.	\$0-	\$1,001-	\$4,001-	\$15,001-	\$40,001-	\$100,001-	No. of Ctns.
Model No.	Ship	Basics	Description	Warehouse	\$1,000	\$4,000	\$15,000	\$40,000	\$100,000	\$250,000	Per Unit



	8700 SERIES - Com	puter 1	Tables o	continued								
	T762ELECT			Electrical power strip/surge protector: 12' cord and 7 electrical outlets.	139.00	48.65	47.26	42.40	40.31	38.92	36.97	1
	ТРТРЗ			Power/communication outlet.	459.00	160.65	156.06	140.00	133.11	128.52	122.09	1
•	TVCM			Vertical cord manager.	192.00	67.20	65.28	58.56	55.68	53.76	51.07	1
	UGRMT27			Grommet kit, two grommet covers with matching 2%" sleeves. Black.	57.00	19.95	19.38	17.39	16.53	15.96	15.16	2
•	UGRMT35			Grommet kit, two grommet covers with matching 31/4" sleeves. (for use with 2"W x 21/4"D power pole).	57.00	19.95	19.38	17.39	16.53	15.96	15.16	2
	U87CAST			Four pack of swivel casters.	164.00	57.40	55.76	50.02	47.56	45.92	43.62	1
	UGANG			Connecting tie plate kit (includes 2 plates).	50.00	17.50	17.00	15.25	14.50	14.00	13.30	1
	ТWMР36			Wire management/modesty panel, for 36" rectangular tables.	242.00	84.70	82.28	73.81	70.18	67.76	64.37	1
•	TWMP48		<b>√</b> pg. 25	Wire management/modesty panel, for 48" rectangular tables.	284.00	99.40	96.56	86.62	82.36	79.52	75.54	1
,	TWMP60	<b>√</b> pg. 10	<b>√</b> pg. 25	Wire management/modesty panel, for 60" rectangular tables.	337.00	117.95	114.58	102.79	97.73	94.36	89.64	1
,	TWMP72		<b>√</b> pg. 25	Wire management/modesty panel, for 72" rectangular tables.	363.00	127.05	123.42	110.72	105.27	101.64	96.56	1

#### **HOW TO ORDER:**

- Laminate, edge banding and frame finish colors are listed on pages viii-ix.
- To order, specify the model number, top, banding and frame finish color codes (e.g., 872436-OAK084BLK01-BLK01).
- Sure Edge Finish Option: Add 15% to the base model no. (Example: If the model 872436 list price is \$365.00, then the price for model 872436AE with the Sure Edge Finish will be \$420.00 (rounded to the nearest dollar).

# Study Carrels - 4000 SERIES

Tubular steel legs, table with privacy panels and a non-adjustable shelf. Available with a 24"W x 36"D, 11/6" thick particleboard-core high-pressure laminate work surface with 11/6" profile T-mold edge banding. Privacy panels extend 22" above the work surface to form a study carrel. An 8" deep non-adjustable shelf is included with the panels. Adjustable top height range of 22" to 30". Nylon-base swivel glides. Optional steel-base and felt-base glides are available. The upper legs are available with a powder coat finish. The lower legs are chromed.

Overall Study Carrel Dimensions: 25"W x 371/2"L x 411/2" to 491/2"H. Privacy Panel Dimensions: 371/2"W x 233/2"D x 22"H.

402436SC 24"W x 36"L 316.88 284.26 270.28 260.96 247.91 3



# **HOW TO ORDER:**

- Laminate, banding and frame finish colors are listed on pages viii-ix.
- To order, specify the model number, top, banding and frame finish color codes (e.g., 402436SC-GRY091BLK01-BLK01).
- Felt-Base Glides Add "FG" to model no. (e.g. 402436SCFG)
- Steel-Base Glides Add "SG" to model no. (e.g. 402436SCSG)

# Study Carrels - 8700 SERIES

Tubular steel legs, table with privacy panels and a non-adjustable shelf. Available with a 24"W x 36"D, 1%" thick particleboard-core high-pressure laminate work surface with 11%" profile T-mold edge banding. Privacy panels extend 22" above the work surface to form a study carrel. An 8" deep non-adjustable shelf is included with the panels. Adjustable top height range of 22" to 30". Adjustable steel-base glides. The upper legs are available with a powder coat finish. The lower legs are chromed. Options: (1) wire management panel, specify model no. TWMP36; (2) vertical cord manager, specify model no. TVCM. Overall Study Carrel Dimensions: 25"W x 37½"L x 41½" to 49½"H. Privacy Panel Dimensions: 37½"W x 23¾"D x 22"H.



#### 872436SC 24"W x 36"L. 996.00 348.60 338.64 303.78 288.84 278.88 264.94 4 **Optional Accessories** TWMP36 Wire management/modesty panel, for 36" 242.00 84.70 82.28 73.81 70.18 67.76 64.37 1 rectangular tables TVCM 192.00 65.28 58.56 53.76 Vertical cord manager. 1

- Laminate, banding and frame finish colors are listed on pages viii-ix.
- To order, specify the model number, top, banding and frame finish color codes (e.g., 872436SC-OAK084BLK01-BLK01).



<b>TABLES</b>									SOLD IN F	FULL CARTONS	S ONLY
				List Price			(Tailgate I	Net Price)			
	Quick	Classroom		F.O.B.	\$0-	\$1,001-	\$4,001-	\$15,001-	\$40,001-	\$100,001-	No. of Ctns.
Model No.	Ship	Basics	Description	Warehouse	\$1,000	\$4,000	\$15,000	\$40,000	\$100,000	\$250,000	Per Unit

#### **WOOD-FRAME SCIENCE TABLES**

Wood-frame, apron and legs, 30" fixed-height. Models are available with a heavy-duty, chemical-resistant epoxy resin top or an acid- and chemical-resistant Chemsurf® high-pressure laminate top. Table are equipped with four adjustable nylon glides; each table also includes four removable nylon boots.

Chemsurf Top: 11/6" thick and consists of a medium-density fiberboard core with an acid- and chemical-resistant Chemsurf high-pressure laminate surface. Edges have a urethane-based Sure Edge® finish. Epoxy Resin Top: 1" thick and consists of heavy-duty, heat- and chemical-resistant epoxy resin. The molded epoxy resin top is monolithic and non-porous. Wood components are finished with multiple coats of natural chemically resistant catalyzed varnish.

#### **CHEMSURF® LAMINATE TOPS**

SCI244830CSAE			48"L x 24"W x 30"H.	1409.00	493.15	479.06	429.75	408.61	394.52	374.79	1
SCI245430CSAE		<b>√</b> pg. 26	54"L x 24"W x 30"H.	1462.00	511.70	497.08	445.91	423.98	409.36	388.89	1
SCI246030CSAE			60"L x 24"W x 30"H.	1518.00	531.30	516.12	462.99	440.22	425.04	403.79	1
SCI306030CSAE			60"L x 30"W x 30"H.	1623.00	568.05	551.82	495.02	470.67	454.44	431.72	1
EPOXY RESIN TOPS											
SCI244830EP			48"L x 24"W x 30"H.	2201.00	770.35	748.34	671.31	638.29	616.28	585.47	1
SCI245430EP	<b>√</b> pg. 11	<b>√</b> pg. 26	54"L x 24"W x 30"H.	2358.00	825.30	801.72	719.19	683.82	660.24	627.23	1
SCI246030EP	<b>√</b> pg. 11	<b>√</b> pg. 26	60"L x 24"W x 30"H.	2520.00	882.00	856.80	768.60	730.80	705.60	670.32	1
SCI306030EP		<b>√</b> pg. 26	60"Lx30"Wx30"H.	2924.00	1023.40	994.16	891.82	847.96	818.72	777.78	1

#### **HOW TO ORDER:**

- Top, edge, apron and leg color codes are listed below.
- To order Chemsurf laminate tops, specify the model number, top, apron and leg color (e.g., SCI246030CSAE-BLK577BLK01-MPL003).
   To order chemical-resistant epoxy resin tops, specify the model number top, apron and leg color (e.g., SCI244830EP-BLK01-OAK083).

Apron and Leg Colors: Maple-MPL003-Natural Oak-OAK083

Chemsurf Laminate Top and Edge Color:

Black-BLK577BLK01

Epoxy Resin Top Color: Black-BLK01



<b>TABLES</b>									SOLD IN F	FULL CARTONS	S ONLY
				List Price			(Tailgate I	Net Price)			
	Quick	Classroom		F.O.B.	\$0-	\$1,001-	\$4,001-	\$15,001-	\$40,001-	\$100,001-	No. of Ctns.
Model No.	Ship	Basics	Description	Warehouse	\$1,000	\$4,000	\$15,000	\$40,000	\$100,000	\$250,000	Per Unit

#### STEEL-FRAME SCIENCE TABLES

Steel-frame, apron and heavy-gauge tubular steel legs. Models are available with a heavy-duty, chemical-resistant epoxy resin top or an acid- and chemical-resistant Chemsurf \* high-pressure laminate top. Four adjustable nylon glides. Metal surfaces are available chromed or with a powder coat finish.

Chemsurf Top: 11/6" thick and consists of a medium-density fiberboard core surfaced with an acid- and chemical-resistant Chemsurf high-pressure laminate surface. Edges have a urethane-based Sure Edge® finish.

Epoxy Resin Top: 1" thick and consists of heavy-duty, heat- and chemical-resistant epoxy resin. The molded epoxy resin top is monolithic and non-porous.

Optional configurations include the following:

- Adjustable Legs: 24" to 34" adjustable top height. Metal surfaces are available with a powder coat finish. Lower legs are chromed.
- Adjustable Legs with Casters: 24" to 34" adjustable top height. Metal surfaces are available with a powder coat finish. Lower legs are chromed.
- Chrome Apron and Chrome Legs: 30" fixed-height models with chromed apron and legs.

Chrome Apron and Chrom	e Legs: 30	rixea-rieigri	t models with thromed apron and legs.								
CHEMSURF TOP											
S187230CSAE			72"W x 18"D x 30"H.	1162.00	406.70	395.08	354.41	336.98	325.36	309.09	2
S206030CSAE			60"W x 20"D x 30"H.	1168.00	408.80	397.12	356.24	338.72	327.04	310.69	2
S245430CSAE	<b>√</b> pg. 11	<b>√</b> pg. 26	54"W x 24"D x 30"H.	1220.00	427.00	414.80	372.10	353.80	341.60	324.52	2
S246030CSAE	<b>y</b> pg. 11	<b>√</b> pg. 26	60"W x 24"D x 30"H.	1223.00	428.05	415.82	373.02	354.67	342.44	325.32	2
S306030CSAE			60"W x 30"D x 30"H.	1276.00	446.60	433.84	389.18	370.04	357.28	339.42	2
S307230CSAE			72"W x 30"D x 30"H.	1328.00	464.80	451.52	405.04	385.12	371.84	353.25	2
S367230CSAE		<b>√</b> pg. 26	72"W x 36"D x 30"H.	1381.00	483.35	469.54	421.21	400.49	386.68	367.35	2
Optional Configuration	15 - Availab	le with a 6 -	8 weeks lead time unless stated otherwise.								
Adjustable Legs - Add "ADJ" to i	nodel no. (e.	.g., \$1872CS	SADJAE).	30.00	10.50	10.20	9.15	8.70	8.40	7.98	
Adjustable Legs with Casters - A	dd "ADJC" to	o model no.	(e.g., S1872CSADJCAE).	80.00	28.00	27.20	24.40	23.20	22.40	21.28	
Chrome Apron and Chrome Leg	s - Add "CHF	RM" to mode	el no. (e.g., S187230CSCHRMAE).	40.00	14.00	13.60	12.20	11.60	11.20	10.64	
EPOXY RESIN TOP											
S187230EP			72"W x 18"D x 30"H.	1687.00	590.45	573.58	514.54	489.23	472.36	448.74	2
S206030EP			60"W x 20"D x 30"H.	1693.00	592.55	575.62	516.37	490.97	474.04	450.34	2
S245430EP		<b>√</b> pg. 26	54"W x 24"D x 30"H.	1745.00	610.75	593.30	532.23	506.05	488.60	464.17	2
S246030EP		<b>√</b> pg. 26	60"W x 24"D x 30"H.	1748.00	611.80	594.32	533.14	506.92	489.44	464.97	2
S306030EP		<b>√</b> pg. 26	60"W x 30"D x 30"H.	1801.00	630.35	612.34	549.31	522.29	504.28	479.07	2
S307230EP			72"W x 30"D x 30"H.	1853.00	648.55	630.02	565.17	537.37	518.84	492.90	2
S367230EP			72"W x 36"D x 30"H.	1906.00	667.10	648.04	581.33	552.74	533.68	507.00	2

#### **HOW TO ORDER:**

- · Top, edge, apron and leg color codes are listed below.
- To order, specify the model number, top, edge, apron and leg color codes (e.g., S245430EP-BLK01-BLK01-BLK01).

**Optional Configurations** - Available with a 6 - 8 weeks lead time unless stated otherwise.

Chrome Apron and Chrome Legs - Add "CHRM" to model no. (e.g., S187230EPCHRM).

Apron and Leg Colors: Char Black apron and Char Black legs-BLK01-BLK01 Char Black apron and Chrome legs-BLK01-CHRM Chrome apron and Chrome legs-CHRM-CHRM Chemsurf Laminate Top and Edge Color:

Epoxy Resin Top Color: Black-BLK01

14.00

13.60

12.20

11.60

11.20

10.64

on and Char Black legs-BLK01-BLK01 Black-BLK577BLK01 Blac on and Chrome legs-BLK01-CHRM

## SCIENCE LAB DEMONSTRATION TABLE

Science lab demonstration table, mobile, pump faucet and sink, four locking drawers, two cupboard spaces with locking doors, casters. Combination mirror/markerboard. 54"Wx 30"Dx 36"H. Natural Oak finish.

40.00

	-,, p	 		,						
SCISINKDEMO		54"W x 30"D x 36"H.	9861.00	2792.79	2792.79	2615.47	2615.47	2438.15	2438.15	1

#### **HOW TO ORDER:**

To order, specify the model number (e.g., SCISINKDEMO-4342K-OAK083).



TABLES									SOLD IN F	FULL CARTONS	S ONLY
				List Price			(Tailgate I	Net Price)			
	Quick	Classroom		F.O.B.	\$0-	\$1,001-	\$4,001-	\$15,001-	\$40,001-	\$100,001-	No. of Ctns.
Model No.	Ship	Basics	Description	Warehouse	\$1,000	\$4,000	\$15,000	\$40,000	\$100,000	\$250,000	Per Unit

# 6800 SERIES - Multi-Purpose Tables

Steel support apron and tubular steel legs. Models are available with an 1%" thick particleboard-core high-pressure laminate work surface with 1%" profile T-mold edge banding. Four adjustable nylon glides. Metal surfaces are available chromed or with a powder coat finish.

Optional configurations include the following:

- Adjustable Legs: 24" to 34" adjustable top height. Metal surfaces are available with a powder coat finish. Lower legs are chromed.
   Adjustable Legs with Casters: 24" to 34" adjustable top height. Metal surfaces are available with a powder coat finish. Lower legs are chromed.

	681872			72"W x 18"D x 30"H.	482.00	168.70	163.88	147.01	139.78	134.96	128.21	2
ì	682060		1	60"W x 20"D x 30"H.	487.00	170.45	165.58	148.54	141.23	136.36	129.54	2
L			pg. 27									
	682454			54"W x 24"D x 30"H.	539.00	188.65	183.26	164.40	156.31	150.92	143.37	2
ř	682460		1	60"W x 24"D x 30"H.	543.00	190.05	184.62	165.62	157.47	152.04	144.44	2
l			pg. 27									
4	683060		1	60"W x 30"D x 30"H.	544.00	190.40	184.96	165.92	157.76	152.32	144.70	2
J			pg. 27									
	683072			72"W x 30"D x 30"H.	652.00	228.20	221.68	198.86	189.08	182.56	173.43	2
	683672			72"W x 36"D x 30"H.	753.00	263.55	256.02	229.67	218.37	210.84	200.30	2
1	684260			60"W x 42"D x 30"H.	857.00	299.95	291.38	261.39	248.53	239.96	227.96	2
	6848R			48" round x 30"H.	753.00	263.55	256.02	229.67	218.37	210.84	200.30	2
	6860R			60" round x 30"H.	782.00	273.70	265.88	238.51	226.78	218.96	208.01	2
	Optional Configuration	<b>IS</b> - Availabi	le with a 6 -	8 weeks lead time unless stated otherwise.								
	Adjustable Legs - Add "ADJ" to n	nodel no. (e.	g., 681872A	IDJ).	30.00	10.50	10.20	9.15	8.70	8.40	7.98	
	Adjustable Legs with Casters- Ad	dd "ADJC" to	model no. (	e.g., 681872ADJC).	80.00	28.00	27.20	24.40	23.20	22.40	21.28	

#### **HOW TO ORDER:**

- Top, banding and frame finish colors are listed on pages viii-ix.
- To order, specify the model number, top, banding and frame finish color (e.g., 682060-GRY091BLK01-BLK01-BLK01).

# **LUNADA® SERIES - Conference & Seminar Tables**

Two tubular steel leg columns, die-cast aluminum feet and 3" diameter ABS glides. Models are available with an 11/6" thick particleboard-core high-pressure laminate work surface with 11/6" profile T-mold edge banding. Metal surfaces are available chromed or with a powder coat finish.

Optional configurations: Selected work surfaces are equipped with two ABS plastic grommets measuring 6¾" x 2¾". Each grommet has a hinged ABS plastic lid that, when closed, lies flat on the table's work surface. The lid's design enables wires to be passed through each end of the grommet even when the lid is closed.

Ī	LTS2260829		22"W x 60"L x 29"H.	954.00	333.90	324.36	290.97	276.66	267.12	253.76	4
	LTS2272829		22"W x 72"L x 29"H.	1028.00	359.80	349.52	313.54	298.12	287.84	273.45	4
	LTS2284829		22"W x 84"L x 29"H.	1133.00	396.55	385.22	345.57	328.57	317.24	301.38	4
	LTS2296829		22"W x 96"L x 29"H.	1238.00	433.30	420.92	377.59	359.02	346.64	329.31	4
Ī	LTS2460829		24"W x 60"L x 29"H.	996.00	348.60	338.64	303.78	288.84	278.88	264.94	4
-	LTS2472829		24"W x 72"L x 29"H.	1070.00	374.50	363.80	326.35	310.30	299.60	284.62	4
	LTS2484829		24"W x 84"L x 29"H.	1175.00	411.25	399.50	358.38	340.75	329.00	312.55	4
	LTS2496829		24"W x 96"L x 29"H.	1280.00	448.00	435.20	390.40	371.20	358.40	340.48	4
	LTS3048829		30"W x 48"L x 29"H.	1065.00	372.75	362.10	324.83	308.85	298.20	283.29	4
•	LTS3054829		30"W x 54"L x 29"H.	1086.00	380.10	369.24	331.23	314.94	304.08	288.88	4
	LTS3060829		30"W x 60"L x 29"H.	1128.00	394.80	383.52	344.04	327.12	315.84	300.05	4
	LTS3072829		30"W x 72"L x 29"H.	1149.00	402.15	390.66	350.45	333.21	321.72	305.63	4
	LTS3084829		30"W x 84"L x 29"H.	1233.00	431.55	419.22	376.07	357.57	345.24	327.98	4
	LTS3096829		30"W x 96"L x 29"H.	1343.00	470.05	456.62	409.62	389.47	376.04	357.24	4
-	LTS3654829		36"W x 54"L x 29"H.	1154.00	403.90	392.36	351.97	334.66	323.12	306.96	4
`	LTS3660829		36"W x 60"L x 29"H.	1180.00	413.00	401.20	359.90	342.20	330.40	313.88	4
	LTS3672829		36"W x 72"L x 29"H.	1206.00	422.10	410.04	367.83	349.74	337.68	320.80	4
	LTS3684829		36"W x 84"L x 29"H.	1285.00	449.75	436.90	391.93	372.65	359.80	341.81	4
	LTS3696829		36"W x 96"L x 29"H.	1364.00	477.40	463.76	416.02	395.56	381.92	362.82	4
	LTS36728RT29		36"W x 72"L x 29"H, racetrack.	1259.00	440.65	428.06	384.00	365.11	352.52	334.89	4
•	Optional Configuration	<b>15</b> - Available with a 6 -	8 weeks lead time unless stated otherwise.								
Ì	Two Grommets - Add "GR2" to m	nodel no. (e.g., LTS30488	829GR2).	54.00	18.90	18.36	16.47	15.66	15.12	14.36	

- Top, banding and frame finish colors are listed on pages viii-ix.
- To order, specify the model number, top, banding and frame finish color (e.g., LTS3654829-MPL385BRN38-GRY02).



<b>TABLES</b>									SOLD IN F	FULL CARTONS	S ONLY
				List Price			(Tailgate I	Net Price)			
	Quick	Classroom		F.O.B.	\$0-	\$1,001-	\$4,001-	\$15,001-	\$40,001-	\$100,001-	No. of Ctns.
Model No.	Ship	Basics	Description	Warehouse	\$1,000	\$4,000	\$15,000	\$40,000	\$100,000	\$250,000	Per Unit

# **PLATEAU® SERIES TABLES**

Models are available with 26", 27" and 29" top heights. Models are available with an 1½" thick particleboard-core high-pressure laminate work surface with 1½" profile T-mold edge banding. Legs consist of an aluminum die-cast connector and a tubular steel leg column with an aluminum die-cast glide insert, and an extruded PVC wire chase. An adjustable glide with a 1" range enables table leveling; models ending in C2 have two legs with twin-wheel locking soft casters; models ending in C have all legs with twin-wheel locking soft casters. Metal surfaces are available with a powder coat finish.

Optional Accessories: (1) 4-pack of 2%" twin-wheel locking soft casters (model PTLCASTER). (2) Wire management modesty panels (model PTMODPNL5 for 60"L tables; model PTMODPNL6 for 72"L tables). (3) Power/data module (model TPTP3). (4) Electrical power strip/surge protector (model T762ELECT). (5) 4-channel wire chase (model PTTROUGH). (6) Wire management tray (model PTTRAY). (7) Wire management strap (Model PTSTRAP). (8) 12" x 24" keyboard mouse tray (model TKBMT24).

27" FIXED H	:IGHT									
PT246027		24"W x 60"L x 27"H.	1433.00	501.55	487.22	437.07	415.57	401.24	381.18	Τ
PT247227		24"W x 72"L x 27"H.	1486.00	520.10	505.24	453.23	430.94	416.08	395.28	T
PT304827		30"W x 48"L x 27"H.	1397.00	488.95	474.98	426.09	405.13	391.16	371.60	T
PT306027		30"W x 60"L x 27"H.	1449.00	507.15	492.66	441.95	420.21	405.72	385.43	T
PT307227		30"W x 72"L x 27"H.	1502.00	525.70	510.68	458.11	435.58	420.56	399.53	T
PT484827		48"W x 48"L x 27"H.	1489.00	521.15	506.26	454.15	431.81	416.92	396.07	T
PT48R27		48" round x 27"H.	1464.00	512.40	497.76	446.52	424.56	409.92	389.42	T
PT60R27		60" round x 27"H.	1714.00	599.90	582.76	522.77	497.06	479.92	455.92	T
PT60HR27		60" half-round x 27"H.	1235.00	432.25	419.90	376.68	358.15	345.80	328.51	T
PT2460CR27		24"W x 60"L x 27"H, crescent.	1433.00	501.55	487.22	437.07	415.57	401.24	381.18	Ī
PT3060CR27		30"W x 60"L x 27"H, crescent.	2246.00	786.10	763.64	685.03	651.34	628.88	597.44	Ī
PT3672RT27		36"W x 72"L x 27"H, racetrack.	1695.00	593.25	576.30	516.98	491.55	474.60	450.87	Γ
PT4284RT27		42"W x 84"L x 27"H, racetrack.	1933.00	676.55	657.22	589.57	560.57	541.24	514.18	Γ
29" FIXED H	IGHT									
PT247229		24"W x 72"L x 29"H.	1486.00	520.10	505.24	453.23	430.94	416.08	395.28	Τ
PT246029		24"W x 60"L x 29"H.	1433.00	501.55	487.22	437.07	415.57	401.24	381.18	T
PT304829		30"W x 48"L x 29"H.	1397.00	488.95	474.98	426.09	405.13	391.16	371.60	T
PT306029		30"Wx60"Lx29"H.	1449.00	507.15	492.66	441.95	420.21	405.72	385.43	T
PT307229		30"W x 72"L x 29"H.	1502.00	525.70	510.68	458.11	435.58	420.56	399.53	T
PT484829		48"W x 48"L x 29"H.	1489.00	521.15	506.26	454.15	431.81	416.92	396.07	T
PT48R29		48" round x 29"H.	1464.00	512.40	497.76	446.52	424.56	409.92	389.42	Ī
PT60R29		60" round x 29"H.	1714.00	599.90	582.76	522.77	497.06	479.92	455.92	T
PT60HR29		60" half-round x 29"H.	1235.00	432.25	419.90	376.68	358.15	345.80	328.51	Ī
PT2460CR29		24"W x 60"L x 29"H, crescent.	1433.00	501.55	487.22	437.07	415.57	401.24	381.18	Г
PT3060CR29		30"W x 60"L x 29"H, crescent.	2246.00	786.10	763.64	685.03	651.34	628.88	597.44	Γ
PT3672RT29		36"W x 72"L x 29"H, race track.	1695.00	593.25	576.30	516.98	491.55	474.60	450.87	Γ
PT4284RT29		42"W x 84"L x 29"H, race track.	1933.00	676.55	657.22	589.57	560.57	541.24	514.18	
PTKID7229		48"W x 72"L x 29"H, kidney-shaped	1729.00	605.15	587.86	527.35	501.41	484.12	459.91	
26" FIXED H	EIGHT WITH CASTERS									
PT246026C		24"W x 60"L x 26"H, casters.	1486.00	520.10	505.24	453.23	430.94	416.08	395.28	Τ
PT247226C		24"W x 72"L x 26"H, casters.	1538.00	538.30	522.92	469.09	446.02	430.64	409.11	t
PT304826C		30"W x 48"L x 26"H, casters.	1449.00	507.15	492.66	441.95	420.21	405.72	385.43	t
PT306026C		30"W x 60"L x 26"H, casters.	1502.00	525.70	510.68	458.11	435.58	420.56	399.53	t
			1							+
PT307226C		30"W x 72"L x 26"H, casters.	1554.00	543.90	528.36	473.97	450.66	435.12	413.36	Ļ
PT30RHP26C		30" semi-shape hoop, three 26"H legs with casters.	534.00	186.90	181.56	162.87	154.86	149.52	142.04	
PT3672RT26C		36"W x 72"L x 26"H, racetrack, casters	1747.00	611.45	593.98	532.84	506.63	489.16	464.70	I
PT48R26C		48" round x 26"H, casters.	1516.00	530.60	515.44	462.38	439.64	424.48	403.26	
PT60HR26C		60" half round x 26"H, casters.	1287.00	450.45	437.58	392.54	373.23	360.36	342.34	
PTKID7229C		48"W x 72"L x 29"H kidney-shaped, casters.	1782.00	623.70	605.88	543.51	516.78	498.96	474.01	ſ

Plateau Series continued on page 92.

Virco® 91

TABLES									SOLD IN F	FULL CARTONS	S ONLY
				List Price			(Tailgate	Net Price)			
	Quick	Classroom		F.O.B.	\$0-	\$1,001-	\$4,001-	\$15,001-	\$40,001-	\$100,001-	No. of Ctns.
Model No.	Ship	Basics	Description	Warehouse	\$1,000	\$4,000	\$15,000	\$40,000	\$100,000	\$250,000	Per Unit

29"H LEGS, TWO WITH	CASTERS							
PT246029C2	24"W x 60"L x 29"H.	1460.00	511.00	496.40	445.30	423.40	408.80	388.36
PT247229C2	24"W x 72"L x 29"H.	1512.00	529.20	514.08	461.16	438.48	423.36	402.19
PT304829C2	30"Wx 48"Lx 29"H.	1423.00	498.05	483.82	434.02	412.67	398.44	378.52
PT306029C2	30"Wx60"Lx29"H.	1475.00	516.25	501.50	449.88	427.75	413.00	392.35
PT307229C2	30"Wx72"Lx29"H.	1528.00	534.80	519.52	466.04	443.12	427.84	406.45
26"-34"H, ADJUSTABL	ELEGS		l .					
PT2460ADJ	24"W x 60"L x 26"-34"H.	1465.00	512.75	498.10	446.83	424.85	410.20	389.69
PT2472ADJ	24"W x 72"L x 26"-34"H.	1517.00	530.95	515.78	462.69	439.93	424.76	403.52
PT3048ADJ	30"Wx 48"Lx 26"-34"H.	1428.00	499.80	485.52	435.54	414.12	399.84	379.85
PT3060ADJ	30"Wx60"Lx26"-34"H.	1481.00	518.35	503.54	451.71	429.49	414.68	393.95
PT2460CRADJ	24"W x 60"L x 26"-34"H, crescent.	1465.00	512.75	498.10	446.83	424.85	410.20	389.69
PT3060CRADJ	30"W x 60"L x 26"-34"H, crescent.	2277.00	796.95	774.18	694.49	660.33	637.56	605.68
PT3072ADJ	30"W x 72"L x 26"-34"H.	1554.00	543.90	528.36	473.97	450.66	435.12	413.36
PT3672RTADJ	36"W x 72"L x 26"-34"H, racetrack.	1726.00	604.10	586.84	526.43	500.54	483.28	459.12
PT4284RTADJ	42"W x 84"L x 26"-34"H, racetrack.	1965.00	687.75	668.10	599.33	569.85	550.20	522.69
PT4848ADJ	48"W x 48"L x 26"-34"H, square.	1520.00	532.00	516.80	463.60	440.80	425.60	404.32
PT48RADJ	48" round x 26"-34"H, round.	1494.00	522.90	507.96	455.67	433.26	418.32	397.40
PT60HRADJ	60" half-round x 26"-34"H. half-round.	1265.00	442.75	430.10	385.83	366.85	354.20	336.49
PT60RADJ	60" round x 26"-34"H, round.	1745.00	610.75	593.30	532.23	506.05	488.60	464.17
26"-34"H, ADJUSTABLI	<u>'</u>						100.00	
PT2460ADJC	24"W x 60"L x 26"-34"H.	1517.00	530.95	515.78	462.69	439.93	424.76	403.52
PT2472ADJC	24"Wx72"Lx26"-34"H.	1570.00	549.50	533.80	478.85	455.30	439.60	417.62
PT3048ADJC	30"Wx 48"L x 26"-34"H.	1481.00	518.35	503.54	451.71	429.49	414.68	393.95
PT3060ADJC	30"Wx 60"Lx 26"-34"H.	1533.00	536.55	521.22	467.57	444.57	429.24	407.78
PT3072ADJC	30"Wx72"Lx26"-34"H.	1607.00	562.45	546.38	490.14	466.03	449.96	427.46
PT3672RTADJC	36"W x 72"L x 26"-34 "H. racetrack.	1779.00		604.86	542.60		<u> </u>	
PT48RADJC	,		622.65			515.91	498.12	473.21
PT60HRADJC	48" round x 26"-34"H, round. 60" half-round x 26"-34"H, half-round.	1548.00	541.80 461.65	526.32 448.46	472.14 402.30	448.92 382.51	433.44 369.32	411.77 350.85
	,	1317.00	401.03	440.40	402.30	302.31	307.32	330.83
	E LEGS, TWO WITH CASTERS	1404.00	524.05	50/.04	454.7/	422.20	447.40	20/ /4
PT2460ADJC2	24"W x 60"L x 26"-34"H.	1491.00	521.85	506.94	454.76	432.39	417.48	396.61
PT2472ADJC2	24"W x 72"L x 26"-34"H.	1544.00	540.40	524.96	470.92	447.76	432.32	410.70
PT3048ADJC2	30"Wx 48"Lx 26"-34"H.	1454.00	508.90	494.36	443.47	421.66	407.12	386.76
PT3060ADJC2	30"Wx 60"Lx 26"-34"H.	1507.00	527.45	512.38	459.64	437.03	421.96	400.86
PT3072ADJC2	30"Wx 72"Lx 26"-34"H.	1580.00	553.00	537.20	481.90	458.20	442.40	420.28
Optional Accessories	1 1	1				l	1	
PTLCASTER	4-pack of 2%" twin-wheel locking soft casters.	53.00	18.55	18.02	16.17	15.37	14.84	14.10
PTMODPNL5	Wire management modesty panels for 60"L tables. Char Black or Silver Mist.	709.00	248.15	241.06	216.25	205.61	198.52	188.59
PTMODPNL6	Wire management modesty panels for 72"L tables. Char Black or Silver Mist.	814.00	284.90	276.76	248.27	236.06	227.92	216.52
PTSTRAP	Wire management strap (4).	156.00	54.60	53.04	47.58	45.24	43.68	41.50
ТРТР3	Power/communication outlet.	459.00	160.65	156.06	140.00	133.11	128.52	122.09

TABLES									SOLD IN F	FULL CARTONS	S ONLY
				List Price			(Tailgate I	Net Price)			
	Quick	Classroom		F.O.B.	\$0-	\$1,001-	\$4,001-	\$15,001-	\$40,001-	\$100,001-	No. of Ctns.
Model No.	Ship	Basics	Description	Warehouse	\$1,000	\$4,000	\$15,000	\$40,000	\$100,000	\$250,000	Per Unit

	PLATEAU® SERIES	S TABLES contin	ued								
	Optional Accessories	continued									
	T762ELECT		Electrical power strip/surge protector: 12' cord and 7 electrical outlets.	139.00	48.65	47.26	42.40	40.31	38.92	36.97	1
	PTTRAY		Metal wire management tray.	184.00	64.40	62.56	56.12	53.36	51.52	48.94	1
	PTTROUGH		4 channel wire chase.	187.00	65.45	63.58	57.04	54.23	52.36	49.74	1
	TKBMT24		15"D x 24¾"W keyboard mouse tray. Char Black.	379.00	132.65	128.86	115.60	109.91	106.12	100.81	1
4.	TKBMT19		15"D x 19¼"W keyboard mouse tray. Char Black.	277.00	96.95	94.18	84.49	80.33	77.56	73.68	1
	TUP		Duplex MiniPort, power only, 2 15 Amp sim- plexes, 6' power cord. Available in Char Black (BLK01), Moonstone (GRY05) and Silver Mist (GRY02).	425.00	148.75	144.50	129.63	123.25	119.00	113.05	1
	TUPD		Mini-power/data port, two electrical outlets, two data/communication outlets. Adobe, Char Black, Eclipse or Silver Mist.	362.00	126.70	123.08	110.41	104.98	101.36	96.29	1
	CPUCADDY		Mobile CPU holder. 19%:"Lx 10%:"Wx 10%:"H. A cable lock is included with each unit to secure the CPU holder to a table leg. Supports a com- puter that is between 3" and 8" wide.	356.00	124.60	121.04	108.58	103.24	99.68	94.70	1

# **HOW TO ORDER:**

- Top, banding and frame finish colors are listed on pages viii-ix.
   To order, specify the model number, top, banding and frame finish color codes (e.g., PT307229-MPL385BRN38-GRY02).

# **TETRA™ SERIES TABLES**

Tubular steel frame. Models are available with an 1½" thick particleboard-core high-pressure laminate work surface with 1½" profile T-mold edge banding. Models are available with powder coat finish upper legs and chrome lower legs or powder coat finish legs. Nylon adjustable glides. Optional steel-base glides are available.

 $Optional \ configurations \ include \ 1, 2 \ or \ 3 \ factory \ installed \ 2\%'' \ diameter \ ABS \ plastic \ grommets. \ ABS \ plastic \ grommets \ measuring \ 6\%'' \ x \ 2\%''. \ Each \ grommet \ includes \ a \ hinged \ ABS \ plastic \ lid \ that, \ when \ opened, \ lays$ 

	flat on the table's work surface.									
	20"W, 30" FIXED-HEIGHT	7								
N P	TR203630	20"Wx36"Lx30"H.	516.00	180.60	175.44	157.38	149.64	144.48	137.26	3
	TR204230	20"W x 42"L x 30"H.	567.00	198.45	192.78	172.94	164.43	158.76	150.82	3
	TR204830	20"Wx 48"Lx 30"H.	542.00	189.70	184.28	165.31	157.18	151.76	144.17	3
N M	TR205430	20"W x 54"L x 30"H.	583.00	204.05	198.22	177.82	169.07	163.24	155.08	3
	TR206030	20"Wx60"Lx30"H.	594.00	207.90	201.96	181.17	172.26	166.32	158.00	3
	TR207230	20"W x 72"L x 30"H.	636.00	222.60	216.24	193.98	184.44	178.08	169.18	3
	TR208430	20"W x 84"L x 30"H.	738.00	258.30	250.92	225.09	214.02	206.64	196.31	3
Ц	TR209630	20"W x 96"L x 30"H.	749.00	262.15	254.66	228.45	217.21	209.72	199.23	3
	24"W, 30" FIXED-HEIGHT	•								
	TR243630	24"W x 36"L x 30"H.	557.00	194.95	189.38	169.89	161.53	155.96	148.16	3
	TR244230	24"W x 42"L x 30"H.	604.00	211.40	205.36	184.22	175.16	169.12	160.66	3
	TR244830	24"W x 48"L x 30"H.	593.00	207.55	201.62	180.87	171.97	166.04	157.74	3
	TR245430	24"W x 54"L x 30"H.	635.00	222.25	215.90	193.68	184.15	177.80	168.91	3
	TR246030	24"W x 60"L x 30"H.	678.00	237.30	230.52	206.79	196.62	189.84	180.35	3
	TR247230	24"W x 72"L x 30"H.	696.00	243.60	236.64	212.28	201.84	194.88	185.14	3
	TR248430	24"W x 84"L x 30"H.	816.00	285.60	277.44	248.88	236.64	228.48	217.06	3

Tetra Series continued on page 94.



24"W x 96"L x 30"H.

TR249630

801.00

280.35

272.34

244.31

232.29

224.28

213.07

TABLES									SOLD IN F	FULL CARTONS	S ONLY
				List Price			(Tailgate	Net Price)			
	Quick	Classroom		F.O.B.	\$0-	\$1,001-	\$4,001-	\$15,001-	\$40,001-	\$100,001-	No. of Ctns.
Model No.	Ship	Basics	Description	Warehouse	\$1,000	\$4,000	\$15,000	\$40,000	\$100,000	\$250,000	Per Unit

TETRA™ SERIES TABLES	continued									
30"W, 30" FIXED-HEIGHT	Continuea									
TR303630		30"W x 36"L x 30"H.	594.00	207.90	201.96	181.17	172.26	166.32	158.00	3
TR304230		30"W x 42"L x 30"H.	609.00	213.15	207.06	185.75	176.61	170.52	161.99	3
TR304830		30"W x 48"L x 30"H.	642.00	224.70	218.28	195.81	186.18	179.76	170.77	3
TR305430		30"W x 54"L x 30"H.	711.00	248.85	241.74	216.86	206.19	199.08	189.13	3
TR306030		30"W x 60"L x 30"H.	706.00	247.10	240.04	215.33	204.74	197.68	187.80	3
TR307230		30"W x 72"L x 30"H.	753.00	263.55	256.02	229.67	218.37	210.84	200.30	3
36"W, 30" FIXED-HEIGHT		30 W X 72 L X 30 11.	733.00	203.33	230.02	227.07	210.37	210.04	200.50	
TR363630		36"W x 36"L x 30"H.	583.00	204.05	198.22	177.82	169.07	163.24	155.08	3
TR364230		36"W x 42"L x 30"H.	658.00	230.30	223.72	200.69	190.82	184.24	175.03	3
TR364830		36"W x 48"L x 30"H.	678.00	237.30	230.52	206.79	196.62	189.84	180.35	3
TR365430		36"W x 54"L x 30"H.	769.00	269.15	261.46	234.55	223.01	215.32	204.55	3
TR366030		36"W x 60"L x 30"H.	789.00	276.15	268.26	240.65	228.81	220.92	209.87	3
TR367230		36"W x 72"L x 30"H.	800.00	280.00	272.00	244.00	232.00	224.00	212.80	3
20"W, 26"-34" ADJUSTABLE		30 WX72 LX30 11.	000.00	200.00	272.00	244.00	232.00	224.00	212.00	] ]
TR2036ADJ		20"W x 36"L x 26-34"H.	565.00	197.75	192.10	172.33	163.85	158.20	150.29	3
TR2042ADJ	+ +	20"W x 42"L x 26-34"H.	616.00	215.60	209.44	187.88	178.64	172.48	163.86	3
TR2048ADJ		20"W x 48"L x 26-34"H.	591.00	206.85	200.94	180.26	171.39	165.48	157.21	3
TR2054ADJ		20"W x 54"L x 26-34"H.	632.00	221.20	214.88	192.76	183.28	176.96	168.11	3
TR2060ADJ		20"Wx60"Lx26-34"H.	644.00	225.40	218.96	196.42	186.76	180.32	171.30	3
TR2072ADJ		20"W x 72"L x 26-34"H.	686.00	240.10	233.24	209.23	198.94	192.08	182.48	3
TR2084ADJ		20"W x 84"L x 26-34"H.	788.00	275.80	267.92	240.34	228.52	220.64	209.61	3
TR2096ADJ	+ +	20"W x 96"L x 26-34"H.	798.00	279.30	271.32	243.39	231.42	223.44	212.27	3
24"W, 26"-34" ADJUSTABLE		20 WX 70 EX20-34 11.	770.00	277.30	271.32	243.37	231.42	223.77	212.27	
TR2436ADJ		24"W x 36"L x 26-34"H.	606.00	212.10	206.04	184.83	175.74	169.68	161.20	3
TR2442ADJ	+ +	24"W x 42"L x 26-34"H.	653.00	228.55	222.02	199.17	189.37	182.84	173.70	3
TR2448ADJ		24"W x 48"L x 26-34"H.	643.00	225.05	218.62	196.12	186.47	180.04	173.70	3
TR2454ADJ		24"W x 54"L x 26-34"H.	685.00	239.75	232.90	208.93	198.65	191.80	182.21	3
TR2460ADJ		24"W x 60"L x 26-34"H.	728.00	254.80	247.52	222.04	211.12	203.84	193.65	3
TR2472ADJ		24"W x 72"L x 26-34"H.	746.00	261.10	253.64	227.53	216.34	208.88	198.44	3
TR2484ADJ		24"W x 84"L x 26-34"H.	865.00	302.75	294.10	263.83	250.85	242.20	230.09	3
TR2496ADJ		24"W x 96"L x 26-34"H.	851.00	297.85	289.34	259.56	246.79	238.28	226.37	3
30"W, 26"-34" ADJUSTABLE										
TR3036ADJ		30"W x 36"L x 26-34"H.	644.00	225.40	218.96	196.42	186.76	180.32	171.30	3
TR3042ADJ		30"W x 42"L x 26-34"H.	658.00	230.30	223.72	200.69	190.82	184.24	175.03	3
TR3048ADJ		30"W x 48"L x 26-34"H.	691.00	241.85	234.94	210.76	200.39	193.48	183.81	3
TR3054ADJ		30"W x 54"L x 26-34"H.	760.00	266.00	258.40	231.80	220.40	212.80	202.16	3
TR3060ADJ		30"W x 60"L x 26-34"H.	755.00	264.25	256.70	230.28	218.95	211.40	200.83	3
TR3072ADJ		30"W x 72"L x 26-34"H.	802.00	280.70	272.68	244.61	232.58	224.56	213.33	3



<b>TABLES</b>									SOLD IN F	ULL CARTONS	S ONLY
				List Price			(Tailgate I	Net Price)			
	Quick	Classroom		F.O.B.	\$0-	\$1,001-	\$4,001-	\$15,001-	\$40,001-	\$100,001-	No. of Ctns.
Model No.	Ship	Basics	Description	Warehouse	\$1,000	\$4,000	\$15,000	\$40,000	\$100,000	\$250,000	Per Unit

36"	"W, 26"-34" ADJUSTAE	BLE HEIGHT									
TR36	536ADJ		36"W x 36"L x 26-34"H.	632.00	221.20	214.88	192.76	183.28	176.96	168.11	3
TR36	542ADJ		36"W x 42"L x 26-34"H.	708.00	247.80	240.72	215.94	205.32	198.24	188.33	3
TR36	548ADJ		36"W x 48"L x 26-34"H.	728.00	254.80	247.52	222.04	211.12	203.84	193.65	3
TR36	554ADJ		36"W x 54"L x 26-34"H.	818.00	286.30	278.12	249.49	237.22	229.04	217.59	3
TR36	560ADJ		36"W x 60"L x 26-34"H.	838.00	293.30	284.92	255.59	243.02	234.64	222.91	3
TR36	572ADJ		36"W x 72"L x 26-34"H.	849.00	297.15	288.66	258.95	246.21	237.72	225.83	3
Opt	tional Configurations	- Available with a 6	- 8 weeks lead time unless stated otherwise.								
One	Grommet - Add "GR1" to mod	el no. (e.g., TR20363	OGR1). (36"L and 42"L tables)	27.00	9.45	9.18	8.24	7.83	7.56	7.18	
Two (	Grommets - Add "GR2" to mod	del no. (e.g., TR2048	80GR2). (48"L, 54"L and 60"L tables)	54.00	18.90	18.36	16.47	15.66	15.12	14.36	
Three	e Grommets - Add "GR3" to m	odel no. (e.g., TR208	430GR3). (72"L, 84"L and 96"L tables)	81.00	28.35	27.54	24.71	23.49	22.68	21.55	
Opt	tional Accessories								,		
TRBH	Н		Backpack hanger. Available in Chrome only.	21.00	7.35	7.14	6.41	6.09	5.88	5.59	2
TKBN	MT19		Keyboard mouse tray. 15"D x 19¼"W. Char Black-BLK01	277.00	96.95	94.18	84.49	80.33	77.56	73.68	1
TKBN	MT24		Keyboard mouse tray. 15"D x 24¾"W. Char Black-BLK01	379.00	132.65	128.86	115.60	109.91	106.12	100.81	1
TKBN	МТ27	pgs. 25,27	Keyboard mouse tray. 15"D x 27½"W. Char Black-BLK01	336.00	117.60	114.24	102.48	97.44	94.08	89.38	1
TKBN	МТ29	<b>√</b> pg. 25	Keyboard mouse tray. 15"D x 29"W. Char Black-BLK01	336.00	117.60	114.24	102.48	97.44	94.08	89.38	1
TRM	P36		Modesty panel for 36"L Tetra table.	188.00	65.80	63.92	57.34	54.52	52.64	50.01	1
TRM	P42		Modesty panel for 42"L Tetra table.	193.00	67.55	65.62	58.87	55.97	54.04	51.34	1
TRM	P48		Modesty panel for 48"L Tetra table.	224.00	78.40	76.16	68.32	64.96	62.72	59.58	1
TRM	P54		Modesty panel for 54"L Tetra table.	228.00	79.80	77.52	69.54	66.12	63.84	60.65	1
TRM	P60		Modesty panel for 60"L Tetra table.	236.00	82.60	80.24	71.98	68.44	66.08	62.78	1
TRM	P72		Modesty panel for 72"L Tetra table.	257.00	89.95	87.38	78.39	74.53	71.96	68.36	1
TRM	P84		Modesty panel for 84"L Tetra table.	264.00	92.40	89.76	80.52	76.56	73.92	70.22	1
TRM	P96		Modesty panel for 96"L Tetra table.	273.00	95.55	92.82	83.27	79.17	76.44	72.62	1

- Top, banding and frame finish colors and color codes are listed on pages viii-ix.
   To order, specify the model number, top, banding and frame finish color codes (e.g., TR3672ADJ-MPL385BRN38-GRY02).
   Glide Options:
   Steel-Base Glides Add "SG" to model no. (e.g. TR203630SG)

TABLES									SOLD IN F	FULL CARTONS	S ONLY
				List Price			(Tailgate I	Net Price)			
	Quick	Classroom		F.O.B.	\$0-	\$1,001-	\$4,001-	\$15,001-	\$40,001-	\$100,001-	No. of Ctns.
Model No.	Ship	Basics	Description	Warehouse	\$1,000	\$4,000	\$15,000	\$40,000	\$100,000	\$250,000	Per Unit

# **TEXT® SERIES TABLES**

Tubular steel frame. Models are available with an 11/8" thick particleboard-core high-pressure laminate work surface with 11/8" profile T-mold edge banding. Nylon glides. Optional felt-base glides are

Optional configurations include work surfaces that have an optional urethane-based Sure Edge\* finish, twin-wheel, locking swivel casters and 1 or 2 installed 2¾" diameter ABS plastic grommets. ABS plastic

grommets measuring 6¾" x Available heights: • 24" or 30" fixed-height.	x 25%". Each grommet i Metal surfaces are av	ve an optional urethane-based Sure Edge® finish, ti ncludes a hinged ABS plastic lid that, when oper ailable with a powder coat finish. ces are available with a powder coat finish. Low	ned, lays flat o	n the table's v		z ilistalieu z /4	ulametel Ab.	s piasuc gronn	тев. Авз ріа	istic
24" FIXED-HEIGHT TAB	, ,	200	or rogo are crim							-
TE20488Y24		20"W x 48"L x 24"H.	599.00	209.65	203.66	182.70	173.71	167.72	159.33	5
TE20548Y24		20"W x 54"L x 24"H.	625.00	218.75	212.50	190.63	181.25	175.00	166.25	5
TE20608Y24		20"W x 60"L x 24"H.	651.00	227.85	221.34	198.56	188.79	182.28	173.17	5
TE20728Y24		20"W x 72"L x 24"H.	704.00	246.40	239.36	214.72	204.16	197.12	187.26	5
TE24488Y24		24"W x 48"L x 24"H.	620.00	217.00	210.80	189.10	179.80	173.60	164.92	5
TE24548Y24		24"W x 54"L x 24"H.	646.00	226.10	219.64	197.03	187.34	180.88	171.84	5
TE24608Y24		24"W x 60"L x 24"H.	672.00	235.20	228.48	204.96	194.88	188.16	178.75	5
TE24728Y24		24"W x 72"L x 24"H.	725.00	253.75	246.50	221.13	210.25	203.00	192.85	5
30" FIXED-HEIGHT TAB	LES	1						'		
TE20488Y30		20"W x 48"L x 30"H.	620.00	217.00	210.80	189.10	179.80	173.60	164.92	5
TE20548Y30		20"W x 54"L x 30"H.	646.00	226.10	219.64	197.03	187.34	180.88	171.84	5
TE20608Y30		20"W x 60"L x 30"H.	672.00	235.20	228.48	204.96	194.88	188.16	178.75	5
TE20728Y30		20"W x 72"L x 30"H.	725.00	253.75	246.50	221.13	210.25	203.00	192.85	5
TE24488Y30		24"W x 48"L x 30"H.	641.00	224.35	217.94	195.51	185.89	179.48	170.51	5
TE24548Y30		24"W x 54"L x 30"H.	667.00	233.45	226.78	203.44	193.43	186.76	177.42	5
TE24608Y30		24"W x 60"L x 30"H.	693.00	242.55	235.62	211.37	200.97	194.04	184.34	5
TE24728Y30		24"W x 72"L x 30"H.	746.00	261.10	253.64	227.53	216.34	208.88	198.44	5
26"-34" ADJUSTABLE F	HEIGHT TABLES									
TE20488YADJ		20"W x 48"L x 26"-34"H.	578.00	202.30	196.52	176.29	167.62	161.84	153.75	5
TE20548YADJ		20"W x 54"L x 26"-34"H.	604.00	211.40	205.36	184.22	175.16	169.12	160.66	5
TE20608YADJ	pg. 27	20"W x 60"L x 26"-34"H.	630.00	220.50	214.20	192.15	182.70	176.40	167.58	5
TE20728YADJ		20"W x 72"L x 26"-34"H.	683.00	239.05	232.22	208.32	198.07	191.24	181.68	5
TE24488YADJ	pg. 27	24"W x 48"L x 26"-34"H.	599.00	209.65	203.66	182.70	173.71	167.72	159.33	5
TE24548YADJ		24"W x 54"L x 26"-34"H.	625.00	218.75	212.50	190.63	181.25	175.00	166.25	5
TE24608YADJ	pg. 27	24"W x 60"L x 26"-34"H.	651.00	227.85	221.34	198.56	188.79	182.28	173.17	5
TE24728YADJ		24"W x 72"L x 26"-34"H.	704.00	246.40	239.36	214.72	204.16	197.12	187.26	5
DOUBLE LEGS - 24" FIX	KED-HEIGHT TABLE	s								
TE30368D24		30"W x 36"L x 24"H.	725.00	253.75	246.50	221.13	210.25	203.00	192.85	5
TE30488D24		30"W x 48"L x 24"H.	777.00	271.95	264.18	236.99	225.33	217.56	206.68	5
TE30548D24		30"W x 54"L x 24"H.	803.00	281.05	273.02	244.92	232.87	224.84	213.60	5
TE30608D24		30"W x 60"L x 24"H.	830.00	290.50	282.20	253.15	240.70	232.40	220.78	5
TE30728D24		30"W x 72"L x 24"H.	882.00	308.70	299.88	269.01	255.78	246.96	234.61	5
TE36488D24		36"W x 48"L x 24"H.	809.00	283.15	275.06	246.75	234.61	226.52	215.19	5
TE36548D24		36"W x 54"L x 24"H.	756.00	264.60	257.04	230.58	219.24	211.68	201.10	5
TE36608D24		36"W x 60"L x 24"H.	914.00	319.90	310.76	278.77	265.06	255.92	243.12	5
TE36728D24		36"W x 72"L x 24"H.	966.00	338.10	328.44	294.63	280.14	270.48	256.96	5

<b>TABLES</b>									SOLD IN F	FULL CARTONS	S ONLY
				List Price			(Tailgate I	Net Price)			
	Quick	Classroom		F.O.B.	\$0-	\$1,001-	\$4,001-	\$15,001-	\$40,001-	\$100,001-	No. of Ctns.
Model No.	Ship	Basics	Description	Warehouse	\$1,000	\$4,000	\$15,000	\$40,000	\$100,000	\$250,000	Per Unit

Model No.	Snip Basics	Description	vvarenouse	\$1,000	\$4,000	\$15,000	\$40,000	\$100,000	\$250,000	Per Unit
TEXT® SERIES TABL	ES continued									
DOUBLE LEGS - 30" FIX										
TE30368D30	ED-REIGHT TABLE	30"W x 36"L x 30"H.	735.00	257.25	249.90	224.18	213.15	205.80	195.51	5
TE30488D30		30 W x 38 L x 30 п. 30"W x 48"L x 30"H.	798.00	279.30	271.32	243.39	231.42	223.44	212.27	5
TE30548D30		30"Wx54"Lx30"H.	824.00	288.40	280.16	251.32	231.42	230.72	219.18	5
TE30608D30		30"Wx 60"Lx 30"H.	851.00	297.85	289.34	259.56	246.79	238.28	226.37	5
TE30728D30		30"Wx 72"Lx 30"H.	903.00	316.05	307.02	275.42	261.87	252.84	240.20	5
TE36488D30		36"W x 48"L x 30"H.	830.00	290.50	282.20	253.15	240.70	232.40	220.78	5
TE36548D30		36"W x 54"L x 30"H.	882.00	308.70	299.88	269.01	255.78	246.96	234.61	5
TE36608D30		36"W x 60"L x 30"H.	935.00	327.25	317.90	285.18	271.15	261.80	248.71	5
TE36728D30		36"W x 72"L x 30"H.	987.00	345.45	335.58	301.04	286.23	276.36	262.54	5
DOUBLE LEGS - 26"-34"	AD IIISTARI E HEII	1	707.00	0.00	000.00	00.101	200.20	270.00	202.01	1 ,
	ADJOSTABLE TIER	T	704.00	244 40	239.36	214 72	204.14	10712	107.24	5
TE30368DADJ TE30488DADJ		30"W x 36"L x 26"-34"H. 30"W x 48"L x 26"-34"H.	704.00 756.00	246.40 264.60	257.04	214.72 230.58	204.16 219.24	197.12 211.68	187.26 201.10	5
TE30548DADJ		30 W X 46 L X 26 -34 H.	782.00	273.70	265.88	230.56	219.24	211.00	201.10	5
TE30608DADJ		30 W X 54 L X 26 -34 H. 30 "W x 60"L x 26"-34"H.	809.00	283.15	275.06	238.51	234.61	218.90	215.19	5
TESUOUODADJ	<b>√</b> pg. 27	30 WX 00 LX 20 -34 n.	809.00	203.13	2/3.00	240.73	234.01	220.32	215.19	
TE30728DADJ	pg. 27	30"Wx 72"Lx 26"-34"H.	861.00	301.35	292.74	262.61	249.69	241.08	229.03	5
TE36488DADJ		36"W x 48"L x 26"-34"H.	788.00	275.80	267.92	240.34	228.52	220.64	209.61	5
TE36548DADJ		36"W x 54"L x 26"-34"H.	840.00	294.00	285.60	256.20	243.60	235.20	223.44	5
TE36608DADJ		36"W x 60"L x 26"-34"H.	893.00	312.55	303.62	272.37	258.97	250.04	237.54	5
TE36728DADJ		36"W x 72"L x 26"-34"H.	945.00	330.75	321.30	288.23	274.05	264.60	251.37	5
SEMINAR TABLES - 30"	FIXED-HEIGHT TAE	BLES								
TS20368Y30		20"W x 36"L x 30"H.	567.00	198.45	192.78	172.94	164.43	158.76	150.82	5
TS20488Y30		20"W x 48"L x 30"H.	620.00	217.00	210.80	189.10	179.80	173.60	164.92	5
TS20548Y30		20"W x 54"L x 30"H.	646.00	226.10	219.64	197.03	187.34	180.88	171.84	5
TS20608Y30		20"W x 60"L x 30"H.	725.00	253.75	246.50	221.13	210.25	203.00	192.85	5
TS20728Y30		20"W x 72"L x 30"H.	725.00	253.75	246.50	221.13	210.25	203.00	192.85	5
TS24368Y30		24"W x 36"L x 30"H.	588.00	205.80	199.92	179.34	170.52	164.64	156.41	5
TS24488Y30		24"W x 48"L x 30"H.	641.00	224.35	217.94	195.51	185.89	179.48	170.51	5
TS24548Y30		24"W x 54"L x 30"H.	667.00	233.45	226.78	203.44	193.43	186.76	177.42	5
TS24608Y30		24"W x 60"L x 30"H.	693.00	242.55	235.62	211.37	200.97	194.04	184.34	5
TS24728Y30		24"W x 72"L x 30"H.	746.00	261.10	253.64	227.53	216.34	208.88	198.44	5
SEMINAR TABLES - 26"-	34" ADJUSTABLE	HEIGHT TABLES								
TS20368YADJ		20"W x 36"L x 26"-34"H.	525.00	183.75	178.50	160.13	152.25	147.00	139.65	5
TS20488YADJ		20"W x 48"L x 26"-34"H.	578.00	202.30	196.52	176.29	167.62	161.84	153.75	5
TS20548YADJ		20"W x 54"L x 26"-34"H.	604.00	211.40	205.36	184.22	175.16	169.12	160.66	5
TS20608YADJ		20"W x 60"L x 26"-34"H.	630.00	220.50	214.20	192.15	182.70	176.40	167.58	5
TS20728YADJ		20"W x 72"L x 26"-34"H.	683.00	239.05	232.22	208.32	198.07	191.24	181.68	5
TS24368YADJ		24"W x 36"L x 26"-34"H.	546.00	191.10	185.64	166.53	158.34	152.88	145.24	5
TS24488YADJ		24"W x 48"L x 26"-34"H.	599.00	209.65	203.66	182.70	173.71	167.72	159.33	5
TS24548YADJ		24"W x 54"L x 26"-34"H.	625.00	218.75	212.50	190.63	181.25	175.00	166.25	5
TS24608YADJ		24"W x 60"L x 26"-34"H.	651.00	227.85	221.34	198.56	188.79	182.28	173.17	5
TS24728YADJ		24"W x 72"L x 26"-34"H.	704.00	246.40	239.36	214.72	204.16	197.12	187.26	5

 $TEXT\ Series\ continued\ on\ page\ 98.$ 




<b>TABLES</b>									SOLD IN F	ULL CARTONS	S ONLY
				List Price			(Tailgate I	Net Price)			
	Quick	Classroom		F.O.B.	\$0-	\$1,001-	\$4,001-	\$15,001-	\$40,001-	\$100,001-	No. of Ctns.
Model No.	Ship	Basics	Description	Warehouse	\$1,000	\$4,000	\$15,000	\$40,000	\$100,000	\$250,000	Per Unit

					ļ	J \$1,000	J 94,000	J \$15,000	J \$40,000	\$100,000	\$250,000	
	TEXT® SERIES TABL	ES cont	inued									
	SEMINAR TABLES WITH	T-LEGS - 3	BO" FIXEL	D-HEIGHT TABLES								
	TS24368T30			24"W x 36"L x 30"H.	588.00	205.80	199.92	179.34	170.52	164.64	156.41	5
	TS24488T30			24"W x 48"L x 30"H.	641.00	224.35	217.94	195.51	185.89	179.48	170.51	5
	TS24548T30			24"W x 54"L x 30"H.	667.00	233.45	226.78	203.44	193.43	186.76	177.42	5
	TS24608T30			24"W x 60"L x 30"H.	693.00	242.55	235.62	211.37	200.97	194.04	184.34	5
	TS24728T30			24"W x 72"L x 30"H.	746.00	261.10	253.64	227.53	216.34	208.88	198.44	5
	SEMINAR TABLES WITH	T-LEGS - 2	?6"-34" <i>A</i>	ADJUSTABLE HEIGHT TABLES								
	TS24368TADJ			24"W x 36"L x 26"-34"H.	546.00	191.10	185.64	166.53	158.34	152.88	145.24	5
	TS24488TADJ			24"W x 48"L x 26"-34"H.	599.00	209.65	203.66	182.70	173.71	167.72	159.33	5
	TS24548TADJ			24"W x 54"L x 26"-34"H.	625.00	218.75	212.50	190.63	181.25	175.00	166.25	5
	TS24608TADJ			24"W x 60"L x 26"-34"H.	651.00	227.85	221.34	198.56	188.79	182.28	173.17	5
	TS24728TADJ			24"W x 72"L x 26"-34"H.	704.00	246.40	239.36	214.72	204.16	197.12	187.26	5
	Optional Configuration	<b>15</b> - Availabi	e with a 6 -	8 weeks lead time unless stated otherwise.								
	One Grommet - Add "GR1" to me tables)	odel no. (e.g	, TE30368E	024GR1). (Available on 24"W x 36"L, 30"W x 36"L	27.00	9.45	9.18	8.24	7.83	7.56	7.18	
	Two Grommets - Add "GR2" to m	nodel no. (e.g	j., TS247281	TADJGR2).	54.00	18.90	18.36	16.47	15.66	15.12	14.36	
	Casters - Add "C" to model no. (e	e.g., TE20488	3Y30C).		50.00	17.50	17.00	15.25	14.50	14.00	13.30	
	Sure Edge Finish - Add "AE" to n	nodel no. (E.	g., TE20488	Y24AE).	Add 15% to to	he base model	no. See How to	Order for more	e info.			
	Optional Accessories											
	CPUCADDY			Mobile CPU holder. 19%X"Lx 10%"W x 10%"H. A cable lock is included with each unit to secure the CPU holder to a table leg. Supports a com- puter that is between 3" and 8" wide.	356.00	124.60	121.04	108.58	103.24	99.68	94.70	1
	TEXTCPU			Adjustable CPU holder, designed to allow leg-mounting of a computer central processing unit (CPU) on a TEXT Series adjustable- or fixedheight table. Variable width adjustment to support CPUs between 3%" to 7%" wide.	441.00	154.35	149.94	134.51	127.89	123.48	117.31	1
	TGANG			Gang device to link two TEXT tables together.	42.00	14.70	14.28	12.81	12.18	11.76	11.17	1
į.	ТКВМТ24			Keyboard mouse tray. 15"D x 24%"W. Char Black-BLK01	379.00	132.65	128.86	115.60	109.91	106.12	100.81	1
	ТКВМТ27		<b>√</b> pgs. 25,27	Keyboard mouse tray. 15"D x 27%"W. Char Black-BLK01	336.00	117.60	114.24	102.48	97.44	94.08	89.38	1
٠	TKBMTC27			Keyboard mouse tray, curved. 12" x 27".	345.00	120.75	117.30	105.23	100.05	96.60	91.77	1
	TUP			Duplex MiniPort, power only, 2 15 Amp sim- plexes, 6' power cord. Available in Char Black (BLK01), Moonstone (GRY05) and Silver Mist (GRY02).	425.00	148.75	144.50	129.63	123.25	119.00	113.05	1
þ	TUPD			Mini-power/data port, two electrical outlets, two data/communication outlets. Adobe, Char Black, Eclipse or Silver Mist.	362.00	126.70	123.08	110.41	104.98	101.36	96.29	1
•	TLCASTER			4-pack of twin-wheel, 3" diameter casters for use with TEXT tables. Please note: these casters add 3" to the top height of TEXT tables.	53.00	18.55	18.02	16.17	15.37	14.84	14.10	1
	TMOD27			Perforated steel modesty panel for use with 27" long TEXT student desk.	150.00	52.50	51.00	45.75	43.50	42.00	39.90	1
	TMOD36			Perforated steel modesty panel for use with 36" long TEXT tables.	158.00	55.30	53.72	48.19	45.82	44.24	42.03	1
	TMOD48			Perforated steel modesty panel for use with 48" long TEXT tables.	181.00	63.35	61.54	55.21	52.49	50.68	48.15	1
	TMOD54			Perforated steel modesty panel for use with 54" long TEXT tables.	195.00	68.25	66.30	59.48	56.55	54.60	51.87	1

<b>TABLES</b>									SOLD IN F	ULL CARTONS	S ONLY
				List Price			(Tailgate I	Net Price)			Units
	Quick	Classroom		F.O.B.	\$0-	\$1,001-	\$4,001-	\$15,001-	\$40,001-	\$100,001-	Per
Model No.	Ship	Basics	Description	Warehouse	\$1,000	\$4,000	\$15,000	\$40,000	\$100,000	\$250,000	Ctn.

	TEXT® SERIES TABL	ES continued									
	TMOD60		Perforated steel modesty panel for use with 60" long TEXT tables.	224.00	78.40	76.16	68.32	64.96	62.72	59.58	1
	TMOD72		Perforated steel modesty panel for use with 72" long TEXT tables	257.00	89.95	87.38	78.39	74.53	71.96	68.36	1
MMITI	ТРТРЗ		Power/communication outlet.	459.00	160.65	156.06	140.00	133.11	128.52	122.09	1
/	TWC12		Wire chase unit for adjustable-height text tables. Attaches to table leg to channel wires and cables from a Text wire management tray to the floor.	39.00	13.65	13.26	11.90	11.31	10.92	10.37	1
/	TWC16		Wire chase unit for fixed-height text tables. Attaches to table leg to channel wires and cables from a Text wire management tray to the floor.	48.00	16.80	16.32	14.64	13.92	13.44	12.77	1
4	TWMB		Wire management bridge tray and TGANG table gang for use with TEXT tables to feed wires and cables from one table's TEXT wire management tray to the next.	97.00	33.95	32.98	29.59	28.13	27.16	25.80	1
	TWMT36		Wire management tray for 36"W tables mounts beneath TEXT tables to accommodate wires and cables.	183.00	64.05	62.22	55.82	53.07	51.24	48.68	1
-	TWMT48		Wire management tray for 48"W tables mounts beneath TEXT tables to accommodate wires and cables.	222.00	77.70	75.48	67.71	64.38	62.16	59.05	1
-	TWMT54		Wire management tray for 54"W tables mounts beneath TEXT tables to accommodate wires and cables.	246.00	86.10	83.64	75.03	71.34	68.88	65.44	1
~	ТWMT60		Wire management tray for 60 "W tables mounts beneath TEXT tables to accommodate wires and cables.	269.00	94.15	91.46	82.05	78.01	75.32	71.55	1
w	TWMT72		Wire management tray for 72"W tables mounts beneath TEXT tables to accommodate wires and cables.	294.00	102.90	99.96	89.67	85.26	82.32	78.20	1
	UPDRW		Plastic pencil drawer, 13"D x 22"W. Char Black.	387.00	135.45	131.58	118.04	112.23	108.36	102.94	1
	UPDRWL		Plastic pencil drawer with lock, 13"D x 22"W. Char Black.	394.00	137.90	133.96	120.17	114.26	110.32	104.80	1
1	ZBOX		Plastic book box with integral pencil tray. 19%"W x 17"D x 4%"H.	42.00	14.70	14.28	12.81	12.18	11.76	11.17	2
$\nabla$	ZBH		Backpack hanger. Chrome only.	21.00	7.35	7.14	6.41	6.09	5.88	5.59	2
	ZBR		Wire book basket. 18"W x 15"D x 4"H. Available in Chrome only.	32.00	11.20	10.88	9.76	9.28	8.96	8.51	2
	ZBRT		Wire book basket with plastic pencil tray. 18"W x 15"D x 4"H. Chrome only	53.00	18.55	18.02	16.17	15.37	14.84	14.10	2

- Top, banding and frame finish colors are listed on pages viii-ix.
- To order, specify the model number, top, banding and frame finish color codes (e.g., TS24368T30-MPL385BRN38-GRY02).
- · Glide Options
- Felt-Base Glides Add "FG" to model no. (e.g. TS24368T30FG)
- Sure Edge Finish Option: Add 15% to the base model no. (Example: If the model TE20488Y24 list price is \$365.00, then the price for model TE20488Y24AE with the Sure Edge Finish will be \$420.00 (rounded to the nearest dollar).
- To order models TUPD or TUPDHW), you must include the following two items on orders:
- When ordering a TEXT Series Table that require one TUPD or one TUPDHW:
  - 1. Specify GT1 at the end of the corresponding model number (Example: TS245448TASJGT1). By adding GT1 to the model no, this ensures the proper top with cutouts to accept a TUPD or TUPDHW will ship properly with your order.
  - 2. Add TUPD or TUPDHW as a separate line item and specify the total number of TUPD and/or TUPDHW units needed for the order. Be sure to specify the number of units needed for the order. If you do not add TUPD/TUPDHW as a separate line item on the order, the order will ship without the item.
- When ordering a TEXT Series Table that requires two TUPD or two TUPDHW:
  - 1. Specify GT2 at the end of the corresponding model number (Example: TS24548TADJGT2). By adding GT2 to the model no, this ensures the proper top with cutouts to accept a TUPD or TUPDHW will ship properly with your order.
  - 2. Add TUPD or TUPDHW as a separate line item and specify the total number of TUPD and/or TUPDHW units needed for the order. Be sure to specify the number of units needed for the order. If you do not add TUPD/TUPDHW as a separate line item on the order, the order will ship without the item.



<b>TABLES</b>									SOLD IN F	FULL CARTONS	S ONLY
				List Price			(Tailgate N	Net Price)			
	Quick	Classroom		F.O.B.	\$0-	\$1,001-	\$4,001-	\$15,001-	\$40,001-	\$100,001-	No. of Ctns.
Model No.	Ship	Basics	Description	Warehouse	\$1,000	\$4,000	\$15,000	\$40,000	\$100,000	\$250,000	Per Unit

#### **TEXT® SERIES TILT-TOP TABLES**

Tubular steel frame. The top has the ability to tilt from a horizontal to a vertical position by means of locking hinge mechanisms that are hand-actuated by a single release mechanism. Additionally, each table comes with casters for quick mobile set-ups. Models are available with an 11%" thick particleboard-core high-pressure laminate work surface with 11%" profile T-mold edge banding. Metal surfaces are available with a powder coat finish. Four heavy-duty, locking, plastic casters. Optional configurations include work surfaces that have an optional urethane-based Sure Edge® finish.

20"W x 42"L x 30"H.	1292.00			r				
	1292.00	452.20	439.28	394.06	374.68	361.76	343.67	6
20"W x 48"L x 30"H.	1344.00	470.40	456.96	409.92	389.76	376.32	357.50	6
20"W x 60"L x 30"H.	1397.00	488.95	474.98	426.09	405.13	391.16	371.60	6
20"W x 72"L x 30"H.	1449.00	507.15	492.66	441.95	420.21	405.72	385.43	6
24"W x 42"L x 30"H.	1344.00	470.40	456.96	409.92	389.76	376.32	357.50	6
24"W x 48"L x 30"H.	1397.00	488.95	474.98	426.09	405.13	391.16	371.60	6
24"W x 60"L x 30"H.	1449.00	507.15	492.66	441.95	420.21	405.72	385.43	6
24"W x 72"L x 30"H.	1502.00	525.70	510.68	458.11	435.58	420.56	399.53	6
30"W x 42"L x 30"H.	1397.00	488.95	474.98	426.09	405.13	391.16	371.60	6
30"W x 48"L x 30"H.	1449.00	507.15	492.66	441.95	420.21	405.72	385.43	6
30"W x 60"L x 30"H.	1502.00	525.70	510.68	458.11	435.58	420.56	399.53	6
30"W x 72"L x 30"H.	1554.00	543.90	528.36	473.97	450.66	435.12	413.36	6
	20"W x 60"L x 30"H.  20"W x 72"L x 30"H.  24"W x 42"L x 30"H.  24"W x 60"L x 30"H.  24"W x 72"L x 30"H.  30"W x 42"L x 30"H.  30"W x 48"L x 30"H.  30"W x 48"L x 30"H.	20"Wx60"Lx30"H. 1397.00 20"Wx72"Lx30"H. 1449.00 24"Wx42"Lx30"H. 1344.00 24"Wx48"Lx30"H. 1397.00 24"Wx60"Lx30"H. 1449.00 24"Wx72"Lx30"H. 1502.00 30"Wx42"Lx30"H. 1397.00 30"Wx48"Lx30"H. 1449.00 30"Wx48"Lx30"H. 1502.00	20"Wx 60"Lx 30"H.       1397.00       488.95         20"Wx 72"Lx 30"H.       1449.00       507.15         24"Wx 42"Lx 30"H.       1344.00       470.40         24"Wx 48"Lx 30"H.       1397.00       488.95         24"Wx 60"Lx 30"H.       1449.00       507.15         24"Wx 72"Lx 30"H.       1502.00       525.70         30"Wx 42"Lx 30"H.       1397.00       488.95         30"Wx 48"Lx 30"H.       1449.00       507.15         30"Wx 60"Lx 30"H.       1502.00       525.70	20"Wx 60"Lx 30"H.       1397.00       488.95       474.98         20"Wx 72"Lx 30"H.       1449.00       507.15       492.66         24"Wx 42"Lx 30"H.       1344.00       470.40       456.96         24"Wx 48"Lx 30"H.       1397.00       488.95       474.98         24"Wx 60"Lx 30"H.       1449.00       507.15       492.66         24"Wx 72"Lx 30"H.       1502.00       525.70       510.68         30"Wx 42"Lx 30"H.       1449.00       507.15       492.66         30"Wx 48"Lx 30"H.       1449.00       507.15       492.66         30"Wx 60"Lx 30"H.       1502.00       525.70       510.68	20"Wx 60"Lx 30"H.       1397.00       488.95       474.98       426.09         20"Wx 72"Lx 30"H.       1449.00       507.15       492.66       441.95         24"Wx 42"Lx 30"H.       1344.00       470.40       456.96       409.92         24"Wx 48"Lx 30"H.       1397.00       488.95       474.98       426.09         24"Wx 60"Lx 30"H.       1449.00       507.15       492.66       441.95         24"Wx 72"Lx 30"H.       1502.00       525.70       510.68       458.11         30"Wx 42"Lx 30"H.       1397.00       488.95       474.98       426.09         30"Wx 48"Lx 30"H.       1449.00       507.15       492.66       441.95         30"Wx 60"Lx 30"H.       1502.00       525.70       510.68       458.11	20"Wx 60"Lx 30"H.       1397.00       488.95       474.98       426.09       405.13         20"Wx 72"Lx 30"H.       1449.00       507.15       492.66       441.95       420.21         24"Wx 42"Lx 30"H.       1344.00       470.40       456.96       409.92       389.76         24"Wx 48"Lx 30"H.       1397.00       488.95       474.98       426.09       405.13         24"Wx 60"Lx 30"H.       1449.00       507.15       492.66       441.95       420.21         24"Wx 72"Lx 30"H.       1502.00       525.70       510.68       458.11       435.58         30"Wx 42"Lx 30"H.       1397.00       488.95       474.98       426.09       405.13         30"Wx 48"Lx 30"H.       1449.00       507.15       492.66       441.95       420.21         30"Wx 60"Lx 30"H.       1502.00       525.70       510.68       458.11       435.58	20"Wx 60"Lx 30"H.       1397.00       488.95       474.98       426.09       405.13       391.16         20"Wx 72"Lx 30"H.       1449.00       507.15       492.66       441.95       420.21       405.72         24"Wx 42"Lx 30"H.       1344.00       470.40       456.96       409.92       389.76       376.32         24"Wx 48"Lx 30"H.       1397.00       488.95       474.98       426.09       405.13       391.16         24"Wx 60"Lx 30"H.       1449.00       507.15       492.66       441.95       420.21       405.72         24"Wx 72"Lx 30"H.       1502.00       525.70       510.68       458.11       435.58       420.56         30"Wx 42"Lx 30"H.       1397.00       488.95       474.98       426.09       405.13       391.16         30"Wx 48"Lx 30"H.       1449.00       507.15       492.66       441.95       420.21       405.72         30"Wx 60"Lx 30"H.       1502.00       525.70       510.68       458.11       435.58       420.56	20"Wx 60"Lx 30"H.       1397.00       488.95       474.98       426.09       405.13       391.16       371.60         20"Wx 72"Lx 30"H.       1449.00       507.15       492.66       441.95       420.21       405.72       385.43         24"Wx 42"Lx 30"H.       1344.00       470.40       456.96       409.92       389.76       376.32       357.50         24"Wx 48"Lx 30"H.       1397.00       488.95       474.98       426.09       405.13       391.16       371.60         24"Wx 60"Lx 30"H.       1449.00       507.15       492.66       441.95       420.21       405.72       385.43         24"Wx 72"Lx 30"H.       1502.00       525.70       510.68       458.11       435.58       420.56       399.53         30"Wx 42"Lx 30"H.       1449.00       507.15       492.66       441.95       420.21       405.72       385.43         30"Wx 60"Lx 30"H.       1449.00       507.15       492.66       441.95       420.21       405.72       385.43         30"Wx 60"Lx 30"H.       149.00       507.15       492.66       441.95       420.21       405.72       385.43

### **Optional Accessories**

Sure Edge Finish - Add "AE" to model no. (e.g.,TT2042830AE).

Add 15% to the base model no. See How to Order for more info.

#### 24"-32" ADJUSTABLE-HEIGHT TABLES

TT20428ADJ	20"W x 42"L x 24"-32"H.	1252.00	438.20	425.68	381.86	363.08	350.56	333.03	6
TT20488ADJ	20"W x 48"L x 24"-32"H.	1304.00	456.40	443.36	397.72	378.16	365.12	346.86	6
TT20608ADJ	20"W x 60"L x 24"-32"H.	1357.00	474.95	461.38	413.89	393.53	379.96	360.96	6
TT20728ADJ	20"W x 72"L x 24"-32"H.	1409.00	493.15	479.06	429.75	408.61	394.52	374.79	6
TT24428ADJ	24"W x 42"L x 24"-32"H.	1304.00	456.40	443.36	397.72	378.16	365.12	346.86	6
TT24488ADJ	24"W x 48"L x 24"-32"H.	1357.00	474.95	461.38	413.89	393.53	379.96	360.96	6
TT24608ADJ	24"W x 60"L x 24"-32"H.	1409.00	493.15	479.06	429.75	408.61	394.52	374.79	6
TT24728ADJ	24"W x 72"L x 24"-32"H.	1460.00	511.00	496.40	445.30	423.40	408.80	388.36	6
TT30428ADJ	30"W x 42"L x 24"-32"H.	1355.00	474.25	460.70	413.28	392.95	379.40	360.43	6
TT30488ADJ	30"W x 48"L x 24"-32"H.	1407.00	492.45	478.38	429.14	408.03	393.96	374.26	6
TT30608ADJ	30"Wx60"Lx24"-32"H.	1460.00	511.00	496.40	445.30	423.40	408.80	388.36	6
TT30728ADJ	30"W x 72"L x 24"-32"H.	1512.00	529.20	514.08	461.16	438.48	423.36	402.19	6

#### **Optional Accessories**

Sure Edge Finish - Add "AE" to model no. (e.g.,TT20428ADJAE).

Add 15% to the base model no. See How to Order for more info.

# SLIDE TABLES - 30" FIXED-HEIGHT TABLES

-	TTSLD3048830		30"W x 48"L x 30"H.	1618.00	566.30	550.12	493.49	469.22	453.04	430.39	6
,	TTSLD3060830		30"W x 60"L x 30"H.	1677.00	586.95	570.18	511.49	486.33	469.56	446.08	6

# SLIDE TABLES - 24"-32" ADJUSTABLE-HEIGHT TABLES

TTSLD30488ADJ		30"W x 48"L x 24"-32"H.	1576.00	551.60	535.84	480.68	457.04	441.28	419.22	6
TTSLD30608ADJ		30"W x 60"L x 24"-32"H.	1635.00	572.25	555.90	498.68	474.15	457.80	434.91	6

#### **Optional Configurations** - Available with a 6 - 8 weeks lead time unless stated otherwise.

Sure Edge Finish - Add "AE" to model no. (e.g., TTSLD3048830AE).

Add 15% to the base model no. See How to Order for more info.

- Top, banding and frame finish colors are listed on pages viii-ix.
- To order, specify the model number, top, banding and frame finish color codes (e.g., TT3042830-MPL385BRN38-GRY02).
- Sure Edge Finish Option: Add 15% to the base model no. (Example: If the model TT2042830 list price is \$365.00, then the price for model TT2042830AE with the Sure Edge Finish will be \$420.00 (rounded to the nearest dollar).



TABLES									SOLD IN F	ULL CARTONS	S ONLY
				List Price			(Tailgate I	Net Price)			
	Quick	Classroom		F.O.B.	\$0-	\$1,001-	\$4,001-	\$15,001-	\$40,001-	\$100,001-	No. of Ctns.
Model No.	Ship	Basics	Description	Warehouse	\$1,000	\$4,000	\$15,000	\$40,000	\$100,000	\$250,000	Per Unit

#### TEXT® SERIES TABLES WITH POST-FORMED TOPS

Tubular steel frame. Available with a particleboard-core high-pressure laminate work surface with front and back sides post-formed to a full radius, two grommets, two wire management trays and a modesty panel. Ends have 3 mil. PVC edge banding. Tops are equipped with a 2½" diameter grommet. Adjustable top height range of 26" to 34". Four adjustable nylon glides. Optional felt-base glides are available. The upper legs are available with a powder coat finish. The lower legs are chromed.



TP2460AGMTR		24"W x 60"L x 26"-34"H.	1679.00	587.65	570.86	512.10	486.91	470.12	446.61	8
TP2472AGMTR		24"W x 72"L x 26"-34"H.	1802.00	630.70	612.68	549.61	522.58	504.56	479.33	8
TP3060AGMTR		30"W x 60"L x 26"-34"H.	1899.00	664.65	645.66	579.20	550.71	531.72	505.13	8
TP3072AGMTR		30"W x 72"L x 26"-34"H.	2069.00	724.15	703.46	631.05	600.01	579.32	550.35	8

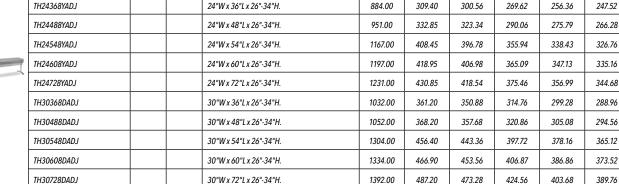
#### **HOW TO ORDER:**

- Laminate and frame finish colors are listed on pages viii-ix.
- To order, specify the model number, top, and frame finish color codes (e.g., TP2460AGMTR-MPL385-GRY02).
- Glide Options:
- Felt-Base Glides Add "FG" to model no. (e.g. TP2460AGMTRFG)

#### **TEXT® SERIES HINGED WIRE TROUGH TABLES**

Tubular steel frame. Models feature a convenient 6" deep hinged wire trough for enhanced wire and cable management. Because the wire trough has a hinged rear door, all tables have an uninterrupted work surface. Optional left-side and right-side end caps are available, as is an optional power port that mounts beneath the work surface. Models are available with an 1½" thick particleboard-core high-pressure laminate work surface with a T-mold edge banding. Depending on its dimensions, the work surface has one or two scalloped wire management cut outs for ease of passing wires and cables into the wire trough. Adjustable top height range of 26" to 34". Four adjustable nylon glides. Optional felt-base glides are available. The upper legs are available with a powder coat finish. The lower legs are chromed. Optional felt-base glides are available management.

Optional Power port, power only, specify REVEAL. Optional 2-pack of wire trough end caps, specify THEC. Optional 4-pack of twin-wheel, locking swivel casters, specify: TLCASTER. NOTE: Model TLCASTER adds 3" to the top height of TEXT tables.



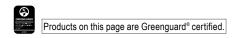
### **Optional Accessories**

REVEAL	Power port, power only, 4 each 15 Amp sim- plexes; underneath top; slides on ball bearing track, 3%" travel; locks into place; slides back when stowed; 6' power cord. Available in Char Black (BLK01) and Silver Mist (GRY02).	904.00	316.40	307.36	275.72	262.16	253.12	240.46	1
TLCASTER	4-pack of twin-wheel, 3" diameter casters for use with TEXT tables. Please note: these casters add 3" to the top height of TEXT tables.	53.00	18.55	18.02	16.17	15.37	14.84	14.10	1
THEC	End caps for Wire Trough Tables.	93.00	32.55	31.62	28.37	26.97	26.04	24.74	1



#### **HOW TO ORDER:**

- Top, banding and frame finish colors are listed on pages viii-ix.
- To order, specify the model number, top, banding and frame finish color codes (e.g., TH24368YADJ-MPL385BRN38-GRY02).
- Glide Options:
- Felt-Base Glides Add "FG" to model no. (e.g. TH24368YADJFG)



235.14

252.97

310.42

318.40

327.45

274.51

279.83

346.86

354.84

370.27

6

6

6

6

6

6

6

6

6

6

<b>TABLES</b>									SOLD IN F	FULL CARTONS	S ONLY		
				List Price	List Price (Tailgate Net Price)								
	Quick	Classroom		F.O.B.	\$0-	\$1,001-	\$4,001-	\$15,001-	\$40,001-	\$100,001-	No. of Ctns.		
Model No.	Ship	Basics	Description	Warehouse	\$1,000	\$4,000	\$15,000	\$40,000	\$100,000	\$250,000	Per Unit		

# CT SERIES - Adjustable-Height Tables with Hand-Crank Mechanism

Tubular steel frame, adjustable-height work surface controlled by a hand-crank mechanism. Models with a 30" deep or a 36" deep work surface can be assembled to provide 30" minimum width of unobstructed clearance, 19" minimum depth of unobstructed clearance, and can be adjusted to provide 27" minimum height beneath the work surface of unobstructed clearance, which complies with Federal ADA guidelines and standards. Models are available with an 11/4" thick particleboard-core high-pressure laminate work surface with a T-mold edge banding. Four adjustable nylon glides. Metal surfaces are available with a powder coat finish.

CT24488ADJ	24"D x 48"W x 27%"-40%"H.	1828.00	639.80	621.52	557.54	530.12	511.84	486.25	2
CT24548ADJ	24"D x 54"W x 27%"-40%"H.	1887.00	660.45	641.58	575.54	547.23	528.36	501.94	2
CT24608ADJ	24"D x 60"W x 27%"-40%"H.	1898.00	664.30	645.32	578.89	550.42	531.44	504.87	2
CT24728ADJ	24"D x 72"W x 27%"-40%"H.	1916.00	670.60	651.44	584.38	555.64	536.48	509.66	2
CT30488ADJ	30"D x 48"W x 27%"-40%"H. This model can be assembled to comply with Federal ADA guidelines and standards.	1875.00	656.25	637.50	571.88	543.75	525.00	498.75	2
CT30548ADJ	30"D x 54"W x 27%"-40%"H. This model can be assembled to comply with Federal ADA guidelines and standards.	1934.00	676.90	657.56	589.87	560.86	541.52	514.44	2
CT30608ADJ	30"D x 60"W x 27%"-40%"H. This model can be assembled to comply with Federal ADA guidelines and standards.	1946.00	681.10	661.64	593.53	564.34	544.88	517.64	2
CT30728ADJ	30"D x 72"W x 27%"-40%"H. This model can be assembled to comply with Federal ADA guidelines and standards.	1965.00	687.75	668.10	599.33	569.85	550.20	522.69	2
CT36488ADJ	36"D x 48"W x 27%"-40%"H. This model can be assembled to comply with Federal ADA guidelines and standards.	1923.00	673.05	653.82	586.52	557.67	538.44	511.52	2
CT36548ADJ	36"D x 54"W x 27%"-40%"H. This model can be assembled to comply with Federal ADA guidelines and standards.	1981.00	693.35	673.54	604.21	574.49	554.68	526.95	2
CT36608ADJ	36"D x 60"W x 27%"-40%"H. This model can be assembled to comply with Federal ADA guidelines and standards.	1994.00	697.90	677.96	608.17	578.26	558.32	530.40	2
CT36728ADJ	36"D x 72"W x 27%"-40%"H. This model can be assembled to comply with Federal ADA guidelines and standards.	2011.00	703.85	683.74	613.36	583.19	563.08	534.93	2

- Top, banding and frame finish colors are listed on pages viii-ix.
   To order, specify the model number, top, banding and frame finish color codes (e.g., CT24488ADJ-MPL385BRN38-GRY02).



<b>TABLES</b>									SOLD IN F	FULL CARTONS	S ONLY
				List Price	ice (Tailgate Net Price)						
	Quick	Classroom		F.O.B.	\$0-	\$1,001-	\$4,001-	\$15,001-	\$40,001-	\$100,001-	No. of Ctns.
Model No.	Ship	Basics	Description	Warehouse	\$1,000	\$4,000	\$15,000	\$40,000	\$100,000	\$250,000	Per Unit

# **FLIP-TOP TECHNOLOGY TABLES**

Tubular steel frame. Models feature a convenient 6" deep lockable flip-top compartment for enhanced wire and cable management. Depending on its dimensions, the top has one, two or three scalloped wire management cut outs for ease of passing wires and cables into the flip-top compartment. A master-keyed lock secures the flip-top compartment. An optional backpack hanger is available, as are two optional CPU holder models.

Models are available with an 11/4" thick particleboard-core high-pressure laminate work surface with 11/4" profile T-mold edge banding. Adjustable top height range of 24" to 34". Four adjustable nylon glides. Optional felt-base glides are available. The upper legs are available with a powder coat finish. The lower legs are chromed.

Optional Chrome Backpack Hanger: Steel rod with a mounting plate, attached to the underside of the work surface. For an optional backpack hanger, specify model ZBH.

24"W x 30"L x 18"D.

Optional CPU Holders: Two optional CPU holder models are available for use with Flip-Top Technology tables. For a leg-mounted CPU holder, specify model FTTCPU; for a mobile caddy CPU holder, specify model CPUCADDY.

646.00

226.10

219.64

197.03

187.34

180.88



FTT2430



















•	=											-
ı	FTT2436			24"W x 36"L x 18"D.	729.00	255.15	247.86	222.35	211.41	204.12	193.91	1
1	FTT2442			24"W x 42"L x 18"D.	742.00	259.70	252.28	226.31	215.18	207.76	197.37	1
9	FTT2448			24"W x 48"L x 18"D.	780.00	273.00	265.20	237.90	226.20	218.40	207.48	1
	FTT2460	<b>√</b> pg. 11	<b>√</b> pg. 27	24"Wx60"Lx18"D.	893.00	312.55	303.62	272.37	258.97	250.04	237.54	3
	FTT2472		<b>√</b> pg. 27	24"W x 72"L x 18"D.	999.00	349.65	339.66	304.70	289.71	279.72	265.73	4
	FTT2484			24"W x 84"L x 18"D.	1105.00	386.75	375.70	337.03	320.45	309.40	293.93	4
	FTT52448			24"W x 48"L x 48" x 24".	1205.00	421.75	409.70	367.53	349.45	337.40	320.53	1
Ī	FTT3030			30"W x 30"L x 24"D.	708.00	247.80	240.72	215.94	205.32	198.24	188.33	1
	FTT3036			30"W x 36"L x 24"D.	803.00	281.05	273.02	244.92	232.87	224.84	213.60	1
	FTT3042			30"W x 42"L x 24"D.	818.00	286.30	278.12	249.49	237.22	229.04	217.59	1
	FTT3048			30"W x 48"L x 24"D.	856.00	299.60	291.04	261.08	248.24	239.68	227.70	1
1	Fπ3060	pg. 11	<b>√</b> pg. 27	30"W x 60"L x 24"D.	981.00	343.35	333.54	299.21	284.49	274.68	260.95	3
	FTT3072		<b>√</b> pg. 27	30"W x 72"L x 24"D.	1097.00	383.95	372.98	334.59	318.13	307.16	291.80	4
	FTT3084			30"W x 84"L x 24"D.	1215.00	425.25	413.10	370.58	352.35	340.20	323.19	4
7	FTT53048			30"W x 48"L x 48" x 30".	1281.00	448.35	435.54	390.71	371.49	358.68	340.75	1
1	Optional Accessories											
1	ZBH			Backpack hanger. Available in Chrome only.	21.00	7.35	7.14	6.41	6.09	5.88	5.59	2
	CPUCADDY			Mobile CPU holder. 19%X"Lx 10%"W x 10%"H. A cable lock is included with each unit to secure the CPU holder to a table leg. Supports a computer that is between 3" and 8" wide.	356.00	124.60	121.04	108.58	103.24	99.68	94.70	1
	FTTCPU			Adjustable CPU holder, 12½"L x 1½"W x 16"H. The CPU holder can be positioned on the inside or the outside of a table leg and can support a computer that is between 2½" to 8½" wide.	704.00	246.40	239.36	214.72	204.16	197.12	187.26	2
	ТКВМТ24			Keyboard mouse tray. 15"D x 24¾"W. Char Black-BLK01	379.00	132.65	128.86	115.60	109.91	106.12	100.81	1
	TKBMT27		1	Keyboard mouse tray. 15"D x 27¼"W. Char	336.00	117.60	114.24	102.48	97.44	94.08	89.38	1

# **HOW TO ORDER:**

- Top, banding and frame finish colors are listed on pages viii-ix.
- To order, specify the model number, top, banding and frame finish color codes (e.g., FTT2430-MPL385BRN38-GRY02).

Black-BLK01

pgs. 25,27

<b>TABLES</b>									SOLD IN F	FULL CARTONS	S ONLY	
				List Price	Price (Tailgate Net Price)							
	Quick	Classroom		F.O.B.	\$0-	\$1,001-	\$4,001-	\$15,001-	\$40,001-	\$100,001-	No. of Ctns.	
Model No.	Ship	Basics	Description	Warehouse	\$1,000	\$4,000	\$15,000	\$40,000	\$100,000	\$250,000	Per Unit	

### **HWT TECHNOLOGY TABLES**

Tubular steel frame. Models feature a convenient 6" deep hinged wire trough for enhanced wire and cable management. Because the wire trough has a hinged rear door, all tables have an uninterrupted work surface. Models are available with an 1½" thick particleboard-core high-pressure laminate work surface with 1½" profile T-mold edge banding. Depending on its dimensions, the work surface has one or two scalloped wire management cut outs for ease of passing wires and cables into the wire trough. Adjustable top height range of 24" to 34". Four adjustable nylon glides. The upper legs are available with a powder coat finish. The lower legs are chromed.

Optional Chrome Backpack Hanger: Steel rod with a mounting plate, attached to the underside of the work surface. For an optional backpack hanger, specify model ZBH.

Optional CPU Holders: Two optional CPU holder models are available for use with HWTTechnology tables. For a leg-mounted CPU holder, specify model FTTCPU; for a mobile caddy CPU holder, specify model CPUCADDY.

CFOCADDI.									
HWT2430	24"D x 30"W x 24"-34"H.	891.00	311.85	302.94	271.76	258.39	249.48	237.01	3
HWT2436	24"D x 36"W x 24"-34"H.	897.00	313.95	304.98	273.59	260.13	251.16	238.60	3
HWT2442	24"D x 42"W x 24"-34"H.	981.00	343.35	333.54	299.21	284.49	274.68	260.95	3
HWT2448	24"D x 48"W x 24"-34"H.	1053.00	368.55	358.02	321.17	305.37	294.84	280.10	3
HWT2460	24"D x 60"W x 24"-34"H.	1184.00	414.40	402.56	361.12	343.36	331.52	314.94	3
HWT2472	24"D x 72"W x 24"-34"H.	1320.00	462.00	448.80	402.60	382.80	369.60	351.12	4
HWT2484	24"D x 84"W x 24"-34"H.	1449.00	507.15	492.66	441.95	420.21	405.72	385.43	4
HWT52448	24" x 48" x 48" x 24" x 24"-34"H.	1655.00	579.25	562.70	504.78	479.95	463.40	440.23	4
HWT3030	30"D x 30"W x 24"-34"H.	891.00	311.85	302.94	271.76	258.39	249.48	237.01	3
HWT3036	30"D x 36"W x 24"-34"H.	924.00	323.40	314.16	281.82	267.96	258.72	245.78	3
HWT3042	30"D x 42"W x 24"-34"H.	996.00	348.60	338.64	303.78	288.84	278.88	264.94	3
HWT3048	30"D x 48"W x 24"-34"H.	1069.00	374.15	363.46	326.05	310.01	299.32	284.35	3
HWT3060	30"D x 60"W x 24"-34"H.	1205.00	421.75	409.70	367.53	349.45	337.40	320.53	3
HWT3072	30"D x 72"W x 24"-34"H.	1351.00	472.85	459.34	412.06	391.79	378.28	359.37	4
HWT3084	30"D x 84"W x 24"-34"H.	1469.00	514.15	499.46	448.05	426.01	411.32	390.75	4
HWT53048	30" x 48" x 48" x 30" x 24"-34"H.	1654.00	578.90	562.36	504.47	479.66	463.12	439.96	4
Optional Accessories									
ZBH	Backpack hanger.	21.00	7.35	7.14	6.41	6.09	5.88	5.59	2

356.00

704.00

124.60

246.40

121.04

239.36

108.58

214.72

103.24

204.16

99.68

197.12

94.70

187.26

1

2









#### **HOW TO ORDER:**

CPUCADDY

FTTCPU

- Top, banding and frame finish colors are listed on pages viii-ix.
- To order, specify the model number, top, banding and frame finish color codes (e.g., HWT2430-MPL385BRN38-GRY02).

Mobile CPU holder. 19%X"Lx 10¾"W x 10%"H.

A cable lock is included with each unit to secure the CPU holder to a table leg. Supports a computer that is between 3" and 8" wide.

Adjustable CPU holder, 121/4"L x 11/2"W x 16"H.

The CPU holder can be positioned on the inside or the outside of a table leg and can support a computer that is between 2½" to 8½" wide.

<b>TABLES</b>									SOLD IN F	ULL CARTONS	S ONLY
				List Price	(Tailgate Net Price)						
	Quick	Classroom		F.O.B.	\$0-	\$1,001-	\$4,001-	\$15,001-	\$40,001-	\$100,001-	No. of Ctns.
Model No.	Ship	Basics	Description	Warehouse	\$1,000	\$4,000	\$15,000	\$40,000	\$100,000	\$250,000	Per Unit

#### MT SERIES MOBILE TABLES

Tubular steel frame, 29" table height. Tops are available with a ¾" thick particleboard-core high-pressure laminate work surface with ¾" profile T-mold edge banding. Optional configurations include surfaces with a urethane-based Sure Edge® finish. Nylon-base self-leveling glides. In the folded position, tables rest on four 3" swivel casters. The tables open and close in one operation. A safety device is built into the folding mechanism to help prevent pinching when tables are opened. A secondary safety release mechanism is incorporated to complete the opening of tables. The center hinge operates vertically in order to self clean and minimize trapping of food. Metal surfaces are available chromed or with a powder coat finish.

Service Life Recommendation: In order to extend the torque life of MT Series tables with torsion bars, Virco recommends that customers store their tables in an upright position when not in use. When cleaning Virco mobile tables, Virco recommends that their high-pressure laminate surfaces be wiped down as needed with a damp cloth or sponge and mild detergent or soap; this recommendation also applies to plastic stool seats, and to metal surfaces with a chrome or powder coat finish.

IMPORTANT: Never use a power washer to clean Virco mobile tables. Tables are intended for indoor use.

Warranty Note: MT Series tables are covered by Virco's 10-year warranty; however, torsion bars used on these tables are covered by a 5-year warranty. Virco recommends that torsion bars be inspected for torque strength frequently.



	strength frequently.													
	MT48R		48" round, T-mold edge banding.	1940.00	679.00	659.60	591.70	562.60	543.20	516.04	1			
	МТ600СТ	pg. 2	60" octagon, T-mold edge banding.	1991.00	696.85	676.94	607.26	577.39	557.48	529.61	1			
i.	MT60R	pg. 2	60" round, T-mold edge banding.	2067.00	723.45	702.78	630.44	599.43	578.76	549.82	1			
	MT72R	pg. 2	72" round, T-mold edge banding.	2354.00	823.90	800.36	717.97	682.66	659.12	626.16	1			
6	МТ3096		30"W x 96"L, T-mold edge banding.	2468.00	863.80	839.12	752.74	715.72	691.04	656.49	1			
	МТ30144	pg. 2	30"Wx 144"L, T-mold edge banding.	2730.00	955.50	928.20	832.65	791.70	764.40	726.18	1			
	0.1				•	•			•					

**Optional Configurations** - Available with a 6 - 8 weeks lead time unless stated otherwise.

Sure Edge Finish - Add "AE" to model no. (e.g., MT48RAE).

Add 15% to the base model no. See How to Order for more info.

- Top, banding and frame finish colors are listed on pages viii-ix.
- To order, specify the model number, top, banding and frame finish color codes (e.g., MT48R-GRY091BLK01-CHRM).
- Sure Edge Finish Option: Add 15% to the base model no. (Example: If the model MT48R list price is \$365.00, then the price for model MT48RAE with the Sure Edge Finish will be \$420.00 (rounded to the nearest dollar).

<b>TABLES</b>									SOLD IN F	FULL CARTONS	S ONLY	
				List Price	Price (Tailgate Net Price)							
	Quick	Classroom		F.O.B.	\$0-	\$1,001-	\$4,001-	\$15,001-	\$40,001-	\$100,001-	No. of Ctns.	
Model No.	Ship	Basics	Description	Warehouse	\$1,000	\$4,000	\$15,000	\$40,000	\$100,000	\$250,000	Per Unit	

#### MTB SERIES MOBILE BENCH TABLES

Tubular steel frame, heavy-duty mobile folding bench tables have an automatic locking feature, as well as a safety clearance between table sections to help protect hands during opening. The tables also have a torsion bar for ease of operation, and are free-standing when closed. Tops and benches are available with a "" thick particleboard-core high-pressure laminate work surface with "" profile T-mold banding. Optional configurations include surfaces with a urethane-based Sure Edge\* finish. In the folded position, tables rest on four 3\%" swivel casters. Middle legs have a 1" rubber crutch tip. The table automatically locks in the open and closed positions. The center hinge operates vertically in order to self clean and minimize trapping of food. The top support apron is available with a powder coat finish. The undercarriage is available fully chromed or with an optional powder coat finish.

Optional Edge Finish: Virco's custom Sure Edge Finish is offered as an option for table tops and benches. The Sure Edge Finish consists of a urethane-based protectant that is bonded chemically to the substrate of the top or benches. The tamper-resistant Sure Edge Finish, applied with an innovative anti-bacterial process for enhanced cleanliness and hygiene, functions as an effective moisture barrier, which seals the substrate of a top or bench between its high-pressure laminate surface and backing sheet. The Sure Edge Finish has no gaps or seams, preventing food particles from lodging in table-top or bench-top edges. Service Life Recommendation: In order to extend the torque life of MTB Series tables with torsion bars, Virco recommends that customers store their tables in an upright position when not in use. When cleaning Virco mobile tables, Virco recommends that their high-pressure laminate surfaces be wiped down as needed with a damp cloth or sponge and mild detergent or soap; this recommendation also applies to plastic stool seats, and to metal surfaces with a chrome or powder coat finish.

IMPORTANT: Never use a power washer to clean Virco mobile tables. Tables are intended for indoor use. Warranty Note: MTB Series tables are covered by Virco's 10-year warranty; however, torsion bars used on these tables are covered by a 5-year warranty. Virco recommends that torsion bars be inspected for torque strength frequently.

#### **MOBILE RECTANGLE BENCH TABLES** MTB15278 Open Dimensions: 96"L x 53"W. 4104.00 1436.40 1395.36 1251.72 1190.16 1149.12 1091.66 1 Closed Dimensions: 585/6"H x 271/2"D x 53"W. Seats 8, laminate top with T-mold banding. MTB152710 Open Dimensions: 120"L x 53"W. 4187.00 1465.45 1423.58 1277.04 1214.23 1172.36 1113.74 1 Closed Dimensions: 721/2"H x 291/2"D x 53"W. pg. 28 Seats 12, laminate top with T-mold banding. MTB152712 Open Dimensions: 144"L x 53"W. 4392.00 1537.20 1493.28 1339.56 1273.68 1229.76 1168.27 1 . Closed Dimensions: 82"H x 29½"D x 53"W. pg. 28 Seats 12-16, laminate top with T-mold banding. MTR17298 Open Dimensions: 96"Lx 53"W 1436 40 1395 36 1251 72 1190 16 1149 12 4104 00 1091 66 1 Closed Dimensions: 60% "H x 34% "D x 53"W. pg. 28 Seats 8, laminate top with T-mold banding. MTB172910 Open Dimensions: 120"L x 53"W. 4187.00 1465.45 1423.58 1277.04 1214.23 1172.36 1113.74 1 Closed Dimensions: 721/4"H x 3615/6"D x 53"W. pg. 28 Seats 12, laminate top with T-mold banding. 1537.20 1339.56 1 MTB172912 Open Dimensions: 144"L x 53"W. 4392.00 1493.28 1273.68 1229.76 1168.27 Closed Dimensions: 82% "H x 34% "D x 53"W. pg. 11 pg. 28 Seats 12-16, laminate top with T-mold banding. Optional Configurations - Available with a 6 - 8 weeks lead time unless stated otherwise. Sure Edge Finish - Add "AEB" to model no. (e.g., MTB17298AEB). Add 15% to the base model no. See How to Order for more info. **MOBILE OVAL BENCH TABLES** MTBO15275 Open Dimensions: 821/4"L x 761/4"W. 1617.00 1339.80 1 4620.00 1570.80 1409.10 1293.60 1228.92 Closed Dimensions: 50%"H x 35%"D x 761/4"W Seats 8-12, laminate top with T-mold banding. MTB017295 Open Dimensions: 821/8"L x 761/4"W. 4620.00 1617.00 1570.80 1409.10 1339.80 1293.60 1228.92 1 Closed Dimensions: 52½"H x 35%"D x 76¼"W. pg. 28 Seats 8-12, laminate top with T-mold banding. **Optional Configurations** - Available with a 6 - 8 weeks lead time unless stated otherwise. Sure Edge Finish - Add "AE" to model no. (e.g., MTBO17295AEB). Add 15% to the base model no. See How to Order for more info. ADA COMPLIANT RECTANGULAR STOOL TABLES MTB19318W Seat Height: 19"; Table Height: 31"; 4200.00 1470.00 1428.00 1281.00 1218.00 1176.00 1117.20 1 Top Size: 30"W x 102"L Seats 8, laminate top with T-mold banding. This table provides wheelchair access for two wheelchair users MTB193110W Seat Height: 19"; Table Height: 31"; 4305.00 1506.75 1463.70 1313.03 1248.45 1205.40 1145.13 1 Top Size: 30"W x 126"L Seats 10, laminate top with T-mold banding. This table provides wheelchair access for two wheelchair users. MTB193112W Seat Height: 19"; Table Height: 31"; 4410.00 1543.50 1499.40 1345.05 1278.90 1234.80 1173.06 1 Top Size: 30"W x 148"L Seats 12, laminate top with T-mold banding. This table provides wheelchair access for two wheelchair users

# Sure Edge Finish - Add "AEB" to model no. (e.g., MTB19318WAEB). **HOW TO ORDER:**

Top, banding and frame finish colors are listed on pages viii-ix.

Optional Configurations - Available with a 6 - 8 weeks lead time unless stated otherwise.

- To order, specify the model number, laminate, and frame finish color codes (e.g., MTB152712-GRY091BLK01-CHRM).
- Sure Edge Finish Option: Add 15% to the base model no. (Example: If the model MTB17298 list price is \$365.00, then the price for model MTB17298AEB with the Sure Edge Finish will be \$420.00 (rounded to the nearest dollar).



Add 15% to the base model no. See How to Order for more info.

1	TABLES									SOLD IN F	FULL CARTONS	S ONLY
Г					List Price			(Tailgate I	Net Price)			
		Quick	Classroom		F.O.B.	\$0-	\$1,001-	\$4,001-	\$15,001-	\$40,001-	\$100,001-	No. of Ctns.
M	odel No.	Ship	Basics	Description	Warehouse	\$1,000	\$4,000	\$15,000	\$40,000	\$100,000	\$250,000	Per Unit

#### MTS SERIES MOBILE STOOL TABLES

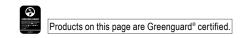
Tubular steel frame, heavy-duty mobile folding stool tables have an automatic locking feature, as well as a safety clearance between table sections to help protect hands during opening. The tables also have a torsion bar for ease of operation, and are free-standing when closed. Tops are available with a ¾" thick particleboard-core high-pressure laminate work surface with ¾" profile T-mold edge banding. Optional configurations include surfaces with a urethane-based Sure Edge® finish. Each seat has its own direct-to-floor load-bearing column and provides its own support without the need of cross members running between seats. Each seat has its own place to enter and exit. Round stool tops are 13" in diameter, injection-molded from a high-impact ABS material. In the folded position, tables rest on four 3½" swivel casters. Middle legs have a 1" rubber crutch tip. The table automatically locks in the open and closed positions. The center hinge operates vertically in order to self clean and minimize trapping of food. The top support apron is available with a powder coat finish. The undercarriage is available fully chromed or with an optional powder coat finish.

Optional Edge Finish: Virco's custom Sure Edge Finish is offered as an option for table tops. The Sure Edge Finish consists of a urethane-based protectant that is bonded chemically to the substrate of the top. The tamper-resistant Sure Edge Finish, applied with an innovative anti-bacterial process for enhanced cleanliness and hygiene, functions as an effective moisture barrier, which seals the substrate of a top between its high-pressure laminate surface and backing sheet. The Sure Edge Finish has no gaps or seams, preventing food particles from lodging in table-top edges. Models with a Sure Edge top

Service Life Recommendation: In order to extend the torque life of MTS Series tables with torsion bars, Virco recommends that customers store their tables in an upright position when not in use. When

cleaning Virco mobile table applies to plastic stool seats IMPORTANT: Never use a p	s, Virco recom s, and to meta ower washer tables are cou	nmends tha Il surfaces v to clean Vii	the torque life of with Series tables with torsion but their high-pressure laminate surfaces be wipe with a chrome or powder coat finish. co mobile tables. Tables are intended for indoo rcc's 10-year warranty; however, torsion bars usu	d down as need r use.	led with a dan	np cloth or spo	nge and mild	detergent or s	soap; this reco	mmendation	also
MOBILE ELLIPSE STOO	L TABLES										
MTSE15271012			Seat Height: 15", Table Height: 27"; Top Size: 45" x 119½" 12 stools, laminate top with T-mold banding.	4725.00	1653.75	1606.50	1441.13	1370.25	1323.00	1256.85	4
MTSE17291012			Seat Height: 17", Table Height: 29"; Top Size: 45" x 119½" 12 stools, laminate top with T-mold banding.	4725.00	1653.75	1606.50	1441.13	1370.25	1323.00	1256.85	4
Optional Configuration	<b>ons</b> - Availab	le with a 6	- 8 weeks lead time unless stated otherwise.								
Sure Edge Finish - Add "AE" to	o model no. (e.	g., MTSE152	271012AE).	Add 15% to ti	he base model	no. See How to	Order for more	e info.			
MOBILE RECTANGULA	R STOOL TA	BLES			,						
MTS15271216		<b>√</b> pg. 28	Open Dimensions: 144"L x 58"W. Closed Dimensions: 82%"H x 38%;"D x 58"W. 16 stools, laminate top with T-mold banding.	4436.00	1552.60	1508.24	1352.98	1286.44	1242.08	1179.98	
MTS17291012		<b>√</b> pg. 28	Open Dimensions: 120"L x 58"W. Closed Dimensions: 72%,"H x 41%"D x 58"W. 12 stools, laminate top with T-mold banding.	4187.00	1465.45	1423.58	1277.04	1214.23	1172.36	1113.74	4
MTS17291212	<b>√</b> pg. 11	<b>√</b> pg. 28	Open Dimensions: 144"L x 58"W. Closed Dimensions: 82"H x 38"%"D x 58"W. 12 stools, laminate top with T-mold banding.	4392.00	1537.20	1493.28	1339.56	1273.68	1229.76	1168.27	4
Optional Configuration	<b>ons</b> - Availab	le with a 6	- 8 weeks lead time unless stated otherwise.								
Sure Edge Finish - Add "AE" to	o model no. (e.	g., MTS172	91012AE).	Add 15% to ti	he base model	no. See How to	Order for more	e info.			
MOBILE OVAL STOOL	TABLES										
MTSO152758			Open Dimensions: 82"L x 77%"W. Closed Dimensions: 50%"H x 44"D x 77%"W. 8 stools, laminate top with T-mold banding.	4162.00	1456.70	1415.08	1269.41	1206.98	1165.36	1107.09	4
MTSO172958		<b>√</b> pg. 28	Open Dimensions: 82"Lx 77%"W. Closed Dimensions: 52%"H x 44"D x 77%"W. 8 stools, laminate top with T-mold banding.	4162.00	1456.70	1415.08	1269.41	1206.98	1165.36	1107.09	4
Optional Configuration	<b>ons</b> - Availab	le with a 6	- 8 weeks lead time unless stated otherwise.								
Sure Edge Finish - Add "AE" to	model no. (e.g	g., MTSO152	2758AE).	Add 15% to ti	he base model	no. See How to	Order for more	e info.			
ADA COMPLIANT OVA	L STOOL TA	BLES									
MTS0193156W			Seat Height: 19", Table Height: 31"; Top Size: 60" diameter Open Dimensions: 82"L x 77%"W. Closed Dimensions: 54"H x 44"D x 77%"W. 6 stools, laminate top with T-mold banding. This table provides wheelchair access for two wheelchair users.	3742.00	1309.70	1272.28	1141.31	1085.18	1047.76	995.37	
Optional Configuration	ons - Availab	le with a 6	- 8 weeks lead time unless stated otherwise.			,				,	_
Sure Edge Finish - Add "AE" to	model no. (e.g	g., MTSO193	3156WAE).	Add 15% to ti	he base model	no. See How to	Order for more	e info.			

MTS Series Mobile Stool Tables continued on page 108.



<b>TABLES</b>									SOLD IN F	FULL CARTONS	S ONLY
				List Price			(Tailgate I	Net Price)			
	Quick	Classroom		F.O.B.	\$0-	\$1,001-	\$4,001-	\$15,001-	\$40,001-	\$100,001-	No. of Ctns.
Model No.	Ship	Basics	Description	Warehouse	\$1,000	\$4,000	\$15,000	\$40,000	\$100,000	\$250,000	Per Unit

# 704

# MTS SERIES MOBILE STOOL TABLES continued

ADA COMPLIANT RECTANG	ULAR STOOL TABLES								
MTS193188W	Seat Height: 19"; Table Height: 31"; Top Size: 30"Wx 102"L 8 stools, laminate top with T-mold banding. This table provides wheelchair access for two wheelchair users.	4200.00	1470.00	1428.00	1281.00	1218.00	1176.00	1117.20	3
MTS19311012W	Seat Height: 19"; Table Height: 31"; Top Size: 30"W x 126"L 10 stools, laminate top with T-mold banding. This table provides wheelchair access for two wheelchair users.	4305.00	1506.75	1463.70	1313.03	1248.45	1205.40	1145.13	4
MTS19311212W	Seat Height: 19"; Table Height: 31"; Top Size: 30"W x 148"L 12 stools, laminate top with T-mold banding. This table provides wheelchair access for two wheelchair users.	4410.00	1543.50	1499.40	1345.05	1278.90	1234.80	1173.06	4

**Optional Configurations** - Available with a 6 - 8 weeks lead time unless stated otherwise.

Sure Edge Finish - Add "AE" to model no. (e.g., MTS193188WAE).

Add 15% to the base model no. See How to Order for more info.

#### **HOW TO ORDER:**

- Plastic, top, banding and frame finish colors and color codes are listed on pages viii-ix.
- To order, specify the model number, stool, top, banding and frame finish color codes (e.g., MTS15271216-BLU51-GRY091BLK01-CHRM).
- Sure Edge Finish Option: Add 15% to the base model no. (Example: If the model MTSE15271012 list price is \$365.00, then the price for model MTSE15271012AE with the Sure Edge Finish will be \$420.00 (rounded to the nearest dollar).

#### MTC SERIES CONVERTIBLE BENCH TABLES

Tubular steel frame. This mobile bench and table unit changes quickly and easily from a table and bench configuration to a bench with a full backrest. When used as a table and bench, the unit features a bench height of 15" and a top height of 27", or a bench height of 17" and a top height of 29". Benches and tops are available with a 3/4" thick particleboard-core high-pressure laminate work surface with 3/4" profile T-mold edge banding. Optional configurations include surfaces with a urethane-based Sure Edge® finish. The bench measures 96"Lx 12"W; and the top measures 96"Lx 15"W.

Table and bench height adjustment are made by a telescoping foot tube assembly secured to the table frame. Two adjustment positions are provided: one achieves a 15" bench height and a 29" top height. The base frame is mounted on four 4" swivel casters, two with locks. The apron, frame and links are powder coated. The foot tube assembly are chrome-nlated

Optional Edge Finish: Virco's custom Sure Edge Finish is offered as an option for table tops and benches. The Sure Edge Finish consists of a urethane-based protectant that is bonded chemically to the substrate of the top or benches. The tamper-resistant Sure Edge Finish, applied with an innovative anti-bacterial process for enhanced cleanliness and hygiene, functions as an effective moisture barrier, which seals the substrate of a top or bench between its high-pressure laminate surface and backing sheet. The Sure Edge Finish has no gaps or seams, preventing food particles from lodging in table-top or bench-top edges. Models with a Sure Edge top finish include the letters AE. Models with a Sure Edge Finish for tops and benches include the letters AEB.

Optional Ganging Device: An optional ganging device consists of a lock plate, locking pin spring-loaded assembly and a docking plate. To engage the ganging device when two table tops are placed back to back, the keyed locking pins can be inserted into the docking plate, locking the two tables together at each end. Models with ganging device include the letter G.

Service Life Recommendation: In order to extend the torque life of MTC Series tables with torsion bars, Virco recommends that customers store their tables in an upright position when not in use. When cleaning Virco mobile tables, Virco recommends that their high-pressure laminate surfaces be wiped down as needed with a damp cloth or sponge and mild detergent or soap; this recommendation also applies to plastic stool seats, and to metal surfaces with a chrome or powder coat finish.

IMPORTANT: Never use a power washer to clean Virco mobile tables. Tables are intended for indoor use.

Warranty Note: MTC Series tables are covered by Virco's 10-year warranty; however, torsion bars used on these tables are covered by a 5-year warranty. Virco recommends that torsion bars be inspected for torque strength frequently.



MTC8	/	1	Laminate top with T-mold edge banding.	2237.00	782.95	760.58	682.29	648.73	626.36	595.04	1
	pg. 12	pg. 28									
Optional Configuration	<b>S</b> - Availab	le with a 6 -	8 weeks lead time unless stated otherwise.								
Ganging Device - Add "G" to mod	del no. (e.g.,	MTC8G).		22.00	7.70	7.48	6.71	6.38	6.16	5.85	
Sure Edge Finish - Add "AEB" to n	nodel no. (e	.g., MTC8AE	EB).	Add 15% to th	he base model i	no. See How to	Order for more	info.			

- Top, banding and frame finish colors are listed on pages viii-ix.
- To order, specify the model number, top, banding and frame finish color codes (e.g., MTC8-GRY091BLK01-BLK01).
- Sure Edge Finish Option: Add 15% to the base model no. (Example: If the model MTC8 list price is \$365.00, then the price for model MTC8AEB with the Sure Edge Finish will be \$420.00 (rounded to the nearest dollar).

TABLES									SOLD IN F	ULL CARTONS	S ONLY
				List Price			(Tailgate I	Net Price)			Units
	Quick	Classroom		F.O.B.	\$0-	\$1,001-	\$4,001-	\$15,001-	\$40,001-	\$100,001-	Per
Model No.	Ship	Basics	Description	Warehouse	\$1,000	\$4,000	\$15,000	\$40,000	\$100,000	\$250,000	Ctn.

#### **6000 SERIES FOLDING TABLES**

Tubular steel legs. Models are available with a ¾" particleboard-core top with a fused-on melamine surface and ¾" profile T-mold edge banding.

The folding mechanism includes a gravity-fed safety lock. Because the safety lock is permanently attached, a formed tab on the lock arm permits the hinge to fold in only one direction. Spring clips are formed from tempered steel to accept the cross brace of the leg unit. Each spring clip is housed in an injection-molded polyethylene shell to help protect hands from sharp edges. Each table has two spring clips. Patented steel aprons consist of four machine formed steel segments with no exposed sharp edges. The outer edge is rolled to form a strong and smooth flange. Apron ends are inserted into patented corner supports formed of injection-molded polyethylene which completely enclose the ends of the steel aprons. A high-impact stacking bumper attaches to the outer edge of the corner support to facilitate stacking. Metal surfaces are available with a powder coat finish.

		•										/
	601860	<b>✓</b> pg. 10	<b>√</b> pg. 29	18"W x 60"L x 29"H.	322.00	112.70	109.48	98.21	93.38	90.16	85.65	1
	601872	<b>√</b> pg. 10	<b>√</b> pg. 29	18"W x 72"L x 29"H.	335.00	117.25	113.90	102.18	97.15	93.80	89.11	1
	601896	<b>√</b> pg. 10	<b>√</b> pg. 29	18"W x 96"L x 29"H.	368.00	128.80	125.12	112.24	106.72	103.04	97.89	1
W	602448			24"W x 48"L x 29"H.	322.00	112.70	109.48	98.21	93.38	90.16	85.65	1
A	602460		<b>√</b> pg. 29	24"W x 60"L x 29"H.	335.00	117.25	113.90	102.18	97.15	93.80	89.11	1
	602472		<b>√</b> pg. 29	24"W x 72"L x 29"H.	350.00	122.50	119.00	106.75	101.50	98.00	93.10	1
	602496		<b>√</b> pg. 29	24"W x 96"L x 29"H.	380.00	133.00	129.20	115.90	110.20	106.40	101.08	1
	603060	<b>√</b> pg. 10	<b>√</b> pg. 29	30"W x 60"L x 29"H.	362.00	126.70	123.08	110.41	104.98	101.36	96.29	1
5	603072	<b>√</b> pg. 10	<b>√</b> pg. 29	30"W x 72"L x 29"H.	377.00	131.95	128.18	114.99	109.33	105.56	100.28	1
	603096		<b>√</b> pg. 29	30"W x 96"L x 29"H.	410.00	143.50	139.40	125.05	118.90	114.80	109.06	1
5	603672			36"W x 72"L x 29"H.	426.00	149.10	144.84	129.93	123.54	119.28	113.32	1
1	603696			36"W x 96"L x 29"H.	459.00	160.65	156.06	140.00	133.11	128.52	122.09	1
	6060R	<b>√</b> pg. 10	<b>√</b> pg. 29	60" round x 29"H.	646.00	226.10	219.64	197.03	187.34	180.88	171.84	1

#### **HOW TO ORDER:**

- Top, banding and frame finish color codes are listed below.
- To order, specify the model number, top, banding and frame finish color codes (e.g., 601872-GRY091BLK01-BLK01).
- NOTE: Standard laminated thermofused melamine top colors are Fusion Maple (MPL385), Grey Nebula (GRY091), Medium Oak (OAK084) and Walnut (WAL078). Additional high-pressure
  laminated finishes may be available for an additional charge, and may require an extended lead-time. Please contact your local Virco Sales Representative for more information.

Laminate Top/Edge Banding/Frame Finish Colors: Fusion Maple/Char Black/Char Black-MPL385BLK01-BLK01 Grey Nebula/Char Black/Char Black-GRY091BLK01-BLK01 Medium Oak/Char Black/Char Black-OAK084BLK01-BLK01 Walnut/Char Black/Char Black-WAL078BLK01-BLK01

TABLES									SOLD IN F	ULL CARTONS	ONLY
				List Price			(Tailgate	Net Price)			Units
	Quick	Classroom		F.O.B.	\$0-	\$1,001-	\$4,001-	\$15,001-	\$40,001-	\$100,001-	Per
Model No.	Ship	Basics	Description	Warehouse	\$1,000	\$4,000	\$15,000	\$40,000	\$100,000	\$250,000	Ctn.

# **CORE-A-GATOR® SERIES FOLDING TABLES**

Tubular steel legs. Lightweight folding table with a patented design featuring an ABS plastic top with an innovative three-piece construction. Extruded aluminum U-channels along each edge for added strength. Corners reinforced with four high-impact molded ABS corner protectors. Tables have edge molding around the complete perimeter of the top to serve as an edge protector. Tables have apron bumpers at each corner to protect the top surface during storage. Dual link folding mechanism consists of four steel links that form the folding mechanism. Two links are riveted to the leg assembly and the other two to a mounting bracket on the underside of the table. The two pairs of links provide lateral support when the table is in use and also allow the legs to fold into a closed position. The folding mechanism has an automatic positive locking rod that engages the two pairs of links. The locking mechanism automatically engages when the table is upright. The legs have fitted plastic glides. Metal surfaces are available with a powder cost finish.

	• • • •		, , , ,	, ,							
	611872	1	18"W x 72"L x 29"H.	980.00	343.00	333.20	298.90	284.20	274.40	260.68	1
_		pg. 29									
	611896		18"W x 96"L x 29"H.	1045.00	365.75	355.30	318.73	303.05	292.60	277.97	1
1	612472		24"W x 72"L x 29"H.	1045.00	365.75	355.30	318.73	303.05	292.60	277.97	1
	612496		24"W x 96"L x 29"H.	1116.00	390.60	379.44	340.38	323.64	312.48	296.86	1
	613060	<b>√</b> pg. 29	30"W x 60"L x 29"H.	1045.00	365.75	355.30	318.73	303.05	292.60	277.97	1
1	613072	<b>√</b> pg. 29	30"Wx 72"Lx 29"H.	1074.00	375.90	365.16	327.57	311.46	300.72	285.68	1
	613096	<b>√</b> pg. 29	30"W x 96"L x 29"H.	1145.00	400.75	389.30	349.23	332.05	320.60	304.57	1
-	613672	<b>√</b> pg. 29	36"W x 72"L x 29"H.	1145.00	400.75	389.30	349.23	332.05	320.60	304.57	1
	613696	<b>√</b> pg. 29	36"W x 96"L x 29"H.	1246.00	436.10	423.64	380.03	361.34	348.88	331.44	1
	6160R	<b>√</b> pg. 29	60" round x 29"H.	1418.00	496.30	482.12	432.49	411.22	397.04	377.19	1
	6166R		66" round x 29"H.	1559.00	545.65	530.06	475.50	452.11	436.52	414.69	1
	6172R	<b>√</b> pg. 29	72" round x 29"H.	1668.00	583.80	567.12	508.74	483.72	467.04	443.69	1
	6160HR		60" half-round x 21"-30"H.	1363.00	477.05	463.42	415.72	395.27	381.64	362.56	1
-	6172HR		72" half-round x 21"-30"H.	1588.00	555.80	539.92	484.34	460.52	444.64	422.41	1
	613060CR		30"W x 60"L crescent x 29"H.	1304.00	456.40	443.36	397.72	378.16	365.12	346.86	1
	613672CR		36"W x 72"L crescent x 29"H.	1361.00	476.35	462.74	415.11	394.69	381.08	362.03	1
4	UOW TO ODDED		·								

# **HOW TO ORDER:**

- Top, banding and frame finish color codes are listed below.
- To order, specify the model number, top, banding and frame finish color codes (e.g., 611896-GRY55GLD93-GLD93).

<u>Plastic Top/Edge Banding Colors:</u> Greystone (Regular Stipple Top Only)/El Dorado Bronze-GRY55GLD93 Oyster (Smooth Top Only)/El Dorado Bronze-WHT15GLD93

Frame Finish Color: El Dorado Bronze-GLD93

# **62000 SERIES FOLDING TABLES**

Tubular steel legs. Models are available with a 3" thick plywood-core high-pressure laminate top with 3" profile T-mold edge banding. The folding mechanism locks into position with a gravity-fed safety lock.

Because the safety lock is permanently attached, a formed tab on the lock arm permits the hinge to fold in only one direction. Spring clips are formed from tempered steel to accept the cross brace of the leg unit.

Each spring clip is housed in an injection-molded polyethylene shell to help protect hands from sharp edges. Each table has two spring clips.

Patented steel aprons consists of four machine formed steel segments with no exposed sharp edges. The outer edge is rolled to form a strong and smooth flange. Apron ends are inserted into patented corner supports formed of injection-molded polyethylene which completely enclose the ends of the steel aprons. A high-impact stacking bumper attaches to the outer edge of the corner support to facilitate stacking. Metal surfaces are available with a powder coat finish.

621872	18"W x 72"L x 29"H.	496.00	173.60	168.64	151.28	143.84	138.88	131.94	1
621896	18"W x 96"L x 29"H.	532.00	186.20	180.88	162.26	154.28	148.96	141.51	1
623072	30"W x 72"L x 29"H.	547.00	191.45	185.98	166.84	158.63	153.16	145.50	1
623096	30"W x 96"L x 29"H.	583.00	204.05	198.22	177.82	169.07	163.24	155.08	1
623672	36"W x 72"L x 29"H.	596.00	208.60	202.64	181.78	172.84	166.88	158.54	1
623696	36"W x 96"L x 29"H.	633.00	221.55	215.22	193.07	183.57	177.24	168.38	1
6260R	60" round x 29"H.	834.00	291.90	283.56	254.37	241.86	233.52	221.84	1

#### **HOW TO ORDER:**

- Top, banding and frame finish color codes are pages viii-ix.
- To order, specify the model number, top, and frame finish color codes (e.g., 623072-WAL078BLK01-BLK01).



<b>TABLES</b>									SOLD IN F	FULL CARTONS	S ONLY
				List Price			(Tailgate I	Net Price)			Units
	Quick	Classroom		F.O.B.	\$0-	\$1,001-	\$4,001-	\$15,001-	\$40,001-	\$100,001-	Per
Model No.	Ship	Basics	Description	Warehouse	\$1,000	\$4,000	\$15,000	\$40,000	\$100,000	\$250,000	Ctn.

# **7900 SERIES TABLES**

Tubular steel frame. Models are available with a %" plywood-core high-pressure laminate work surface with beveled and lacquer-sealed edges. Tables 60" and longer, have corner supports formed of injection molded polyethylene that completely encloses the ends of the steel aprons. The corner supports fit over the steel aprons.

Legs adjust table height 22" to 30" in one-inch increments. Adjustable steel-base glides. The upper legs are available with a powder coat finish. The lower legs are chrome	med.
---	------



792448		24"W x 48"L x 22"-30"H.	601.00	210.35	204.34	183.31	174.29	168.28	159.87	2
793060		30"W x 60"L x 22"-30"H.	783.00	274.05	266.22	238.82	227.07	219.24	208.28	2
793072		30"W x 72"L x 22"-30"H.	908.00	317.80	308.72	276.94	263.32	254.24	241.53	1
793672		36"W x 72"L x 22"-30"H.	1007.00	352.45	342.38	307.14	292.03	281.96	267.86	1



- Top and frame finish colors are listed on pages viii-ix.
   To order, specify the model number, top, and frame finish color codes (e.g., 792448-GRY091BLK01-BLK01).

CAFE TABLE	SAN	ID SI	EATING						SOLD IN F	FULL CARTONS	S ONLY
				List Price			(Tailgate	Net Price)			
	Quick	Classroom		F.O.B.	\$0-	\$1,001-	\$4,001-	\$15,001-	\$40,001-	\$100,001-	No. of Ctns.
Model No.	Ship	Basics	Description	Warehouse	\$1,000	\$4,000	\$15,000	\$40,000	\$100,000	\$250,000	Per Unit

CAFÉ TABLE TOPS  Models are available with an 11/8" thick	k particleboard-core high-pressure laminate work surfa	ace with 1½" profile T-mold e	dge banding.						
U2424	24"W x 24"L.	135.00	47.25	45.90	41.18	39.15	37.80	35.91	1
U2430	24"W x 30"L.	171.00	59.85	58.14	52.16	49.59	47.88	45.49	1
U3030	30"W x 30"L.	198.00	69.30	67.32	60.39	57.42	55.44	52.67	1
U3042	30"W x 42"L.	247.00	86.45	83.98	75.34	71.63	69.16	65.70	1
U3048	30"W x 48"L.	260.00	91.00	88.40	79.30	75.40	72.80	69.16	1
U3636	36"W x 36"L.	250.00	87.50	85.00	76.25	72.50	70.00	66.50	1
U4242	42"W x 42"L.	317.00	110.95	107.78	96.69	91.93	88.76	84.32	1
U24R	24" round.	135.00	47.25	45.90	41.18	39.15	37.80	35.91	1
U30R	30" round.	198.00	69.30	67.32	60.39	57.42	55.44	52.67	1
U36R	36" round.	250.00	87.50	85.00	76.25	72.50	70.00	66.50	1
U42R	42" round.	317.00	110.95	107.78	96.69	91.93	88.76	84.32	1
U48R	48" round.	397.00	138.95	134.98	121.09	115.13	111.16	105.60	1

- Laminate and banding colors are listed on pages viii-ix.
   To order, specify the model number and the laminate and banding color codes (e.g., U3636-MPL385BRN38).

One-piece cast-iron base with a 3"	diameter column. Available with a powder coat finish. Black Wrinkle	inish.							
SERIES 638									
63817	17" base diameter, 30" top height. Accepts Virco table top models U24R and U2424.	181.00	63.35	61.54	55.21	52.49	50.68	48.15	2
63822	22" base diameter, 30" top height. Accepts Virco table top models U30R, U3030 and U36R.	224.00	78.40	76.16	68.32	64.96	62.72	59.58	2
63822SU	22" base diameter, 43" top height. Accepts Virco table top models U30R, U3030 and U36R.	311.00	108.85	105.74	94.86	90.19	87.08	82.73	2
SERIES 668									
66822	22" base spread, 29" top height. Accepts Virco table top models U24R, U2424 and U30R.	159.00	55.65	54.06	48.50	46.11	44.52	42.29	2
66833	33" base spread, 29" top height. Accepts Virco table top models U36R, U3636 and U42R.	212.00	74.20	72.08	64.66	61.48	59.36	56.39	
66833SU	33" base spread, 42" top height. Accepts Virco table top models U36R, U3636 and U42R.	299.00	104.65	101.66	91.20	86.71	83.72	79.53	2
6682230	22" x 30" base spread, 27%" top height. Accepts Virco table top models U24R, U2424, U2430 and U30R.	210.00	73.50	71.40	64.05	60.90	58.80	55.86	2
SERIES 669									
66920	20" base spread, 29" top height. Accepts Virco table top models U2430, U3030, U3042 and U3048. Free-standing tables require two bases.	122.00	42.70	41.48	37.21	35.38	34.16	32.45	2

- Bases are available in Black-BLK03.
   To order, specify the model number and BLK03 (e.g., 63822-BLK03).

CAFE TABL	ES AN	ID SI	EATING						SOLD IN F	FULL CARTONS	S ONLY
				List Price			(Tailgate I	Net Price)			Units
	Quick	Classroom		F.O.B.	\$0-	\$1,001-	\$4,001-	\$15,001-	\$40,001-	\$100,001-	Per
Model No.	Ship	Basics	Description	Warehouse	\$1,000	\$4,000	\$15,000	\$40,000	\$100,000	\$250,000	Ctn.

# STEEL CAFÉ TABLE BASES

3" diameter tubular steel column, x- shaped die-cast aluminum feet and 2" diameter nylon glides. Four adjustable glides which are made of nylon plastic. All metal components are available chromed.

#### **SERIES 664**

66422		22" base spread, 27%" top height. Accepts Virco table top models U24R, U2424 and U30R.	368.00	128.80	125.12	112.24	106.72	103.04	97.89	1
66433		33" base spread, 27%" top height. Accepts Virco table top models U36R, U3636, U42R, U4242 and U48R.	413.00	144.55	140.42	125.97	119.77	115.64	109.86	1

### **HOW TO ORDER:**

- Bases are available Chromed.
- To order, specify the model number and CHRM (e.g., 66433-CHRM).

### **LUNADA® SERIES CAFÉ TABLE BASES**

3" diameter tubular steel column, 3" diameter ABS glides, x-shaped die-cast aluminum feet. Comes standard with a Graphite color glide. An optional glide kit is available for use with Lunada table bases. Each kit contains four adjustable 3" diameter glides which are made of ABS plastic in the colors of Black, Cucumber, Navy, Purple Iris, Red, Sky Blue, Squash or Wine only. All metal components are available with a powder coat. Optional configurations include a chrome base finish.

#### 29" TOP HEIGHT

Z7 IOI IILIOIII										
66129		29" base spread. Accepts Virco table top models U30R, U3030, U36R and U3636.	549.00	192.15	186.66	167.45	159.21	153.72	146.03	1
66133		33" base spread. Accepts Virco table top models U36R, U3636 and U42R.	622.00	217.70	211.48	189.71	180.38	174.16	165.45	1
66140		40" base spread. Accepts Virco table top models U42R, U4242 and U48R.	826.00	289.10	280.84	251.93	239.54	231.28	219.72	1
66222		22" base spread. Accepts Virco table top models U2430, U3030, U3042 and U3048.	343.00	120.05	116.62	104.62	99.47	96.04	91.24	1
66229		29" base spread. Accepts Virco table top models U3042 and U3048.	354.00	123.90	120.36	107.97	102.66	99.12	94.16	1
		- 8 weeks lead time unless stated otherwise.	Γ	ı	T	ī	T	I	Γ	
		1" to model no. (e.g., 66129CHRM).	40.00	14.00	13.60	12.20	11.60	11.20	10.64	<u> </u>
	ase spread) Add "CHRM" to	model no. (e.g., 66222CHRM).	40.00	14.00	13.60	12.20	11.60	11.20	10.64	
36" TOP HEIGHT						·				
6613336		33" base spread. Accepts Virco table top models C36R, C36SL, C36SO, C42R, C42SL, C42SO, U36R, U3636 and U42R.	622.00	217.70	211.48	189.71	180.38	174.16	165.45	1
6614036		40" base spread. Accepts Virco table top models C42R, C42SL, C42SQ, C48R, C48SL, C48SQ, U42R, U4242 and U48R.	759.00	265.65	258.06	231.50	220.11	212.52	201.89	1
41" TOP HEIGHT										
6613341		33" base spread. Accepts Virco table top models C36R, C36SL, C36SO, C42R, C42SL, C42SQ, U36R, U3636 and U42R.	644.00	225.40	218.96	196.42	186.76	180.32	171.30	1
6614041		40" base spread. Accepts Virco table top models C42R, C42SL, C42SO, C48R, C48SL, C48SO, U42R, U4242 and U48R.	759.00	265.65	258.06	231.50	220.11	212.52	201.89	1
Optional Configura	<b>tions</b> - Available with a 6	- 8 weeks lead time unless stated otherwise.								
Chrome base - (33", 40" ba	ase spread) Add "CHRM" to	model no. (e.g., 6613341CHRM).	40.00	14.00	13.60	12.20	11.60	11.20	10.64	
Optional Accessorie	es									
Optional glide kit (4). Spec	ify model no. 66GLD.		33.00	11.55	11.22	10.07	9.57	9.24	8.78	1

# **HOW TO ORDER:**

- Frame finish colors are listed on pages viii-ix.
- To order, specify the model number and frame finish color (e.g., 66133-GRY02).

CAFE TAI	BLES AN	ID SI	EATING						SOLDINE	FULL CARTONS	S ONLY
				List Price			(Tailgate	Net Price)			Units
	Quick	Classroom		F.O.B.	\$0-	\$1,001-	\$4,001-	\$15,001-	\$40,001-	\$100,001-	Per
Model No.	Ship	Basics	Description	Warehouse	\$1,000	\$4,000	\$15,000	\$40,000	\$100,000	\$250,000	Ctn.

# CIVITAS™ SERIES CAFÉ TABLE TOPS

Models are available in a selection of round, square and squircle table tops. Tops have a 3/4" plywood-core high-pressure laminate construction with beveled and lacquer-sealed edges. Tops are standard with a reverse bevel edge profile (no reveal, bevel down).

Optional configurations include the following:

• ½" reveal, bevel down edge profile.

• 1" reveal, bevel up edge profile.

# Reverse Bevel Edge Profile (No Reveal, Bevel Down).

C36R		36" round, no reveal, bevel down.	683.00	239.05	232.22	208.32	198.07	191.24	181.68	1
C36SL		36" squircle, no reveal, bevel down.	683.00	239.05	232.22	208.32	198.07	191.24	181.68	1
C36SQ		36" square, no reveal, bevel down.	683.00	239.05	232.22	208.32	198.07	191.24	181.68	1
C42R		42" round, no reveal, bevel down.	751.00	262.85	255.34	229.06	217.79	210.28	199.77	1
C42SL		42" squircle, no reveal, bevel down.	751.00	262.85	255.34	229.06	217.79	210.28	199.77	1
C42SQ		42" square, no reveal, bevel down.	751.00	262.85	255.34	229.06	217.79	210.28	199.77	1
C48R		48" round, no reveal, bevel down.	854.00	298.90	290.36	260.47	247.66	239.12	227.16	1
C48SL		48" squircle, no reveal, bevel down.	854.00	298.90	290.36	260.47	247.66	239.12	227.16	1
C48SQ		48" square, no reveal, bevel down.	854.00	298.90	290.36	260.47	247.66	239.12	227.16	1
C60R		60" round, no reveal, bevel down.	1049.00	367.15	356.66	319.95	304.21	293.72	279.03	1
C60SL		60" squircle, no reveal, bevel down.	1049.00	367.15	356.66	319.95	304.21	293.72	279.03	1
C60SQ		60" square, no reveal, bevel down.	1049.00	367.15	356.66	319.95	304.21	293.72	279.03	1
Optional Configuration	<b>1S</b> - Available with a 6	- 8 weeks lead time unless stated otherwise.								
½" Reveal, Bevel Down Edge Pro	file (36")-Add "T1" to r	nodel no. (e.g., C36RT1).	28.00	9.80	9.52	8.54	8.12	7.84	7.45	
½" Reveal, Bevel Down Edge Pro	ofile (42") - Add "T1" to r	model no. (e.g., C42RT1).	36.00	12.60	12.24	10.98	10.44	10.08	9.58	
½" Reveal, Bevel Down Edge Pro	ofile (48") - Add "T1" to i	model no. (e.g., C48SQT1).	40.00	14.00	13.60	12.20	11.60	11.20	10.64	
½" Reveal, Bevel Down Edge Pro	file (60") - Add "T1" to r	model no. (e.g., C60SLT1).	50.00	17.50	17.00	15.25	14.50	14.00	13.30	
1" Reveal, Bevel Up Edge Profile	(36") - Add "T2" to mod	del no. (e.g., C36RT2).	28.00	9.80	9.52	8.54	8.12	7.84	7.45	
1" Reveal, Bevel Up Edge Profile	Reveal, Bevel Up Edge Profile (42")- Add "T2" to model no. (e.g., C42RT2).				12.24	10.98	10.44	10.08	9.58	
1" Reveal, Bevel Up Edge Profile	" Reveal, Bevel Up Edge Profile (48") - Add "T2" to model no. (e.g., C48SQT2).				13.60	12.20	11.60	11.20	10.64	
1" Reveal, Bevel Up Edge Profile	(60") - Add "T2" to mod	del no. (e.g., C60SLT2).	50.00	17.50	17.00	15.25	14.50	14.00	13.30	

# **HOW TO ORDER:**

- Laminate and stain finish colors are listed on pages viii-ix.
  To order, specify the model number, laminate and stain finish colors (e.g., C36R-MHG682-RED81).

CAFE TABL	ES AN	ID SI	EATING						SOLD IN F	FULL CARTONS	S ONLY
				List Price			(Tailgate I	Net Price)			
	Quick	Classroom		F.O.B.	\$0-	\$1,001-	\$4,001-	\$15,001-	\$40,001-	\$100,001-	No. of Ctns.
Model No.	Ship	Basics	Description	Warehouse	\$1,000	\$4,000	\$15,000	\$40,000	\$100,000	\$250,000	Per Unit

# CIVITAS™ SERIES FOUR-LEG CAFÉ TABLE BASES

Four curved tubular steel legs. Available in 30", 36" and 41" top heights. Each leg has an adjustable nylon-base glide and a polypropylene glide sleeve. All metal components are available with a powder coat. Optional steel-base and felt-base glides. Optional configurations include a chrome base finish and twin-wheel, two-locking and two non-locking casters.



oparation and a second a second and a second a second and	optional comigarations include a ciriome base imish and twi		9						
CF30	30" top height. Accepts Virco table top models C36R, C36SL, C36SO, C42R, C42SL, C42SO, C48R, C48SL, C48SO, CU36R, CU3636, CU42R, CU4242 and CU48R. Powder coat finish.	443.00	155.05	150.62	135.12	128.47	124.04	117.84	1
CF36	36" top height. Accepts Virco table top models C36R, C36SL, C36SO, C42R, C42SL, C42SO, C48R, C48SL, C48SO, CU36R, CU3636, CU42R, CU4242 and CU48R. Powder coat finish.	504.00	176.40	171.36	153.72	146.16	141.12	134.06	1
CF41R36	41" top height. Accepts Virco table top models C36R, C36SL, C36SQ, CU36R and CU3636. Powder coat finish; footring is Chrome only.	582.00	203.70	197.88	177.51	168.78	162.96	154.81	2
CF41R42	41" top height. Accepts Virco table top models C42R, C42SL, C42SO, CU42R and CU4242. Legs have a powder coat finish; footring is Chrome only.	643.00	225.05	218.62	196.12	186.47	180.04	171.04	2
Optional Configurations - Avail	able with a 6 - 8 weeks lead time unless stated otherwise.								
Casters - Add "C" to model no. (e.g., CF30	C).	50.00	17.50	17.00	15.25	14.50	14.00	13.30	
Chrome Legs - Add "CHRM" to model no.	(e.g., CF36CHRM).	90.00	31.50	30.60	27.45	26.10	25.20	23.94	

### **HOW TO ORDER:**

- · Frame finish colors are listed on pages viii-ix.
- To order, specify the model number (e.g., CF30-GRY02).
- Glide Options:
- Felt-Base Glides Add "FG" to model no. (e.g. CF30FG)
- Steel-Base Glides Add "SG" to model no. (e.g. CF30SG)

# CIVITAS™ SERIES TULIP CAFÉ TABLE BASES

Tulip-shaped tubular steel 4-leg base. Available in 30", 36" and 41" top heights. The units have four plugs which are made of butyrate plastic. The units have four injection molded end caps with inserts made of ABS plastic. Four adjustable nylon-base glides.

All metal components are available with a powder coat. Optional configurations include chromed finish.

CT30		36\%" base spread, 30" top height. Accepts Virco top models C36R, C36SL, C36SQ, C42R, C42SL, C42SQ, U36R, U3636, U42R and U4242. Powder coat finish.	379.00	132.65	128.86	115.60	109.91	106.12	100.81	1
CT36		36%" base spread, 36" top height. Accepts Virco top models C36R, C36SL, C36SQ, C42R, C42SL, C42SQ, U36R, U3636, U42R and U4242. Powder coat finish.	386.00	135.10	131.24	117.73	111.94	108.08	102.68	1
CT41		36%" base spread, 41" top height. Accepts Virco top models C36R, C36SL, C36SQ, C42R, C42SL, C42SQ, U36R, U3636, U42R and U4242. Powder coat finish.	395.00	138.25	134.30	120.48	114.55	110.60	105.07	1
Ontional Configuration	nc Available with a 4	Quanta land time unless stated atherusis								



			codeminan								
Optional Configuration	ptional Configurations - Available with a 6 - 8 weeks lead time unless stated otherwise.										
Chrome Legs (30" height)- Add	"CHRM" to	model no. (e	e.g., CT30CHRM).	40.00	14.00	13.60	12.20	11.60	11.20	10.64	
Chrome Legs (36" height)- Add	hrome Legs (36" height)- Add "CHRM" to model no. (e.g., CT36CHRM).					13.60	12.20	11.60	11.20	10.64	
Chrome Legs (41" height)- Add	nrome Legs (41" height)- Add "CHRM" to model no. (e.g., CT41CHRM).					13.60	12.20	11.60	11.20	10.64	

# **HOW TO ORDER:**

- Frame finish colors are listed on pages viii-ix.
- To order, specify the model number (e.g., CF30-GRY02).
- Glide Options:
- Felt-Base Glides Add "FG" to model no. (e.g. CF30FG)
- Steel-Base Glides Add "SG" to model no. (e.g. CF30SG)

#### **CAFE TABLES AND SEATING** List Price (Tailgate Net Price) Quick Classmon F.O.B. Per \$0-\$1,001 \$4 001-\$15,001 \$40,001 \$100 001-Model No Ship Basics Description Warehouse Ctn. \$100,000

# ANALOGY™ SERIES - 4-Leg Stools with Civitas Frame

Tubular steel frame, one-piece molded polypropylene shell, nylon-base swivel glides. Available in 25" and 30" seat heights. Optional steel-base and felt-base glides are available. NOTE: For standard and optional glides, glide sleeves are available only in Virco's Graphite color. Metal surfaces are available chromed or with a powder coat finish.

CA25EL		25" seat height, extra large Analogy shell.	197.00	68.95	66.98	60.09	57.13	55.16	52.40	2
CA30EL		30" seat height, extra large Analogy shell.	209.00	73.15	71.06	63.75	60.61	58.52	55.59	2

#### **HOW TO ORDER:**

- Plastic and frame finish colors and color codes are listed on pages viii-ix.
- To order stools, specify the model number, plastic seat and frame finish color codes (e.g., CA25EL-BLU40-CHRM).
- Glide Options:
- Felt-Base Glides Add "FG" to model no. (e.g. CA25ELFG)
- Steel-Base Glides Add "SG" to model no. (e.g. CA25ELSG)

# CIVITAS™ PLYWOOD SERIES - 4-Leg Stack Chairs and Stools with Civitas Frame

Tubular steel frame, two-piece plywood seat and back, nylon-base swivel glides. Available in 18", 25" and 30" seat heights. Optional steel-base and felt-base glides are available. NOTE: For standard and optional glides, glide sleeves are available only in Virco's Graphite color.

Optional configurations include twin-wheel, locking swivel casters. Metal surfaces are available chromed or with a powder coat finish.

CW18			18" seat height, plywood seat and back.	834.00	291.90	283.56	254.37	241.86	233.52	221.84	1
CW25			25" seat height, plywood seat and back.	924.00	323.40	314.16	281.82	267.96	258.72	245.78	1
CW30			30" seat height, plywood seat and back.	974.00	340.90	331.16	297.07	282.46	272.72	259.08	1
Optional Configurations - Available with a 6 - 8 weeks lead time unless stated otherwise.											
Casters - Add "C" to model no. (e.g., CW18C). (Only available on the 18" seat height)			50.00	17.50	17.00	15.25	14.50	14.00	13.30		

#### **HOW TO ORDER:**

- Wood stains and frame finish colors and color codes are listed on pages viii-ix.
- To order chairs and stools, specify the model number, wood stain and frame finish color codes (e.g., CW18-RED19-CHRM).
- Felt-Base Glides Add "FG" to model no. (e.g. CW18FG)
- Steel-Base Glides Add "SG" to model no. (e.g. CW18SG)

### SAGE™ SERIES - 4-Leg Stools with Civitas Frame

Tubular steel frame, one-piece molded polypropylene shell, nylon-base swivel glides. Available in 25" and 30" seat heights. Optional configurations include seat pads and a flame retardant additive. The flame retardant additive has been tested and meet the acceptance criteria of California TB-133. Compliance with 527 CMR, Section 29 requires regulated seating (including molded seating) to meet the flammability test criteria of California TB-133. Optional steel-base and felt-base glides are available. NOTE: For standard and optional glides, glide sleeves are available only in Virco's Graphite color. Metal surfaces are available chromed or with a powder coat finish.



CS25			25" seat height.	349.00	122.15	118.66	106.45	101.21	97.72	92.83	2
CS30			30" seat height.	370.00	129.50	125.80	112.85	107.30	103.60	98.42	2
Optional Configurations - Available with a 6 - 8 weeks lead time unless stated otherwise.											
Padded Seat - Add "P" to model no. (e.g., CS25P).				60.00	21.00	20.40	18.30	17.40	16.80	15.96	
Flame Retardant Additive - Add "FR" to model no. (e.g., CS30FR) (Min. order -100).			50.00	17.50	17.00	15.25	14.50	14.00	13.30		

# **HOW TO ORDER:**

- Plastic and frame finish colors and color codes are listed on pages viii-ix.
- To order stools, specify the model number, plastic seat and frame finish color codes (e.g., CS25-BLU40-CHRM).
- Glide Options:
- Felt-Base Glides Add "FG" to model no. (e.g. CS25FG)
- Steel-Base Glides Add "SG" to model no. (e.g. CS25SG)











CAFE TABLE	CAFE TABLES AND SEATING SOLD IN FULL CARTONS ONLY										
				List Price	(Tailgate Net Price)						Units
	Quick	Classroom		F.O.B.	\$0-	\$1,001-	\$4,001-	\$15,001-	\$40,001-	\$100,001-	Per
Model No.	Ship	Basics	Description	Warehouse	\$1,000	\$4,000	\$15,000	\$40,000	\$100,000	\$250,000	Ctn.

# **ZUMA® SERIES - 4-Leg Stools with Civitas Frame**

Tubular steel frame, one-piece molded polypropylene shell, nylon-base swivel glides. Available in 25" and 30" seat heights. NOTE: For standard and optional glides, glide sleeves are available only in Virco's Graphite color. Optional configurations include a flame retardant additive. The flame retardant additive has been tested and meet the acceptance criteria of California TB-133. Compliance with 527 CMR, Section 29 requires regulated seating (including molded seating) to meet the flammability test criteria of California TB-133. Metal surfaces are available chromed or with a powder coat finish.

1	ĺ	1	
ľ	7	7	٦
	T	-	

Optional Configuration	<b>IS</b> - Availab	le with a 6 -	8 weeks lead time unless stated otherwise.								
CZ30			30" seat height.	313.00	109.55	106.42	95.47	90.77	87.64	83.26	2
CZ25			25" seat height.	256.00	89.60	87.04	78.08	74.24	71.68	68.10	2

Flame Retardant Additive - Add "FR" to model no. (e.g., CZ25FR) (Min. order -100).	50.00	17.50	17.00	15.25	14.50	14.00	13.30	
--	-------	-------	-------	-------	-------	-------	-------	--

#### **HOW TO ORDER:**

- Plastic and frame finish colors and color codes are listed on pages viii-ix.
- To order stools, specify the model number, plastic seat and frame finish color codes (e.g., CZ25-BLU40-CHRM).
- Glide Options:
- Felt-Base Glides Add "FG" to model no. (e.g. CZ30FG)
- Steel-Base Glides Add "SG" to model no. (e.g. CZ30SG)

# **ZUMAfrd SERIES - 4-Leg Chairs and Stools with Civitas Frame**

Tubular steel frame, two-piece hard plastic seat and back, nylon-base swivel glides. Available in 18", 25" and 30" seat heights. Optional steel-base and felt-base glides are available. NOTE: For standard and optional glides, glide sleeves are available only in Virco's Graphite color.

Optional configurations include twin-wheel, locking swivel casters. Metal surfaces are available chromed or with a powder coat finish.



CZ18FRW			18" seat height.	205.00	71.75	69.70	62.53	59.45	57.40	54.53	1
CZ25FRW			25" seat height.	313.00	109.55	106.42	95.47	90.77	87.64	83.26	1
CZ30FRW			30" seat height.	370.00	129.50	125.80	112.85	107.30	103.60	98.42	1
Optional Configurations - Available with a 6 - 8 weeks lead time unless stated otherwise.											
Casters - Add "C" to model no. (e.g., CZ18FRWC). (Only available on the 18" seat height)				50.00	17.50	17.00	15.25	14.50	14.00	13.30	

#### **HOW TO ORDER:**

- Plastic and frame finish colors and color codes are listed on pages viii-ix.
- To order chairs and stools, specify the model number, plastic seat and frame finish color codes (e.g., CZ18FRW-GRN12-CHRM).
- Glide Options:
- Felt-Base Glides Add "FG" to model no. (e.g. CZ30FRWFG)
- Steel-Base Glides Add "SG" to model no. (e.g. CZ30FRWSG)

<b>LIBRARY FU</b>	LIBRARY FURNITURE & EQUIPMENT SOLD IN FULL CARTONS ONLY										
				List Price	(Tailgate Net Price)						
	Quick	Classroom		F.O.B.	\$0-	\$1,001-	\$4,001-	\$15,001-	\$40,001-	\$100,001-	No. of Ctns.
Model No.	Ship	Basics	Description	Warehouse	\$1,000	\$4,000	\$15,000	\$40,000	\$100,000	\$250,000	Per Unit

#### **PLATEAU® LIBRARY & TECHNOLOGY TABLES**

Models are available with 26", 27" and 29" top heights. Models are available with an 1½" thick particleboard-core high-pressure laminate work surface with 1½" profile T-mold edge banding. A keel is attached where applicable and finished with molded plastic end caps. Legs are constructed of an aluminum die-cast connector, a leg tube, an aluminum die-cast glide insert, and a PVC extruded wire chase assembled to form a sturdy, decorative leg with wire management provisions. An adjustable ABS plastic glide with a 1" range enables table leveling; models ending in C2 have two legs with twin-wheel locking soft casters and two legs with adjustable glides; models ending in C have legs with twin-wheel locking soft casters.

Options: (1) 4-pack of 2"" twin-wheel locking soft casters (model PTLCASTER). (2) Wire management modesty panels (model PTMODPNL5 for 60"L tables; model PTMODPNL6 for 72"L tables). (3) Power/data module (model TPTP3). (4) Electrical power strip/surge protector (model T762ELECT). (5) 4-channel wire chase (model PTROUGH). (6) Wire management tray (model PTRAY). (7) Wire management strap (Model PTSTRAP). (8) 12" x 24" keyboard mouse tray (model TKBMT24). (9) Mini power/data port (model TUPD); (10) Mini power/data port for hard-wiring (model TUPDHW).

The keel and lear accombly have a power data port of the product of

	The keel and leg assembly have a powder coat finish.		, ., p.	, , , , , ,	3,					
<sub>ר</sub>	PT303029	30"W x 30"L x 29"H.	1344.00	470.40	456.96	409.92	389.76	376.32	357.50	2
Ц	PT303039	30"W x 30"L x 39"H.	1355.00	474.25	460.70	413.28	392.95	379.40	360.43	3
	PT306029	30"W x 60"L x 29"H.	1449.00	507.15	492.66	441.95	420.21	405.72	385.43	2
	PT306039	30"W x 60"L x 39"H.	1460.00	511.00	496.40	445.30	423.40	408.80	388.36	3
_	PT308429	30"W x 84"L x 29"H.	1554.00	543.90	528.36	473.97	450.66	435.12	413.36	2
-"	PT308439	30"W x 84"L x 39"H.	1565.00	547.75	532.10	477.33	453.85	438.20	416.29	3
	PT369029	36"W x 90"L x 29"H.	2576.00	901.60	875.84	785.68	747.04	721.28	685.22	3
'n	PT369029C2	36"W x 90"L x 29"H, 2 casters.	2628.00	919.80	893.52	801.54	762.12	735.84	699.05	3
	PT369029C2GR1	36"W x 90"L x 29"H, 1 grommet, 2 casters.	2657.00	929.95	903.38	810.39	770.53	743.96	706.76	4
	PT369029C2GR2	36"W x 90"L x 29"H, 2 grommets, 2 casters.	2685.00	939.75	912.90	818.93	778.65	751.80	714.21	4
	PT369029C2GR3	36"W x 90"L x 29"H, 3 grommets, 2 casters.	2713.00	949.55	922.42	827.47	786.77	759.64	721.66	5
	PT369029GR1	36"W x 90"L x 29"H, 1 grommet.	2604.00	911.40	885.36	794.22	755.16	729.12	692.66	4
	PT369029GR2	36"W x 90"L x 29"H, 2 grommets.	2632.00	921.20	894.88	802.76	763.28	736.96	700.11	4
	PT369029GR3	36"W x 90"L x 29"H, 3 grommets.	2661.00	931.35	904.74	811.61	771.69	745.08	707.83	5
	PT489629	48"W x 96"L x 29"H.	2835.00	992.25	963.90	864.68	822.15	793.80	754.11	3
-	PT489629GR1	48"W x 96"L x 29"H, 1 grommet.	2863.00	1002.05	973.42	873.22	830.27	801.64	761.56	4
1	PT489629GR2	48"W x 96"L x 29"H, 2 grommets.	2892.00	1012.20	983.28	882.06	838.68	809.76	769.27	4
	PT489629GR3	48"W x 96"L x 29"H, 3 grommets.	2920.00	1022.00	992.80	890.60	846.80	817.60	776.72	5
	PTTRAP8429	37"W x 84"L x 29"H, trapezoid.	2429.00	850.15	825.86	740.85	704.41	680.12	646.11	5
-	PTTRAP8429S	37"W x 84"L x 29"H, trapezoid, PTSHELF46 shelf.	3556.00	1244.60	1209.04	1084.58	1031.24	995.68	945.90	8
П	PTTRAP9629	42"W x 96"L x 29"H, trapezoid.	2697.00	943.95	916.98	822.59	782.13	755.16	717.40	5
	PTTRAP9629S	42"W x 96"L x 29"H, trapezoid, PTSHELF46 shelf.	3825.00	1338.75	1300.50	1166.63	1109.25	1071.00	1017.45	8
7	PTHEX8429	74"W x 84"L x 29"H (two PTTRAP8429 ganged).	4309.00	1508.15	1465.06	1314.25	1249.61	1206.52	1146.19	8
1	PTHEX8429S	74"W x 84"L x 29"H (two PTTRAP8429S ganged).	6464.00	2262.40	2197.76	1971.52	1874.56	1809.92	1719.42	13
	PTHEX9629	84"W x 96"L x 29"H (two PTTRAP9629 ganged).	4876.00	1706.60	1657.84	1487.18	1414.04	1365.28	1297.02	8
	PTHEX9629S	84"W x 96"L x 29"H (two PTTRAP9629S ganged).	7031.00	2460.85	2390.54	2144.46	2038.99	1968.68	1870.25	13
_	PTSHELF46	Shelf, top shelf with adjustable column, 21"L x 46"W.	1128.00	394.80	383.52	344.04	327.12	315.84	300.05	3
	PTHEXSHELF46	Shelf, 42"W x 46"L, (two PTSHELF46 shelves ganged)	2155.00	754.25	732.70	657.28	624.95	603.40	573.23	6
	Optional Accessories									
Þ	PTHVWC2	Wire-chase, 2' high-volume U-channel wire chase, top caps, and connecting sleeve.	215.00	75.25	73.10	65.58	62.35	60.20	57.19	1
	PTHVWC3	Wire-chase, 3' high-volume U-channel wire chase, top caps, and connecting sleeve.	242.00	84.70	82.28	73.81	70.18	67.76	64.37	1
	PTHVWCEND	End caps (2).	32.00	11.20	10.88	9.76	9.28	8.96	8.51	1
)	PTLCASTER	4-pack of 2%" twin-wheel locking soft casters.	53.00	18.55	18.02	16.17	15.37	14.84	14.10	1
	PTMODPNL5	Wire management modesty panels for 60"L tables. Char Black or Silver Mist.	709.00	248.15	241.06	216.25	205.61	198.52	188.59	1

<b>LIBRARY</b>	FURNIT	<b>TURE</b>	& EQUIPMENT						SOLD IN F	FULL CARTONS	S ONLY
				List Price	(Tailgate Net Price)						Units
	Quick	Classroom		F.O.B.	\$0-	\$1,001-	\$4,001-	\$15,001-	\$40,001-	\$100,001-	Per
Model No.	Ship	Basics	Description	Warehouse	\$1,000	\$4,000	\$15,000	\$40,000	\$100,000	\$250,000	Ctn.

			ψ1,000	<b>ψ1,000</b>	<b>\$10,000</b>	<b>Q 10,000</b>	ψ.00,000	Ψ <b>L</b> 00,000	
PLATEAU® LIBRARY &	TECHNOLOGY TABLES continued								
PTMODPNL6	Wire management modesty panels for 72"L tables.	814.00	284.90	276.76	248.27	236.06	227.92	216.52	1
	Char Black or Silver Mist.								ĺ
PTSTRAP	Wire management strap (4).	156.00	54.60	53.04	47.58	45.24	43.68	41.50	1
ТРТРЗ	Power/communication outlet.	459.00	160.65	156.06	140.00	133.11	128.52	122.09	1
T762ELECT	Electrical power strip/surge protector: 12' cord and 7 electrical outlets.	139.00	48.65	47.26	42.40	40.31	38.92	36.97	1
PTTRAY	Metal wire management tray.	184.00	64.40	62.56	56.12	53.36	51.52	48.94	1
PTTROUGH	4 channel wire chase.	187.00	65.45	63.58	57.04	54.23	52.36	49.74	1
ТКВМТ24	15"D x 24%"W keyboard mouse tray. Char Black.	379.00	132.65	128.86	115.60	109.91	106.12	100.81	1
ТКВМТ19	15"D x 19%"W keyboard mouse tray. Char Black.	277.00	96.95	94.18	84.49	80.33	77.56	73.68	1
TUP	Duplex MiniPort, power only, 2 15 Amp sim- plexes, 6' power cord. Available in Char Black (BLK01), Moonstone (GRY05) and Silver Mist (GRY02).	425.00	148.75	144.50	129.63	123.25	119.00	113.05	1
TUPD	Mini-power/data port, two electrical outlets, two data/communication outlets. Adobe, Char Black, Eclipse or Silver Mist.	362.00	126.70	123.08	110.41	104.98	101.36	96.29	1

- Laminate, banding and frame finish colors are listed on pages viii-ix.
   To order, specify the model number, top, banding and frame finish color codes (e.g., PT303039-MPL385BRN38-BLK01).

<b>LIBRARY FU</b>	RNI1	<b>TURE</b>	& EQUIPMENT						SOLD IN F	FULL CARTONS	S ONLY
				List Price	(Tailgate Net Price)						
	Quick	Classroom		F.O.B.	\$0-	\$1,001-	\$4,001-	\$15,001-	\$40,001-	\$100,001-	Per
Model No.	Ship	Basics	Description	Warehouse	\$1,000	\$4,000	\$15,000	\$40,000	\$100,000	\$250,000	Ctn.

LIBRARY TABLES										
LIB3060		60"L x 30"W x 29"H.	2430.00	642.86	642.86	600.00	600.00	557.14	557.14	1
LIB3660		60"Lx36"Wx29"H.	3621.00	694.28	694.28	648.00	648.00	601.71	601.71	1
LIB3672		72"L x 36"W x 29"H.	3102.00	814.28	814.28	760.00	760.00	705.71	705.71	1
LIB4848		48"Lx 48"Wx 29"H.	2874.00	677.14	677.14	632.00	632.00	586.86	586.86	1
LIB48RLO		48" round x 27"H.	2874.00	917.14	917.14	856.00	856.00	794.86	794.86	1
LIB48R		48" round x 29"H.	2874.00	917.14	917.14	856.00	856.00	794.86	794.86	1
LT3672		36"L x 72"W x 29"H.	3463.00	778.68	778.68	726.77	726.77	674.86	674.86	1
LT48R		48" round x 29"H.	4009.00	901.53	901.53	841.43	841.43	781.33	781.33	1
	Color: Natural Oak fin	ish with matching laminate.								

• To order, specify the model number and OAK083 (e.g., LIB48R-OAK083).



LIBRARY CHAIRS	LIBRARY CHAIRS												
LIBCH16			Wooden, 16" seat height	1045.00	222.86	222.86	208.00	208.00	193.14	193.14	1		
LIBCH18			Wooden, 18" seat height	1045.00	204.56	204.56	190.93	190.93	177.29	177.29	1		
Color: Natural Oak finish.													

# **HOW TO ORDER:**

 • To order, specify the model number and OAK083 (e.g., LIBCH16-OAK083).




LIBRARY STEP ST	TOOL									
LIBSTPSTL		Mobile two-step step stool. Heavy-duty step stool glides easily on retractable rubber casters. 16" diameter x 13½"H.  Soft, slip resistant pads on both steps. Wheels retract when stepped on.	448.00	156.80	152.32	136.64	129.92	125.44	119.17	4
	Color: Adol	be.								
110111 TO ODDED										

# **HOW TO ORDER:**

• To order step stool, specify the model number and BRN42 (e.g., LIBSTPSTL-BRN42).

LIBRARY SHELVING									
LSS371282	Starter, single-faced, 37"W x 12"D x 82"H, veneer top.	2642.00	611.91	611.91	571.12	571.12	530.32	530.32	1
LSA361282	Adder, single-faced, 36"W x 12"D x 82"H, veneer top.	1929.00	447.09	447.09	417.29	417.29	387.48	387.48	1
LS2S372442	Starter, double-faced, 37"W x 24"D x 42"H, veneer top.	2770.00	641.76	641.76	598.98	598.98	556.19	556.19	1
LS2A362442	Adder, double-faced, 36"W x 24"D x 42"H, veneer top.	2179.00	504.84	504.84	471.19	471.19	437.53	437.53	1
LPSS371282	Periodical, starter, single-faced, 37"W x 12"D x 82"H, veneer top.	4324.00	1001.90	1001.90	935.11	935.11	868.31	868.31	1
LPSA361282	Periodical, adder, single-faced, 36"W x 12"D x 82"H, veneer top.	3317.00	768.30	768.30	717.08	717.08	665.86	665.86	1



LIBRARY FU	JRNI'	<b>TURE</b>	& EQUIPMENT						SOLD IN F	FULL CARTONS	S ONLY
				List Price	(Tailgate Net Price)						
	Quick	Classroom		F.O.B.	\$0-	\$1,001-	\$4,001-	\$15,001-	\$40,001-	\$100,001-	No. of Ctns.
Model No.	Ship	Basics	Description	Warehouse	\$1,000	\$4,000	\$15,000	\$40,000	\$100,000	\$250,000	Per Unit

LIBRARY SHELVING	G continu	ıed									
LSB3682			Shelving back for LSS371282 and LSA361282, 351%"W x 81"H x 1%" thick.	536.00	105.12	105.12	98.11	98.11	91.10	91.10	1
LS2P3642			Double-faced shelving partition for LS2S372442 and LS2A362442, 351% "W x 41"H x 1/4" thick.	307.00	70.73	70.73	66.01	66.01	61.30	61.30	1
Color: Natural Oak finish.											

• To order, specify the model number and OAK083 (e.g., LSS371282-OAK083).

CIRCULATION DESI	K COMPONEN	TS										
LPDU39		Patron unit, 72"W x 30"D x 39"H.	7769.00	1893.00	1893.00	1766.80	1766.80	1640.60	1640.60	1		
LSU39		Open shelf unit, 36"W x 30"D x 39"H.	6485.00	1458.45	1458.45	1361.22	1361.22	1263.99	1263.99	1		
L9032		90° corner unit, open shelf, 33"W x 33"D x 32"H.	6202.00	1394.82	1394.82	1301.83	1301.83	1208.84	1208.84	1		
LEP39		Finished end panel, 39"H.	1831.00	412.02	412.02	384.55	384.55	357.08	357.08	1		
	Color: Natural Oak finish.											



# **HOW TO ORDER:**

• To order, specify the model number and OAK083 (e.g., LPDU39-OAK083).

	LIBRARY BOOK CA	RT										
ĺ	LBT33			Library book cart, 33"W x 17"D x 44"H.	3712.00	834.75	834.75	779.10	779.10	723.45	723.45	1
		Color: Nat	ural Oak fini	ish.								

# **HOW TO ORDER:**

• To order, specify the model number and OAK083 (e.g., LBT33-OAK083).



STEEL LIBRARY LIT	STEEL LIBRARY LITERATURE RACKS													
LIBLIT11			11 pockets, 4½"D x 36"H.	310.00	108.50	105.40	94.55	89.90	86.80	82.46	1			
LIBLIT23			23 pockets, 4½"D x 65½"H.	531.00	185.85	180.54	161.96	153.99	148.68	141.25	1			
Color: Tan.														

# **HOW TO ORDER:**

• To order, specify the model number and BRN11 (e.g., LIBLIT11-BRN11).



LITERATURE SORTE	R										
MAILCTR			Mail and literature sorter, counter top unit, metal frame with laminate top, 21 compartments.  Compartments: 11"W x 11%"D x 3"H. Overall: 33%"W x 111%"D x 29%"H.	1286.00	450.10	437.24	392.23	372.94	360.08	342.08	4
	Color: Oak to	op with Tan	enamel.								

# **HOW TO ORDER:**

• To order, specify the model number and OAK083-BRN11 (e.g., MAILCTR-OAK083-BRN11).

ART FURNIT	ART FURNITURE & EQUIPMENT SOLD IN FULL CARTONS ONLY												
				List Price	(Tailgate Net Price) Uni								
	Quick	Classroom		F.O.B.	\$0-	\$1,001-	\$4,001-	\$15,001-	\$40,001-	\$100,001-	Per		
Model No.	Ship	Basics	Description	Warehouse	\$1,000	\$4,000	\$15,000	\$40,000	\$100,000	\$250,000	Ctn.		













ART FURNITURE & EQU	IPMENT								
ARTDRY40	Art equipment, drying and storage rack, 26%"H x 20"Wx 32"L table-top rack has 16" x 20" shelves, four casters.	1063.00	372.05	361.42	324.22	308.27	297.64	282.76	1
ARTROLA	Art equipment, Rola-Rack™, 25"W x 38"L x 52%"H, holds up to eight large paper rolls, four casters. (Paper rolls not included)	2479.00	867.65	842.86	756.10	718.91	694.12	659.41	1
ART4260	Art table, 60"Wx 42"Dx 30"H, 1½" plastic laminate top, solid maple frame.	2271.00	794.85	772.14	692.66	658.59	635.88	604.09	1
ART4260ADJ	Art table, adjustable, 60"W x 42"D x 27-39"H, 1½" plastic laminate top, powder-coated legs with adjustable glides. Silver Mist legs; Grey Glace laminate top and banding.	4041.00	1195.74	1195.74	1119.82	1119.82	1043.90	1043.90	1
ART243636	Art table, drafting or graphic, 24"D x 36"L x 36"H, split laminated top, wood frame. Natural wood finish.	2427.00	733.32	733.32	686.76	686.76	640.20	640.20	1
ARTCART	Ware cart, 32"W x 24"D x 77"H, 9 shelf supports (Shelves sold separately.)	3174.00	1110.90	1079.16	968.07	920.46	888.72	844.28	1
ARTCARTSH	Twelve plywood shelves for ware cart.	642.00	224.70	218.28	195.81	186.18	179.76	170.77	1

<sup>•</sup> To order, specify the model number ART243636 (e.g., ART243636).

<b>EARLY CHILI</b>	DHO	OD F	<b>URNITURE &amp; EQUIP</b>	MENT	1				SOLD IN F	ULL CARTONS	S ONLY
				List Price			(Tailgate I	Net Price)			Units
	Quick	Classroom		F.O.B.	\$0-	\$1,001-	\$4,001-	\$15,001-	\$40,001-	\$100,001-	Per
Model No.	Ship	Basics	Description	Warehouse	\$1,000	\$4,000	\$15,000	\$40,000	\$100,000	\$250,000	Ctn.



	WOOD CHAIRS AN	D TABLES											
Ì	ECCH12*		Chair, hardwood, 12" seat height.	543.00	127.28	127.28	119.88	119.88	111.00	111.00	2		
	ECCH14*		Chair, hardwood, 14" seat height.	596.00	141.04	141.04	132.84	132.84	123.00	123.00	2		
1	ECT30RLO*		Table, hardwood, 30" round with 22" legs.	693.00	165.12	165.12	155.52	155.52	144.00	144.00	1		
	ECT2424L018*		Table, 24"W x 24"L with 18" legs.	504.00	119.54	119.54	112.59	112.59	104.25	104.25	1		
	ECT2424LO*		Table, 24" x 24" with 22" legs.	504.00	119.54	119.54	112.59	112.59	104.25	104.25	1		
		Color: Solid Birch.											

• To order, specify the model number and WOD622 (e.g., ECCH12-WOD622).



	WOOD ROCKERS											
1	ECROCK12			Juvenile rocker, 12" seat height.	486.00	126.25	126.25	117.84	117.84	109.42	109.42	1
r	ECROCK18			Rocking chair, wood, adult, 18" seat height.	1269.00	401.70	401.70	374.92	374.92	348.14	348.14	1
1		Natural O	ak.									

#### **HOW TO ORDER:**

• To order, specify the model number and OAK083 (e.g., ECROCK18-OAK083).





# **HOW TO ORDER:**

- To order ECBEAN, specify the model number and RED70 for Red, YLW47 for Squash, and BLU51 for Navy (e.g., ECBEAN-RED70).
- To order ECCF705, specify the model number (e.g., ECCF705).
   To order ECCOT, specify the model number and BLU51 (e.g., ECCOT-BLU51).



	TEACHING AND LEA	ARNING RUGS									
	RUG81113		Alpha rug, 6'9" x 9'5".	1470.00	514.50	499.80	448.35	426.30	411.60	391.02	1
	RUG99140		Alpha rug, 8'3" x 11'8".	2270.00	794.50	771.80	692.35	658.30	635.60	603.82	1
Δ	RUGBL100140		Blocks of fun rug, 8'4" x 11'8".	2270.00	794.50	771.80	692.35	658.30	635.60	603.82	1
A	RUGCA90144		Calendar rug, 8'4" x 13'4".	2355.00	824.25	800.70	718.28	682.95	659.40	626.43	1
	RUGDA100140		Discover America rug, 8'4" x 11'8".	2270.00	794.50	771.80	692.35	658.30	635.60	603.82	1

# **HOW TO ORDER:**

• To order, specify the model number (e.g., RUG99140).

<b>EARLY CHIL</b>	DH0	OD F	<b>URNITURE &amp; EQUIP</b>	MENT					SOLD IN F	FULL CARTONS	S ONLY
				List Price			(Tailgate I	Net Price)			
	Quick	Classroom		F.O.B.	\$0-	\$1,001-	\$4,001-	\$15,001-	\$40,001-	\$100,001-	No. of Ctns.
Model No.	Ship	Basics	Description	Warehouse	\$1,000	\$4,000	\$15,000	\$40,000	\$100,000	\$250,000	Per Unit

1994.00

404.00

562.00

982.00

483.32

96.32

130.72

228.76

483.32

96.32

130.72

228.76

455.22

90.72

123.12

215.46

455.22

90.72

123.12

215.46

421.50

84.00

114.00

199.50

421.50

84.00

114.00

199.50

1

1

1

1









# **HOW TO ORDER:**

**ART STATIONS** 

ARTCNTR\*

ARTDRY1\*

ECEASLE\*

EC3ESLMRK\*

• To order models with the Birch color, specify the model number and WOD622 (e.g., ARTCNTR-WOD622).

Art center, four angled hardboard surfaces,

double-sided, 48"H x 50"W x 16"D. Birch.

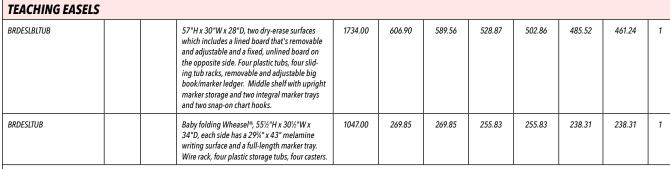
Art project drying rack, 24"W x 48"H x 3"D

Easel, double sided, adjustable height marker-

board, two storage trays, 24"H x 24"W. Maple

Easel, three-way, adjustable, 48"H x 22"W x





# **HOW TO ORDER:**

• To order, specify the model number (e.g., BRDESLBLTUB).













	BOOK DISPLAY STA	INDS									
- Aller	ECBKRAK5*		5 shelves in front with storage in back, 34"W x 11"D x 28"H.	789.00	188.34	188.34	177.39	177.39	164.25	164.25	1
	ECBKRAK5DF*		Double-sided, 4 shelves per side, 36"W x 16"D x 30"H.	1001.00	233.92	233.92	220.32	220.32	204.00	204.00	1
	ECBKRAK6BRD*		Double-sided, 30 book storage, markerboard on one side, 34"W x 25"D x 29½"H.	1331.00	318.20	318.20	299.70	299.70	277.50	277.50	1
	ECBKRAKDH		Hinged double-sided book display, 48"H x 49"W x 14"D, opens to 98"W.	3256.00	777.44	777.44	732.24	732.24	678.00	678.00	2
(7)	ECBROWSER*		Book browser, mobile, 8-section top with side easel, bottom storage, 24"H x 48"W x 24"D.	1574.00	375.82	375.82	353.97	353.97	327.75	327.75	1
	ECLCTRNWHT*		Book display stand, with storage and white markerboard, 28"H x 24"W x 15"D.	1170.00	279.50	279.50	263.25	263.25	243.75	243.75	1
è	LIBRARBOOKB		Deluxe book browser cart with tubs & display racks, 36"H x 41"W x 17"D.	1539.00	538.65	523.26	469.40	446.31	430.92	409.37	1
D- EL		Color: Solid Birch.									

#### **HOW TO ORDER:**

• To order models with the Birch color, specify the model number and WOD622 (e.g., ECBKRAK5-WOD622).

<b>EARLY CHILI</b>	DHO	OD F	<b>URNITURE &amp; EQUIP</b>	MENT					SOLD IN F	FULL CARTONS	SONLY
				List Price			(Tailgate I	Net Price)			Units
	Quick	Classroom		F.O.B.	\$0-	\$1,001-	\$4,001-	\$15,001-	\$40,001-	\$100,001-	Per
Model No.	Ship	Basics	Description	Warehouse	\$1,000	\$4,000	\$15,000	\$40,000	\$100,000	\$250,000	Ctn.

	STORAGE CABINET	S - Iote	Irays						1			_
	ECCUB2436TTC*			Storage unit, 10 clear trays, 36"H x 24"W x 15"D, heavy-duty casters. Tote tray size: 5"H x 8"W x 12"D. Birch; Clear tote trays.	1412.00	337.12	337.12	317.52	317.52	294.00	294.00	
0	ECCUB304829*			Storage unit, double-sided mobile storage with assorted trays, 30"H x 29"D x 48"W. Tote tray size: 5"H x 8"W x 12"D. Birch; Blue, Green, Red, Yellow and White tote trays.	2540.00	607.16	607.16	571.86	571.86	529.50	529.50	
	ECCUB3420S*			Storage unit, four-sided cubby spinner mobile storage with assorted trays, 34"H x 20½"D x 20½"W.	1955.00	466.98	466.98	439.83	439.83	407.25	407.25	
	ECCUB3648TT12*			Storage unit, 20 vertical slots, 12 tote trays, plywood back, 36"H x 48"W x 16"D, heavy-duty casters.	2540.00	606.30	606.30	571.05	571.05	528.75	528.75	
	ECCUB4836TT25*			Storage unit, with 25 assorted trays, 36"H x 15"D x 48"L, heavy-duty casters. Tote tray size: 5"H x 8"W x 12"D. Birch; Blue, Green, Red, Yellow and White tote trays.	2463.00	588.24	588.24	554.04	554.04	513.00	513.00	
	ECCUB4836TT30*			Storage unit, with 30 assorted trays, 36"H x 15"D x 54"L, heavy-duty casters. Tote tray size: 5"H x 8"W x 12"D. Birch; Blue, Green, Red, Yellow and White tote trays.	3041.00	724.98	724.98	682.83	682.83	632.25	632.25	
	ECSTORTTCL12*			Storage unit, see-all storage, 12 clear trays, 21"H x 33"W x 14"D.	846.00	201.24	201.24	189.54	189.54	175.50	175.50	Ī













						$\overline{}$
	STORAGE CABINETS	'S - Open				
	ECCUB244815*	Mobile single storage unit, 24"H x 15"D x 48"L, 1174.00 280.36 280.36 26 plywood back.	54.06 264.06	244.50	244.50	1
	ECCUB244818*	Storage unit, extra-deep storage, 24"H x 18"D x 1271.00 302.72 302.72 28 48"L, heavy duty casters.	85.12 285.12	264.00	264.00	1
7	ECCUB249615*	Folding storage cabinet, 24"H x 15"D x 48"L 2387.00 570.18 570.18 53 (folded).	37.03 537.03	497.25	497.25	1
	ECCUB304815*	Mobile single storage unit, 30"H x 15"D x 48"L, 1232.00 293.26 293.26 27 plywood back.	76.21 276.21	255.75	255.75	1
	ECCUB304818*	Mobile single storage unit, 30"H x 18"D x 48"L, 1317.00 314.76 314.76 29 plywood back.	96.46 296.46	274.50	274.50	1
0.0	ECCUB309615*	Storage unit, folding with casters, 30"H x 15"D x 2463.00 588.24 588.24 555 96"L (unfolded). 30"H x 15"D x 48"L (folded).	54.04 554.04	513.00	513.00	1
100	ECCUB364815*	Storage unit, single, mobile, plywood back,         1500.00         357.76         357.76         337.76         337.76         357.76         357.76         337.76         357.76	336.96	312.00	312.00	1
	ECCUB364818*	Mobile single storage unit, 36"H x 18"D x 48"L, 1586.00 377.54 377.54 35.	55.59 355.59	329.25	329.25	1
	ECCUB483615*	Bookshelf, multi-purpose, 36"W x 15"D x 48"H. 1135.00 275.20 275.20 25	59.20 259.20	240.00	240.00	1
	ECCUB484816*	Mobile single storage unit, 48"H x 16"D x 48"L. 2260.00 540.08 540.08 50	08.68 508.68	471.00	471.00	1
	ECSTORPUZ*	Puzzle rack, table top, 12 puzzle capacity, 15"H x 327.00 78.26 78.26 7.13%"W x 13%"D.	73.71 73.71	68.25	68.25	1
		Color: Birch.				

 $\bullet \ \ \textit{To order, specify the model number and WOD622 (e.g., ECCUB309615-WOD622)}.$ 

<b>EARLY CHILI</b>	DHO(	OD F	<b>URNITURE &amp; EQUIP</b>	MENT					SOLD IN F	ULL CARTONS	SONLY
				List Price			(Tailgate I	Net Price)			
	Quick	Classroom		F.O.B.	\$0-	\$1,001-	\$4,001-	\$15,001-	\$40,001-	\$100,001-	No. of Ctns.
Model No.	Ship	Basics	Description	Warehouse	\$1,000	\$4,000	\$15,000	\$40,000	\$100,000	\$250,000	Per Unit

STORAGE LOCKER	?S										
ECLOK3655*			Tot locker, 36"H x 54"W x 12"-16"D.	2020.00	482.46	482.46	454.41	454.41	420.75	420.75	1
ECLOK4848*			5-section locker, 48"H x 48"W x 15"D, 5 double coat hooks.	2121.00	506.54	506.54	477.09	477.09	441.75	441.75	1
ECLOK484816*			10-section double-sided locker, 48"H x 48"W x 16"D.	2829.00	675.96	675.96	636.66	636.66	589.50	589.50	1
ECLOK4854S*			Locker, wood, seat shelf, 5-section, 5 double coat hooks, 54"W x 48"H x 15"D, 14"D lower compartment/seat, 10"D upper compartments.	2163.00	516.00	516.00	486.00	486.00	450.00	450.00	1
	Color: Birch.										



• To order, specify the model number and WOD622 (e.g., ECLOK4854S-WOD622).

















	PLAYTIME										
į.	ECDRESS*		Dress-up center, 31"W x 15"D x 32"H.	1251.00	297.56	297.56	280.26	280.26	259.50	259.50	1
ě	ECMIRROR*		Acrylic mirror without tilt, 49"H x 13"W x 2"D.	578.00	135.02	135.02	127.17	127.17	117.75	117.75	1
	ECTHEATER*		Deluxe puppet theater, 48"H x 45"W x 9"D.	1116.00	265.74	265.74	250.29	250.29	231.75	231.75	1
	ECKTCHN*		Kitchen Set, wood, set of four appliances.  Stove, four play burners. Sink has removable water pan. Refrigerator and cupboard offer plenty of storage. All surfaces and back are 100% Healthy Kids Plywood with GREENGUARD® certified Tuff-Gloss™ UV finish. Full-length Pinch-Moros for added safety. Stove and sink are 24"H play surface x 20"W x 15"D. Refrigerator and cupboard are 36"H x 20"W x 15"D.	3583.00	840.22	840.22	791.37	791.37	732.75	732.75	1
	ECKTCNTR*		Kitchen center, 5-N-1, 40"H x 40"W x 16"D.	2193.00	526.32	526.32	495.72	495.72	459.00	459.00	1
	ECIRONSET*		Ironing board and iron, wood, 24"H x 8"W x 24"D.	500.00	118.68	118.68	111.78	111.78	103.50	103.50	1
	ECBROOMKIT*		Housekeeping station with mop, broom, duster and pan in stand, 21"H x 12"W x 12"D	384.00	92.02	92.02	86.67	86.67	80.25	80.25	1
in in	ECDOLLBED*		Doll bed, 9"H x 26"W x 12"D.	407.00	97.18	97.18	91.53	91.53	84.75	84.75	1
7	ECDOLLCHAIR*		High chair, doll size, 27"H x 13"W x 12"D.	331.00	78.26	78.26	73.71	73.71	68.25	68.25	1
Ē	ECSINK*		Step-up-n-wash.	770.00	184.04	184.04	173.34	173.34	160.50	160.50	1
,	ECBLOCKS183*		Kindergarten set of wood blocks.	1867.00	417.10	417.10	392.85	392.85	363.75	363.75	4
	ECBLOCKBIN*		Storage bin for blocks.	770.00	184.04	184.04	173.34	173.34	160.50	160.50	1
	ECBNPLAY*		Build-n-play table, 361/4"W x 173/4"D x 19"H.	1070.00	255.42	255.42	240.57	240.57	222.75	222.75	1
	ECSWT4617*		Sand and water sensory table without top, 46"W x 17"D x 24"H.	1151.00	274.34	274.34	258.39	258.39	239.25	239.25	1
II	ECSWT4617T*		Sand and water sensory table with top, 46"W x 17"D x 24"H.	1382.00	329.38	329.38	310.23	310.23	287.25	287.25	1
		Color: Birch.									

# **HOW TO ORDER:**

• To order, specify the model number and WOD622 (e.g., ECKTCHN-WOD622).

<b>MULTI-PURI</b>	POSE	CHA	AIRS						SOLD IN F	ULL CARTON	S ONLY
				List Price			(Tailgate I	Net Price)			Units
	Quick	Classroom		F.O.B.	\$0-	\$1,001-	\$4,001-	\$15,001-	\$40,001-	\$100,001-	Per
Model No.	Ship	Basics	Description	Warehouse	\$1,000	\$4,000	\$15,000	\$40,000	\$100,000	\$250,000	Ctn.

# **FOLDING CHAIRS**

tubular Steel Harrie, front and rear leg braces and polyethylene leg caps. Contoured, one-piece seat pan consists of steel with a curled bottom edge.

Optional configurations include custom frame finishes and a ganging device. Metal surfaces are available with a powder coat finish. Seat height: 17". Tubular steel frame, front and rear leg braces and polyethylene leg caps. Contoured, one-piece seat pan consists of steel with a curled lower edge. Curved steel backrest panel is curled along the full width of its











Seat height: 17".											
162	<b>√</b> pg. 12	<b>√</b> pg. 16	Front and rear leg braces.	83.00	29.05	28.22	25.32	24.07	23.24	22.08	4
165			Folding tablet arm has %" thick plywood surfaced with a high- pressure laminate.	200.00	70.00	68.00	61.00	58.00	56.00	53.20	2
167	<b>√</b> pg. 12	<b>√</b> pg. 16	One front and two rear leg braces.	89.00	31.15	30.26	27.15	25.81	24.92	23.67	4
168	<b>√</b> pg. 12	pg. 16	Vinyl upholstered seat and back.	122.00	42.70	41.48	37.21	35.38	34.16	32.45	4
188	<b>√</b> pg. 12	<b>J</b> pg. 16	Fabric upholstered seat and back.	127.00	44.45	43.18	38.74	36.83	35.56	33.78	4
Optional Configuration	<b>IS</b> (For mod	lels 162, 16	7, 168, 188) - Available with a 6 - 8 weeks lead tir	ne unless state	ed otherwise.						
Ganging Device - Add "G" to mo for ganging device)	del no. (e.g.,	, 162G) (Min	imum quantity 100 per model, per color selection	23.00	8.05	7.82	7.02	6.67	6.44	6.12	
Custom frame finishes (Minimu	ım quantity	200 per mo	del, per color selection)	6.00	2.10	2.04	1.83	1.74	1.68	1.60	
HOW TO ORDER.											

- Frame finish colors and color codes are listed on pages viii-x.
   To order, specify the model number, upholstery and/or frame finish color (e.g., 188-BLU204-GRY02).

#### **MULTI-PURPOSE CHAIRS** SOLD IN FULL CARTONS ONLY List Price (Tailgate Net Price) F.O.B. \$0-\$1 001-\$4 001-\$15,001 \$40,001 \$100 001-

# 190 SERIES - Folding Chairs (Models 190 & 190G)

Basics

Description

Tubular steel frame. Model 190G folding chair features an extra-thick upholstered seat with an enclosed seat pan for a convention center, auditorium, and arena-related applications. The seat can be folded independently for easy passage through rows of model 190G chairs. An identification plate is mounted beneath the seat for numbering chairs. Chair seat assembly consists of \( \frac{1}{2}'' \) thick plywood, overlaid with 2\( \frac{1}{2}'' \) thick polyurethane foam covered with fabric or vinyl. The chair back consists of a 3/4" thick polyurethane foam pad attached to 3/6" thick hardboard, covered with fabric or vinyl. Optional configurations include custom frame finishes, upgraded upholstery selections, and a ganging device. The ganging device has two sets of ganging assemblies affixed to the front legs, one on top of the other.

Warehouse

Per

Ctn.

\$100,000

A polyethylene plastic cap is inserted into the top of each rear leg. Polyethylene crutch tips are placed over the bottom of each front and rear leg. Four rubber bumpers are attached to the bottom of the seat assembly to dampen noise when the seat is folded down. Upholstery is available in a selection of vinyl or fabric. Metal surfaces are available with a powder coat finish.

Dimensions: Center-to-center width of ganged chairs is 18%". Seat height: 18%". Overall dimensions: 17%"W x 18%"D x 31%"H.



Model No

190			Enclosed seat pan.	443.00	155.05	150.62	135.12	128.47	124.04	117.84	1
198ARM			One arm for 190G & 198G deluxe folding chair.	100.00	35.00	34.00	30.50	29.00	28.00	26.60	1
Optional Configuration	<b>1S</b> (For mode	els 162, 16	7, 168, 188) - Available with a 6 - 8 weeks lead tir	ne unless state	ed otherwise.						
Ganging Device - Add "G" to mo for ganging device)	del no. (e.g.,	190G) (Min	imum quantity 100 per model, per color selection	22.00	7.70	7.48	6.71	6.38	6.16	5.85	
Standard upholstery				No Upcharge							
Group A upholstery, add:				6.00	2.10	2.04	1.83	1.74	1.68	1.60	
Group B upholstery, add:				13.00	4.55	4.42	3.97	3.77	3.64	3.46	
Group C upholstery, add:				27.00	9.45	9.18	8.24	7.83	7.56	7.18	
Group D upholstery, add:				44.00	15.40	14.96	13.42	12.76	12.32	11.70	
Designer Options Powder Coat t	frame, add:			6.00	2.10	2.04	1.83	1.74	1.68	1.60	

#### **HOW TO ORDER:**

- Upholstery and frame finish colors are listed on pages viii-x.
- To order, specify the model number, upholstery and frame finish color (e.g., 190G-RED208-BLK01).

## 190 SERIES - Folding Chairs (Models 198 & 198G)

Tubular steel frame. Model 1986 folding chair features an extra-thick upholstered seat for convention center, auditorium and arena-related applications. The seat can be folded independently for easy passage through rows of model 1986 chairs. Chair seat assembly consists of %" thick laminated particleboard, overlaid with 2½" thick polyurethane foam covered with fabric or vinyl. The chair back consists of a ¾" thick polyurethane foam pad attached to 1/8" thick hardboard, covered with fabric or vinyl. Optional configurations include custom frame finishes, upgraded upholstery selections, and a ganging device. The ganging device has two sets of ganging assemblies affixed to the front legs, one on top of the other.

A polyethylene plastic cap is inserted into the top of each rear leg. Polyethylene crutch tips are placed over the bottom of each front and rear leg. Four rubber bumpers are attached to the bottom of the seat assembly to dampen noise when the seat is folded down. Upholstery is available in a selection of vinyl or fabric. Metal surfaces are available chromed, or with a powder coat finish.

Dimensions: Center to-center width of ganged chairs is 18%". Seat height: 18%". Overall dimensions: 17%"Wx 18%"Dx 32"H.



198			2½" thick padded seat.	446.00	156.10	151.64	136.03	129.34	124.88	118.64	1
198ARM			One arm for 190G & 198G deluxe folding chair.	100.00	35.00	34.00	30.50	29.00	28.00	26.60	1
Optional Configuration	<b>IS</b> (For mode	els 162, 16	7, 168, 188) - Available with a 6 - 8 weeks lead tir	me unless state	ed otherwise.						
Ganging Device - Add "G" to mo for ganging device)	del no. (e.g.,	198G) (Min	imum quantity 100 per model, per color selection	22.00	7.70	7.48	6.71	6.38	6.16	5.85	
Standard upholstery				No Upcharge							
Group A upholstery, add:				6.00	2.10	2.04	1.83	1.74	1.68	1.60	
Group B upholstery, add:				13.00	4.55	4.42	3.97	3.77	3.64	3.46	
Group C upholstery, add:				27.00	9.45	9.18	8.24	7.83	7.56	7.18	
Group D upholstery, add:				44.00	15.40	14.96	13.42	12.76	12.32	11.70	
Designer Options Powder Coat f	rame, add:			6.00	2.10	2.04	1.83	1.74	1.68	1.60	

#### **HOW TO ORDER:**

- Upholstery and frame finish colors are listed on pages viii-x.
- To order, specify the model number, upholstery and frame finish color (e.g., 198G-RED208-CHRM).

MULTI-PU	<b>JRPOSE</b>	CHA	<b>NIRS</b>						SOLD IN F	FULL CARTONS	S ONLY
				List Price			(Tailgate	Net Price)			Units
	Quick	Classroom		F.O.B.	\$0-	\$1,001-	\$4,001-	\$15,001-	\$40,001-	\$100,001-	Per
Model No.	Ship	Basics	Description	Warehouse	\$1,000	\$4.000	\$15,000	\$40,000	\$100,000	\$250,000	Ctn.

#### 8800 SERIES - Convention Center Stack Chair

Tubular steel frame with stack bars, ganging device and contoured seat and backrest. The seat consists of a contoured core of ½" thick plywood covered with a 1" thick polyurethane foam pad for an overall seat thickness of 11/8". The backrest is assembled from outer and center wood cores. The outer core consists of 1/8" hardboard covered with a 1/8" thick, polyurethane foam paid. The center core consists of 1/8" shaped plywood. Each chair has four stack bumpers made of high-impact clear PVC plastic. Each leg has a ¾" diameter inside-holding clear butyrate glide. The ganging device is welded to the left leg bracket in order to lock over the right leg bracket of the adjoining chair. Upholstery is available in a selection of fabric or vinyl. Metal surfaces are available with a chromed finish. Dimensions: Seat height: 18".



8830SBG			Upholstered seat and back, stack bars and ganging device, Chrome frame only.	498.00	174.30	169.32	151.89	144.42	139.44	132.47	4
Optional Configuration	<b>1S</b> (For mod	lels 162, 16	7, 168, 188) - Available with a 6 - 8 weeks lead tir	ne unless state	ed otherwise.						
Group A upholstery, add:				6.00	2.10	2.04	1.83	1.74	1.68	1.60	
Group B upholstery, add:				13.00	4.55	4.42	3.97	3.77	3.64	3.46	
Group C upholstery, add:				27.00	9.45	9.18	8.24	7.83	7.56	7.18	
Group D upholstery, add:				44.00	15.40	14.96	13.42	12.76	12.32	11.70	

#### **HOW TO ORDER:**

- Upholstery and frame finish colors are listed on pages viii-x.
- To order, specify the model number, upholstery and frame finish color (e.g., 8830SBG-RED208-CHRM).

#### 8800 SERIES - Comfort Stacker™ Chairs

Tubular steel frame, contoured seat and backrest. Seat consists of a contoured core of 13/2" thick particleboard covered with a 1" thick polyurethane foam pad for an overall seat thickness of 11/2". Backrest consists of a contoured core of 13% thick particleboard covered with a 3/4" thick polyurethane foam pad. Each chair has six high-impact plastic stack bumpers. Polyethylene rocker glides. Optional configurations include custom frame finishes, upgraded upholstery selections, and a ganging device. The optional ganging device is formed of steel rods in a hook and clasp configuration that is welded to the frame. Gang devices will not impede stacking. Upholstery is available in a selection of fabric or vinyl. Metal surfaces are available chromed or with a powder coat finish. Dimensions: Seat height: 17".





8802		✓	Comfort Stacker™.	277.00	96.95	94.18	84.49	80.33	77.56	73.68	4
		pg. 30									
8806			Comfort Stacker with arms.	300.00	105.00	102.00	91.50	87.00	84.00	79.80	4
Optional Configuration	<b>ns</b> - Available	e with a 6 -	8 weeks lead time unless stated otherwise.								
Ganging device: Add "G" to mo	del no. 8802 (	e.g., 88020	G) (Minimum quantity 100 for ganging device).	23.00	8.05	7.82	7.02	6.67	6.44	6.12	
Group A upholstery, add:				6.00	2.10	2.04	1.83	1.74	1.68	1.60	
Group B upholstery, add:				13.00	4.55	4.42	3.97	3.77	3.64	3.46	
Group C upholstery, add:				27.00	9.45	9.18	8.24	7.83	7.56	7.18	
Group D upholstery, add:				44.00	15.40	14.96	13.42	12.76	12.32	11.70	
Chrome frame, add:				14.00	4.90	4.76	4.27	4.06	3.92	3.72	
Designer Options Powder Coat	frame, add:			6.00	2.10	2.04	1.83	1.74	1.68	1.60	
HOW TO ORDER:											

- Upholstery and frame finish colors are listed on pages viii-x.
- To order, specify the model number, upholstery color, and frame finish color codes (e.g., 8802-RED208-BLK01)

<b>MULTI-PUR</b>	POSE	CHA	AIRS						SOLD IN F	FULL CARTONS	S ONLY
				List Price			(Tailgate I	Net Price)			Units
	Quick	Classroom		F.O.B.	\$0-	\$1,001-	\$4,001-	\$15,001-	\$40,001-	\$100,001-	Per
Model No.	Ship	Basics	Description	Warehouse	\$1,000	\$4,000	\$15,000	\$40,000	\$100,000	\$250,000	Ctn.

### **8900 SERIES CHAIRS**

Tubular steel frame. Upholstered seat and back. Each chair has six high-impact clear PVC plastic stack bumpers.

Optional configurations include custom frame finishes, upgraded upholstery selections, stack bars and a ganging device. Models with optional stack bars consist of steel tubing and are welded between the front and rear legs on both sides.

The optional ganging device is formed of steel rods, in a hook and clasp configuration which is welded to the frame. Ganging devices will not impede stacking. Upholstery is available in a selection of fabric or

vinyl. Chairs are available chromed or with a powder coat finish.

	vinyi. Chairs are available chroi	mea or with	a powaer o	OAT TINISN.								
A	8915	<b>√</b> pg. 12	<b>√</b> pg. 30	Rounded back, crown seat, 2" seat thickness, rocker glides.	175.00	61.25	59.50	53.38	50.75	49.00	46.55	4
	8916SB			Rounded back, crown seat, 2½" seat thickness. Express Black fabric with Char Black frame.	350.00	122.50	119.00	106.75	101.50	98.00	93.10	4
	8916SBCB			Rounded back with concealed screws, crown seat, 21/2" seat thickness.	377.00	131.95	128.18	114.99	109.33	105.56	100.28	4
A	8917		<b>√</b> pg. 30	Rounded back, dome seat, 2" seat thickness.	169.00	59.15	57.46	51.55	49.01	47.32	44.95	4
	8918SB			Queen back, crown seat, 2½" seat thickness.	400.00	140.00	136.00	122.00	116.00	112.00	106.40	4
2	89195B			Queen back, crown seat, 3" seat thickness.	507.00	177.45	172.38	154.64	147.03	141.96	134.86	3
A	8920SB			Tulip back, crown seat, 2½" seat thickness.	380.00	133.00	129.20	115.90	110.20	106.40	101.08	4
-	8925		<b>√</b> pg. 30	Trapezoidal back, crown seat, 2" overall seat thickness.	176.00	61.60	59.84	53.68	51.04	49.28	46.82	4
	8926	<b>√</b> pg. 12	<b>√</b> pg. 30	Trapezoidal back, dome seat, 2" seat thickness.	170.00	59.50	57.80	51.85	49.30	47.60	45.22	4
	8936SB			Queen back, crown seat, 2½" seat thickness.	538.00	188.30	182.92	164.09	156.02	150.64	143.11	4
	8970SB			Trapezoidal back, crown seat, 3" seat thickness.	495.00	173.25	168.30	150.98	143.55	138.60	131.67	3

<b>MULTI-PURI</b>	POSE	CHA	<b>NIRS</b>						SOLD IN F	ULL CARTONS	SONLY
				List Price			(Tailgate I	Net Price)			Units
	Quick	Classroom		F.O.B.	\$0-	\$1,001-	\$4,001-	\$15,001-	\$40,001-	\$100,001-	Per
Model No.	Ship	Basics	Description	Warehouse	\$1,000	\$4,000	\$15,000	\$40,000	\$100,000	\$250,000	Ctn.

8900 SERIES CHAIRS continued								
<b>Optional Configurations</b> - Available with a 6 - 8 weeks lead time unless stated of	therwise.		,	,	,			
8900 SERIES OPTIONAL FRAME FINISHES								
Chrome, add:	14.00	4.90	4.76	4.27	4.06	3.92	3.72	
Clear coat (for powder coat frames only), add:	6.00	2.10	2.04	1.83	1.74	1.68	1.60	Ι
Designer Options powder coat frame, add:	6.00	2.10	2.04	1.83	1.74	1.68	1.60	
8900 SERIES FRAME OPTIONS								
Ganging device: Add "G" to model no. (e.g., 8918G).	23.00	8.05	7.82	7.02	6.67	6.44	6.12	
Stack bar: Add "SB" to model no. (e.g., 8915SB).	23.00	8.05	7.82	7.02	6.67	6.44	6.12	
Stack bar and ganging device: Add "SBG" to model no. (e.g., 8918SBG).	46.00	16.10	15.64	14.03	13.34	12.88	12.24	Ī
8900 SERIES UPHOLSTERY OPTIONS (see page x for choices.								
PRICING FOR MODELS 8915, 8917, 8925, 8926								
Group A upholstery, add:	6.00	2.10	2.04	1.83	1.74	1.68	1.60	T
Group B upholstery, add:	13.00	4.55	4.42	3.97	3.77	3.64	3.46	T
Group C upholstery, add:	27.00	9.45	9.18	8.24	7.83	7.56	7.18	
Group D upholstery, add:	44.00	15.40	14.96	13.42	12.76	12.32	11.70	Τ
PRICING FOR MODELS 8916SB, 8916SBCB, 8918SB, 8919SB, 8920SB	3, 8936SB, 8970SB							
Group A upholstery, add:	11.00	3.85	3.74	3.36	3.19	3.08	2.93	
Group В upholstery, add:	16.00	5.60	5.44	4.88	4.64	4.48	4.26	T
Group C upholstery, add:	30.00	10.50	10.20	9.15	8.70	8.40	7.98	
Group D upholstery, add:	48.00	16.80	16.32	14.64	13.92	13.44	12.77	T

**NOTE:** C.O.M. fabric (Customers Own Material) is priced as Group A upholstery.

# **HOW TO ORDER:**

- Upholstery and frame finish colors are listed on pages viii-x.
   To order, specify the model number, upholstery and frame finish color codes (e.g., 8926-RED140-BLK01).

# **VIRTUOSO® SERIES CHAIRS**

Tubular steel frame incorporating an articulating back mechanism that conforms to the user's position. The seat and back are ergonomically contoured for comfort.

Models are available with a %" thick plywood-core tablet arm surfaced with a high-pressure laminate finish. The edges are rounded and lacquered.

Optional configurations include armrests, padded seat and back, upgraded upholstery selections, and a ganging device. A ganging device is offered on non-arm chairs. The ganging device is factory welded and will not interfere with the stacking of chairs.

Models are available with self-skinned urethane arms. Models are available with an upholstered seat and back, which uses a 1/4" thick, polyurethane foam. Four nylon glides. Metal surfaces are available chromed or with a powder coat finish.





2945			Chair without armrests.	618.00	216.30	210.12	188.49	179.22	173.04	164.39	4
2945TA			Fixed tablet arm.	812.00	284.20	276.08	247.66	235.48	227.36	215.99	1
Optional Configurations - Available with a 6 - 8 weeks lead time unless stated otherwise.											
Armrests - Add "A" to model no. (e.g., 2945A).					10.50	10.20	9.15	8.70	8.40	7.98	
Padded Seat - Add "P" to model no. (e.g., 2945P).					21.00	20.40	18.30	17.40	16.80	15.96	
Ganging Device - Add "G" to model no. (e.g., 2945G) (Min. order -100).					7.70	7.48	6.71	6.38	6.16	5.85	
Group A upholstery, add:					3.85	3.74	3.36	3.19	3.08	2.93	
Group B upholstery, add:					5.60	5.44	4.88	4.64	4.48	4.26	
Group C upholstery, add:					10.50	10.20	9.15	8.70	8.40	7.98	
Group D upholstery, add:					16.80	16.32	14.64	13.92	13.44	12.77	

### **HOW TO ORDER:**

- Plastic and frame finish colors are listed on pages viii-x.
- To order, specify the model number, plastic seat or upholstery color, and frame finish color (e.g., 2945-BLU40-CHRM).

# **MULTI-PURPOSE CHAIRS**

SOLD IN FULL CARTONS ONLY

				List Price	(Tailgate Net Price)						Units
	Quick	Classroom		F.O.B.	\$0-	\$1,001-	\$4,001-	\$15,001-	\$40,001-	\$100,001-	Per
Model No.	Ship	Basics	Description	Warehouse	\$1,000	\$4,000	\$15,000	\$40,000	\$100,000	\$250,000	Ctn.

### **ULTRASTACK™ CHAIR**

Solid steel-rod frame and a plastic seat and back made of injection-molded polyethylene. Four polyethylene stack bumpers. Four rectangular glides made of high-impact polycarbonate. Metal surfaces are chromed. Optional configurations include a ganging device.

4100		<b>√</b> pg. 30	18" seat height.	258.00	90.30	87.72	78.69	74.82	72.24	68.63	4
Optional Configurations - Available with a 6 - 8 weeks lead time unless stated otherwise.											
Ganging Device - Add "G" to model no. 4100 (e.g., 4100G). (Minimum quantity 100 for ganging device).			23.00	8.05	7.82	7.02	6.67	6.44	6.12		

#### **HOW TO ORDER:**

- Plastic seat and frame finish colors are listed on pages viii-ix.
- To order, specify the model number, plastic seat color and frame finish color codes (e.g., 4100-BLK01-CHRM).

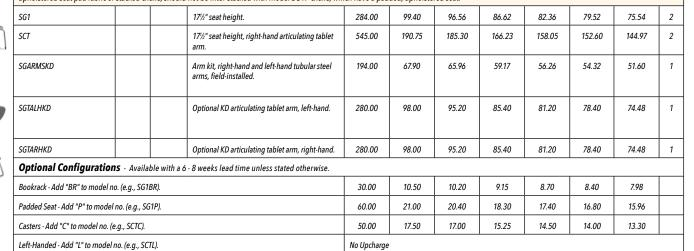
#### SAGE™ CONTRACT SERIES CHAIRS

Tubular steel frame, one-piece molded polypropylene shell, nylon-base swivel glides. Optional configurations include a left-hand articulating tablet arm, casters, a bookrack and padded seat pad. Models with a seat pad consist of polyurethane foam covered with fabric. Also, an optional right- or left-hand KD articulating tablet arm can be purchased separately, as can an optional KD arm kit with tubular-steel arms and polypropylene armrests. The KD articulating tablet arm measures 21½" x 15½" x ½" and has a plywood core. Chairs with an articulating tablet arm cannot accommodate an optional KD arm kit.

Optional steel-base and felt-base glides are available. Metal surfaces are available chromed or with a powder coat finish.

Stacking Capabilities: Model SG1 chairs are stackable up to 4 high when used with Virco's model HCT4 or HCT789 chair trucks. Chairs with an optional articulating KD tablet arm are not stackable; however, chairs with an optional KD arm kit can be stacked up to 4 high.

Virco recommends that model SG1 chairs be stacked only with other model SG1 chairs. Model SG1 chairs, which are not upholstered and do not have a molded plastic underseat cover to help protect the upholstered seat pad fabric of stacked chairs, should not be inter-stacked with model SG1P chairs, which have a padded, upholstered seat.



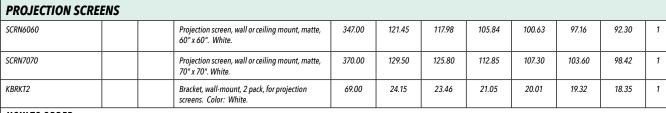
#### **HOW TO ORDER:**

- Plastic, upholstery and frame finish colors and color codes are listed on pages viii-x.
- To order chairs, specify the model number, plastic seat and frame finish color codes (e.g., SG1-BLU51-CHRM).
- To order chairs with upholstery, specify the model number, plastic seat, upholstery and frame finish color codes (e.g., SG1P-BRN42-BRN262-GRY02).
- Glide Options:
- Felt-Base Glides Add "FG" to model no. (e.g. SG1FG)
- Steel-Base Glides Add "SG" to model no. (e.g. SG1SG)



132

PRESENTATI	ON I	FURN	NITURE & EQUIPMEN	NT					SOLD IN F	FULL CARTONS	S ONLY
				List Price			(Tailgate I	Net Price)			
	Quick	Classroom		F.O.B.	\$0-	\$1,001-	\$4,001-	\$15,001-	\$40,001-	\$100,001-	No. of Ctns.
Model No.	Ship	Basics	Description	Warehouse	\$1,000	\$4,000	\$15,000	\$40,000	\$100,000	\$250,000	Per Unit





• To order, specify the model number and WHT71 (e.g., SCRN6060-WHT71).



AV CARTS									
KAV2418ADJ	AV cart, metal, adjustable, 24"W x 18"D x 26"-42"H, 3-outlet electrical assembly, four 4" silent roll full swivel, ball bearing casters, two with locks, max. weight rate 125 pounds each. Will hold up to 200 pounds evenly distributed. Black.	1121.00	288.92	288.92	273.91	273.91	255.15	255.15	1
UNIV TO OPDED.	 								

## **HOW TO ORDER:**

• To order KAV2418ADJ, specify the model number and BLK01 (e.g., KAV2418ADJ-BLK01).



	PRESENTATION STA	ATIONS									
2	KPRE183539		Mobile presentation station, 34½"W x 18"D x 38½"H, 3-outlet electrical assembly, four 3" stem casters, two lockable. Grey laminate; Black frame.	1211.00	430.28	430.28	407.93	407.93	379.99	379.99z	1
	HAW TO ADDED.										

#### **HOW TO ORDER:**

• To order, specify the model number (e.g., KPRE183539).



PLATEAU® PRESENT	TATION STATIO	)N								
PTPS		4-leg, 24" x 36" x 39%"H, 11%" high-pressure laminated work surface, two grommets, wire management legs, one fixed-height shelf.	1948.00	681.80	662.32	594.14	564.92	545.44	518.17	3
PTBKSTD		Optional bookstand, freestanding, 15"D x 22"W, ¾"H high-pressure laminate with self-edged finish, slanted surface.	296.00	103.60	100.64	90.28	85.84	82.88	78.74	1
PTPSSHELF		Optional fixed-height shelf, 19"D x 31"W, 11/4" high-pressure laminate with self-edged finish, four mounting brackets.	267.00	93.45	90.78	81.44	77.43	74.76	71.02	2
PTPSMOD		Optional modesty panel, formed steel includes circular perforations, attaches to underside of work surface.	131.00	45.85	44.54	39.96	37.99	36.68	34.85	1

#### **HOW TO ORDER:**

- Laminate, banding and frame finish colors and color codes are listed on pages viii-ix.
   To order, specify the model number, top, banding and frame finish color codes (e.g., PTPS-MPL385BRN38-BLK01).



TEXT® PRESENTATION	ON STA	TION									
TEPS			48"W x 24"D x 26"-34"H, 11%" high-pressure laminate work surface with T-mold banding, two grommets with a hinged lid, modesty panel, wire management tray, plastic pencil drawer, plastic wire chase, adjustable work surface height from 26"-34"H, locking casters.	1452.00	508.20	493.68	442.86	421.08	406.56	386.23	9

- Top, banding and frame finish colors and color codes are listed on pages viii-ix.
   To order, specify the model number, top, banding and frame finish color codes (e.g., TEPS-MPL385BRN38-GRY02).

#### PRESENTATION FURNITURE & EQUIPMENT (Tailgate Net Price) Quick F.O.B. \$0-\$1,001-\$4.001-\$15.001-\$40,001-\$100,001-Model No. Ship Basics Description Warehouse \$100,000





LECTERNS											
LCTRND			Mobile lectern, 46"H x 25"W x 20%"D. Oak.	1183.00	304.98	304.98	289.14	289.14	269.33	269.33	1
PTLCTRN			Plateau® Series lectern. 20"D x 28"W x 42"H.	3205.00	1121.75	1089.70	977.53	929.45	897.40	852.53	3

### **HOW TO ORDER:**

- To order LCTRND, specify the model number and OAK083 (e.g., LCTRND-OAK083).
   To order PTLCTRN, specify the model number, laminate and frame color codes (e.g., PTLCTRN-MPL385BRN38-GRY02). Laminate and edge banding colors are listed on pages viii-ix.

PRESENTATION FU	RNITURE									
BRDESLNEST		Easel, nesting, double-sided, melamine dry erase surfaces, height adjusts to 65" or 72", marker trays, storage box, 2" locking casters, flip chart hooks, 72"H x 31½"W x 24"D, Black.	1172.00	301.99	301.99	286.30	286.30	266.69	266.69	1
BRDESLWH		Wheasel*, adjusts 59½"-65"H x 28¾"W x 27"D, writing surface.	1110.00	286.01	286.01	271.15	271.15	252.58	252.58	1
BRDMAG4896		Centurion porcelain on steel markerboard with markers and eraser, aluminum frame, 4' x 8'.	1456.00	480.48	480.48	455.84	455.84	425.04	425.04	1

# **HOW TO ORDER:**

• To order, specify the model number (e.g., BRDESLWH).

<b>BUILDING S</b>	ERVI	CES							SOLD IN F	FULL CARTONS	S ONLY
				List Price			(Tailgate I	Net Price)			Units
	Quick	Classroom		F.O.B.	\$0-	\$1,001-	\$4,001-	\$15,001-	\$40,001-	\$100,001-	Per
Model No.	Ship	Basics	Description	Warehouse	\$1,000	\$4,000	\$15,000	\$40,000	\$100,000	\$250,000	Ctn.

<b>BUILDING SERVICES</b>								
BT1272	Park bench, portable, diamond pattern surfaces, plastic coated metal, 6'.	2525.00	605.00	605.00	565.00	565.00	525.00	525.00
BT19318D	Picnic table, 8', diamond pattern, plastic coated, 30" table top, 12" seat.	4939.00	1114.41	1114.41	1040.73	1040.73	967.05	967.05
CLOCK12	Clock, wall, quartz, 12" shatter-resistant safety lens.	62.00	21.70	21.08	18.91	17.98	17.36	16.49
FABEDPD	Bed, first aid, Naugahyde vinyl upholstery, adjustable 6-position headrest lounge, paper dispenser, 26"W x 74"L x 18"H.	2226.00	779.10	756.84	678.93	645.54	623.28	592.12
FASCALE	Physician balance beam scale, range 30"-78" x %", Capacity: 350% lbs.	1370.00	479.50	465.80	417.85	397.30	383.60	364.42
FASTOOL	Medical stool, swivel seat with pneumatic seat height adjustment, 17-22½"H x 16½"D.	858.00	300.30	291.72	261.69	248.82	240.24	228.23
FATREAT	Treatment table, Naugahyde vinyl upholstery, 2" think foam padding, pillow, 28"W x 74"L x 31"H.	3463.00	1212.05	1177.42	1056.22	1004.27	969.64	921.16
FLAGHOLD	Steel classroom staff flag holder, 12 to a carton.	15.00	5.25	5.10	4.58	4.35	4.20	3.99
FLAGIN1624	US flag, 16"H x 24"W mounted on 7/5" x 48" staff (for indoor use only).	29.00	10.15	9.86	8.85	8.41	8.12	7.71
FLAGIN2436	Classroom flag on staff, 24" x 36" (for indoor use only).	60.00	21.00	20.40	18.30	17.40	16.80	15.96
FLAGIN3660SET	Flag presentation set 35XN, U.S., 3' x 5' fringed flag, admiral floor stand, 2-piece polished oak pole, 7" gold plated eagle, and golden yellow cord and tassels (for indoor use only).	716.00	250.60	243.44	218.38	207.64	200.48	190.46
HCOATRAK48	Coat rack, 60"W x 48"H, hook rails, 5 triple prong hooks, 30 coats/backbag capacity, 2" locking casters.	2578.00	902.30	876.52	786.29	747.62	721.84	685.75
HCTTRASH	Dolly for Brute trash container.	455.00	159.25	154.70	138.78	131.95	127.40	121.03
KPHYSED	Portable ball locker, lockable hinged top, 24"W x 42"L x 36"H.	1251.00	437.85	425.34	381.56	362.79	350.28	332.77
PNCLSHRP	Pencil sharpener, locking guide for eight pencil sizes.	60.00	21.00	20.40	18.30	17.40	16.80	15.96

 $Building\ Services\ continued\ on\ page\ 136.$ 

<b>BUILDING S</b>	ERVI	CES							SOLD IN F	ULL CARTONS	S ONLY
				List Price			(Tailgate I	Net Price)			Units
	Quick	Classroom		F.O.B.	\$0-	\$1,001-	\$4,001-	\$15,001-	\$40,001-	\$100,001-	Per
Model No.	Ship	Basics	Description	Warehouse	\$1,000	\$4,000	\$15,000	\$40,000	\$100,000	\$250,000	Ctn.

	BUILDING SERVICES co.	ntinued								
	TRSHCAN	Waste can, plastic, 41½ quart capacity, 11"W x 15½"D x 19½"H, Gray.	98.00	34.30	33.32	29.89	28.42	27.44	26.07	12
	TRSHCAN44R	Waste basket, metal, round, 15¾" dia. x 18"H, 44 quart, Black.	153.00	53.55	52.02	46.67	44.37	42.84	40.70	3
	TRSHCAN55G	Brute trash container, 55 gallon, 26½" dia. x 33"H, Gray.	520.00	182.00	176.80	158.60	150.80	145.60	138.32	1
9	TRSHCAN55GLID	Lid for Brute trash container.	170.00	59.50	57.80	51.85	49.30	47.60	45.22	1
	TRSHCANOUT	Outdoor receptacle, 24" diameter, flat top with 8" hole, diamond pattern surfaces, plastic coated metal, green, plastic liner.	2390.00	527.56	527.56	492.68	492.68	457.80	457.80	1
	TRSHCANREC	Recycling waste basket, plastic, 41% quart capacity, 11"W x 15%"D x 19%"H, Blue.	78.00	27.30	26.52	23.79	22.62	21.84	20.75	12
}	HOW TO ORDER.		1	I	I	I	I	I		

#### **HOW TO ORDER:**

• To order, specify the model number (e.g., BT1272).

CLINIC									
FACAB	First-aid cabinet, 18½"W x 27½"H x 8"D, White.	940.00	329.00	319.60	286.70	272.60	263.20	250.04	1
TRSHCANMED	StepCan, plastic liner, 3.5 gal, 11" dia. x 17"H, White.	421.00	147.35	143.14	128.41	122.09	117.88	111.99	1

# **HOW TO ORDER:**

- To order FACAB, specify the model number and WHT71 (e.g., FACAB-WHT71).
   To order TRSHCANMED, specify the model number and WHT71 (e.g., TRSHCANMED-WHT71).

OFFICE & AD	MIN	ISTR	RATION FURNITURE						SOLD IN F	FULL CARTONS	S ONLY
				List Price	(Tailgate Net Price)						Units
	Quick	Classroom		F.O.B.	\$0-	\$1,001-	\$4,001-	\$15,001-	\$40,001-	\$100,001-	Per
Model No.	Ship	Basics	Description	Warehouse	\$1,000	\$4,000	\$15,000	\$40,000	\$100,000	\$250,000	Ctn.

	DIVIDER PANELS									
21	DV4860	Divider panel, 48" x 60", aluminum frame. Nutmeg fabric; Silver frame.	802.00	233.08	233.08	220.97	220.97	205.84	205.84	1
	DV6060	Divider panel, 60" x 60", aluminum frame. Nutmeg fabric; Silver frame.	987.00	286.65	286.65	271.76	271.76	253.15	253.15	1
L	DVCAST	Spread foot with 2" casters (sold in pairs). Silver.	189.00	54.87	54.87	52.02	52.02	48.45	48.45	12
[3]	DVCON	Connector, top and bottom.	71.00	18.96	18.96	17.97	17.97	16.74	16.74	12
l <sub>ph</sub>	DVCON90	Connector, right angle, top and bottom.	89.00	23.65	23.65	22.42	22.42	20.88	20.88	12
1	DVFOOT	Spread foot for divider panel. Silver.	74.00	21.46	21.46	20.35	20.35	18.95	18.95	1

### **HOW TO ORDER:**

- To order divider panels, specify the model number and BRN571-ANZ01 (e.g., DV4860-BRN571-ANZ01).
- To order DVCAST, DVCON, DVCON90 and DVFOOT, specify the model number and ANZ01 (e.g., DVFOOT-ANZ01).

#### 53 SERIES

Available models include a 30" x 48" single-pedestal teacher desk and two 30" x 66" single-pedestal teacher desks that feature a pedestal with a box drawer and a file drawer. The 53 Series also includes a 30" x 60" double-pedestal teacher desk with two box/file drawer pedestals. An optional center drawer is available for all four desk models. Available with a particleboard-core high-pressure laminate work surface with front and back sides post formed to a full radius. Ends have 3 mil. PVC edge banding. Tops are equipped with a 23/4" diameter grommet. Four adjustable nylon glides. A core-removable lock secures drawers with one lock assembly ("gang locking"); one lock per pedestal.

A Keyed-Alike option is available for the pedestal; this option enables customers to purchase lock cores for multiple 53 Series desks and returns, and for other selected Virco models with locks, that open by means

of a single key.

Optional center drawer consists of steel and includes three front compartments; for this option, specify model 53DRWR60.

The desk's frame is available with a powder coat finish.

A	533048RP	<b>✓</b> pg. 30	48"W x 30"D x 29"H, single pedestal, right- handed box/file with lock, no center drawer.	2273.00	795.55	772.82	693.27	659.17	636.44	604.62	1
	533060	<b>✓</b> pg. 30	60"W x 30"D x 29"H, double pedestal, file/box with lock, no center drawer.	3062.00	1071.70	1041.08	933.91	887.98	857.36	814.49	1
8	533066LP		66"W x 30"D x 29"H, single pedestal desk, left-handed box/file pedestal with lock, no center drawer.	2766.00	968.10	940.44	843.63	802.14	774.48	735.76	1
-	533066RP		66"W x 30"D x 29"H Desk, single pedestal desk, right-handed box/file pedestal with lock, no center drawer.	2766.00	968.10	940.44	843.63	802.14	774.48	735.76	1
	53RTNLP		48"W x 24"D x 29"H, return, desk height return, left-handed box/file pedestal with lock, (must be attached to model 533066RP).	2072.00	725.20	704.48	631.96	600.88	580.16	551.15	1
	53RTNRP		48"W x 24"D x 29"H, return, desk height return, right-handed box/file pedestal box/file, (must be attached to model 533066LP).	2072.00	725.20	704.48	631.96	600.88	580.16	551.15	1
	53MP1520BBF	<b>√</b> pg. 30	15%"W x 20%"D x 26%"H, 2 box drawers & 1 file drawer.	1364.00	477.40	463.76	416.02	395.56	381.92	362.82	1
	53MP1520BF		15½"W x 20%;"D x 21½"H, 1 box drawer & 1 file drawer.	1162.00	406.70	395.08	354.41	336.98	325.36	309.09	1
	53MP1520FF		15%"W x 20%"D x 26%"H, 2 file drawers.	1364.00	477.40	463.76	416.02	395.56	381.92	362.82	1
F	53MP1520PBF		15%"W x 20%"D x 24"H, 1 pencil drawer, 1 box drawer & 1 file drawer.	1356.00	474.60	461.04	413.58	393.24	379.68	360.70	1

 $53\ Series\ continued\ on\ page\ 138.$ 

OFFICE & F	ADMIN	ISTR	RATION FURNITURE						SOLD IN F	FULL CARTONS	SONLY
				List Price			(Tailgate I	Net Price)			
	Quick	Classroom		F.O.B.	\$0-	\$1,001-	\$4,001-	\$15,001-	\$40,001-	\$100,001-	No. of Ctns.
Model No.	Ship	Basics	Description	Warehouse	\$1,000	\$4.000	\$15,000	\$40.000	\$100,000	\$250,000	Per Unit

53 SERIES continu	ed									
Optional Accessories										
53DRWR60	pg. 30	Center drawer, 18½"W x 22¾"D, 3 front compartments, large rear compartment, no lock.	351.00	122.85	119.34	107.06	101.79	98.28	93.37	1
53FKEY		Keyed-alike lock core tumbler; includes 2 keys; one change-out control key for each keyed- alike area.	139.00	48.65	47.26	42.40	40.31	38.92	36.97	1
MMKEY		Master key for keyed-alike lock core. (includes two keys).	29.00	10.15	9.86	8.85	8.41	8.12	7.71	1

IMPORTANT: When ordering, indicate the number of keyed-alike cores by referencing the number in terms of a "pack." For example, if you want all the locks in a room keyed-alike, count the number of locks and indicate that number next to the model number as a pack (i.e. 53FKEY-8). You would receive 8 lock core tumblers with the same code, 2 keys for each lock, and 1 change-out control key. You will receive one change-out control key for each keyed-alike area.

#### **HOW TO ORDER:**

- Laminate and frame finish colors are listed on pages viii-ix.
  To order, specify the model number, laminate and frame finish color codes (e.g., 533060-MPL385-BLK01).

#### **PLATEAU® SERIES OFFICE SOLUTIONS**

Models are available with an 11/8" thick particleboard-core high-pressure laminate work surface with 11/8" profile T-mold edge banding. Selected tops have wire management grommets. End panels, back panels and modesty panels have a medium-density fiberboard core and a high-pressure laminate finish on both sides. End panels and back panels have wire management grommets. Legs are constructed of an aluminum die-cast connector, a leg tube, an aluminum die-cast glide insert, and a PVC extruded wire chase assembled to form a sturdy, decorative leg with wire management provisions. Glides are made of ABS plastic and have a 1" adjustment range. All metal components have a powder coat finish.

	PTD3060	Desk, 60"W x 30"D x 29"H.	2608.00	912.80	886.72	795.44	756.32	730.24	693.73	12
1	PTD3660BF	Desk, Bowfront, 60"W x 36"D x 29"H.	2722.00	952.70	925.48	830.21	789.38	762.16	724.05	13
	PTD3672BF	Desk, Bowfront, 72"W x 36"D x 29"H.	2948.00	1031.80	1002.32	899.14	854.92	825.44	784.17	13
	PTD4484SE	Desk, Ellipse with bi-point legs, 84"W x 44"D x 29"H.	3135.00	1097.25	1065.90	956.18	909.15	877.80	833.91	5
	PTD4072SE	Desk, Special ellipse with bi-point legs, 72"W x 40"D x 29"H.	3033.00	1061.55	1031.22	925.07	879.57	849.24	806.78	5
	PTD4484E	Desk, Executive ellipse, 84"W x 44"D x 29"H.	3135.00	1097.25	1065.90	956.18	909.15	877.80	833.91	13
	PTD3676P	Desk, Peninsula, 76"W x 36"D x 29"H. (Cannot be used as a stand-alone unit. Must be combined with a PTRL2448, or with a PTRU2242B.)	2948.00	1031.80	1002.32	899.14	854.92	825.44	784.17	12
	PTC2472GR2	Credenza, 72"W x 24"D x 29"H, 2 grommets.	1542.00	539.70	524.28	470.31	447.18	431.76	410.17	13
	PTRL2448	L-return, 48"W x 24"D x 29"H. (Cannot be used as a stand-alone unit. Must be combined with one of the following desk models: PTD3060, PTD3660BF, PTD3672BF or PTD3676P.)	1838.00	643.30	624.92	560.59	533.02	514.64	488.91	9
	PTRU2242B	U-return, bridge type, no legs, 42"W x 22"D x 29"H. (Cannot be used as a stand-alone unit. Must be combined with one of the following desk models: PTD3060, PTD3660BF, PTD3672BF or PTD3676P.)	877.00	306.95	298.18	267.49	254.33	245.56	233.28	8
	PTU3672BFO	U-shaped workstation with overhead includes: 36"D x 72"W x 29"H bowfront desk; 22"D x 42"W bridge; 24"D x 72"W x 29"H credenza desk; 72"W overhead unit with two doors. Dimensions: 72"D x 102"W.	7665.00	2682.75	2606.10	2337.83	2222.85	2146.20	2038.89	35

<b>OFFICE</b>	& ADM	MINIS	STR	ATION FURNITURE						SOLD IN F	ULL CARTONS	S ONLY
					List Price	(Tailgate Net Price)						
	Qı	Quick Cla	assroom		F.O.B.	\$0-	\$1,001-	\$4,001-	\$15,001-	\$40,001-	\$100,001-	No. of Ctns.
Model No.	s	Ship B	Basics	Description	Warehouse	\$1,000	\$4,000	\$15,000	\$40,000	\$100,000	\$250,000	Per Unit

Optional Accessories								
PTU3676PO	U-shaped workstation with overhead includes: 36"D x 76"W x 29"H peninsula desk; 22"D x 42"W bridge; 24"D x 72"W x 29"H credenza desk; 72"W overhead unit with two doors. Dimensions: 76"D x 102"W.	7665.00	2682.75	2606.10	2337.83	2222.85	2146.20	2038.89
UPDRW	Plastic pencil drawer, 13"D x 22"W. Char Black.	387.00	135.45	131.58	118.04	112.23	108.36	102.94
UPDRWL	Plastic pencil drawer with lock, 13"D x 22"W. Char Black	394.00	137.90	133.96	120.17	114.26	110.32	104.80
PTDCPU	CPU holder, 6" x 14", Char Black.	385.00	134.75	130.90	117.43	111.65	107.80	102.41
PTSTRAP	Wire management strap (4).	156.00	54.60	53.04	47.58	45.24	43.68	41.50
PTTRAY	Metal wire management tray.	184.00	64.40	62.56	56.12	53.36	51.52	48.94
PTTROUGH	4 channel wire chase.	187.00	65.45	63.58	57.04	54.23	52.36	49.74
T762ELECT	Electrical power strip/surge protector: 12' cord and 7 electrical outlets.	139.00	48.65	47.26	42.40	40.31	38.92	36.97
ТКВМА291	Keyboard mouse arm. Char Black.	498.00	174.30	169.32	151.89	144.42	139.44	132.47
ТКВМТ19	15"D x 19%"W keyboard mouse tray. Char Black.	277.00	96.95	94.18	84.49	80.33	77.56	73.68
ТКВМТ24	15"D x 24¾"W keyboard mouse tray. Char Black.	379.00	132.65	128.86	115.60	109.91	106.12	100.81
ТРТРЗ	Power/communication outlet.	459.00	160.65	156.06	140.00	133.11	128.52	122.09

- Laminate and frame finish colors and color codes are listed on pages viii-ix.
   To order, specify the model number, top, and frame finish color codes (e.g., PTD3060-MPL385-BLK01).

<b>OFFICE &amp; AD</b>	MIN	ISTR	RATION FURNITURE						SOLD IN F	FULL CARTONS	S ONLY
				List Price	(Tailgate Net Price)						
	Quick	Classroom		F.O.B.	\$0-	\$1,001-	\$4,001-	\$15,001-	\$40,001-	\$100,001-	No. of Ctns.
Model No.	Ship	Basics	Description	Warehouse	\$1,000	\$4,000	\$15,000	\$40,000	\$100,000	\$250,000	Per Unit

#### **PARAMETER® SERIES**

Virco's Parameter® Series includes a variety of desks and workstations for teachers, principals, administrators and office use. Selected models have a single- or double-pedestal configuration; other models come without pedestals. Parameter also includes help desk models having a work surface with a rounded edge on one end where students can pull up a chair for assistance with their work.

Models are available with an 11/8" thick particleboard-rore high-pressure laminate work surface with 11/8" profile T-mold edge banding. All desks have a work surface with two growners, one at each end, except

Models are available with an 1½" thick particleboard-core high-pressure laminate work surface with 1½" profile T-mold edge banding. All desks have a work surface with two grommets, one at each end, except help desks, which have a work surface with one grommet at the rectangular end. Two-drawer (file/file) and three-drawer (box/box/file) unitized pedestals consist of steel components. Pedestals incorporate a drawer interlock system to allow only one drawer per pedestal to open at one time. A core-removable lock secures drawers with one lock assembly ("gang locking"); one lock per pedestal. Riser blocks are made from ABS plastic and include an internal wire management chute; a riser block is situated between the work surface and each end panel or pedestal. Adjustable-height nylon feet.

Optional configurations include standard twin-wheel, locking casters, laminate and fabric screens. The column leg for use with L-configuration workstations having a peninsula return consists of welded steel components and an adjustable-height nylon glide. Metal surfaces are available with a powder coat finish.

DESKS											
PR2448			24"D x 48"W.	1575.00	551.25	535.50	480.38	456.75	441.00	418.95	5
PR2460			24"D x 60"W.	1628.00	569.80	553.52	496.54	472.12	455.84	433.05	5
Optional Configuration	<b>15</b> - Availal	ble with a 6	- 8 weeks lead time unless stated otherwise.								
Casters - Add "C" to model no. (e	e.g., PR2248	C).		50.00	17.50	17.00	15.25	14.50	14.00	13.30	

	SINGLE-PEDESTAL DESKS	S									
	Single-pedestal desk, box/box/t	file. Models are shippe	d with one pedestal for right- or left-side field instal	lation, as the cu	ustomer choos	es.					
,	PR2448P		24"W x 48"L.	2993.00	1047.55	1017.62	912.87	867.97	838.04	796.14	5
] [	PR2466P		24"W x 66"L.	3176.00	1111.60	1079.84	968.68	921.04	889.28	844.82	5
	PR2472P		24"W x 72"L.	3203.00	1121.05	1089.02	976.92	928.87	896.84	852.00	5
	PR3048P		30"W x 48"L.	3203.00	1121.05	1089.02	976.92	928.87	896.84	852.00	5
	PR3066P		30"W x 66"L.	3281.00	1148.35	1115.54	1000.71	951.49	918.68	872.75	5
	PR3072P	30"W x 72"L.	3308.00	1157.80	1124.72	1008.94	959.32	926.24	879.93	5	
	Optional Configuration										
	Casters - Add "C" to model no. (e 66"L sizes)	e.g., PR2248PC). (Only a	vailable on 24"W x 48"L, 24"W x 66"L, 24"W x	50.00	17.50	17.00	15.25	14.50	14.00	13.30	



DOUBLE-PEDESTAL DESKS												
	Double-pedestal desk, box/box	file and file	/file pedest	als.								
•	PR3060DP			30"W x 60"L.	4778.00	1672.30	1624.52	1457.29	1385.62	1337.84	1270.95	5
	PR3072DP			30"W x 72"L.	4830.00	1690.50	1642.20	1473.15	1400.70	1352.40	1284.78	5

CREDENZA DESKS												
Credenza desk, double-pedestal, box/box/file and file/file pedestals.												
PRC2460DP 24"Wx60"L 4568.00 1598.80 1553.12 1393.24 1324.72 1279.04 1215.09 5										5		
PRC2472DP			24"W x 72"L.	4725.00	1653.75	1606.50	1441.13	1370.25	1323.00	1256.85	5	
Optional Configurations - Available with a 6 - 8 weeks lead time unless stated otherwise.												
Casters - Add "C" to model no. (e	ers - Add "C" to model no. (e.g., PRC2460DPC).			50.00	17.50	17.00	15.25	14.50	14.00	13.30		

HELP DESKS	HELP DESKS											
Help desk, with radius on one end, a round grommet at the rectangular end of work surface.												
PRHD3060 30"Wx60"L. 1733.00 606.55 589.22 528.57 502.57 485.24 460.98 5												
PRHD3066 30"Wx 66"L. 1759.00 615.65 598.06 536.50 510.11 492.52 467.89 5												
Optional Configurations - Available with a 6 - 8 weeks lead time unless stated otherwise.												
Casters - Add "C" to model no. (e.g., PRHD3060C). 50.00 17.50 17.00 15.25 14.50 14.00 13.30												



<b>OFFICE &amp; AD</b>	MIN	ISTR	ATION FURNITURE						SOLD IN F	ULL CARTONS	S ONLY
				List Price	(Tailgate Net Price)						
	Quick	Classroom		F.O.B.	\$0-	\$1,001-	\$4,001-	\$15,001-	\$40,001-	\$100,001-	No. of Ctns.
Model No.	Ship	Basics	Description	Warehouse	\$1,000	\$4,000	\$15,000	\$40,000	\$100,000	\$250,000	Per Unit

#### **HELP DESKS WITH PEDESTALS**



Help desk with radius on one end, a round grommet at the rectangular end of work surface, box/box/file pedestal.												
PRHD3060P		30"Wx 60"L.	3255.00	1139.25	1106.70	992.78	943.95	911.40	865.83	5		
PRHD3066P         30"Wx 66"L         3281.00         1148.35         1115.54         1000.71         951.49         918.68         872.75         5												
PRHD3076P 30"Wx 76"L 3329.00 1165.15 1131.86 1015.35 965.41 932.12 885.51 5												
PRHD3082P		30"Wx 82"L.	3355.00	1174.25	1140.70	1023.28	972.95	939.40	892.43	5		
Optional Configurations - Available with a 6 - 8 weeks lead time unless stated otherwise.												
Casters - Add "C" to model no. (e.g., PRHD3060PC). (Only available on 30"W x 60"L, 30"W x 66"L sizes) 50.00 17.50 17.00 15.25 14.50 14.00 13.30												

#### **HELP DESKS WITH RETURNS**

Help desk with radius on one end, 24" x 45" return with pedestal, a round grommet at the rectangular end of work surface, and a round grommet on the end of the return, perforated modesty panel for desk work surface and return, file/file pedestal under desk, and box/box/file pedestal under the return. Models are shipped with two pedestals for field installation; one pedestal should be installed beneath the curved end of the help desk work surface and the other beneath the return work surface, as appropriate, to enable a right- or left-side return, as the customer chooses.



PRHDL3076R45		30"W x 76"L.	5166.00	1808.10	1756.44	1575.63	1498.14	1446.48	1374.16	8
PRHDL3082R45		30"W x 82"L.	5192.00	1817.20	1765.28	1583.56	1505.68	1453.76	1381.07	8

#### **HELP DESKS WITH PENINSULA RETURNS**

Help desk with radius on one end, 24" x 45" peninsula return, a round grommet at the rectangular end of desk work surface, perforated modesty panel for desk, box/box/file pedestal under desk. Models are shipped with one pedestal for right- or left-side field installation beneath the curved end of the help desk work surface, as the customer chooses.



>	PRHDL3076R45P		30"W x 76"L.	5166.00	1808.10	1756.44	1575.63	1498.14	1446.48	1374.16	8
	PRHDL3082R45P		30"W x 82"L.	5192.00	1817.20	1765.28	1583.56	1505.68	1453.76	1381.07	8

### L-CONFIGURATIONS DESKS WITH RETURNS

L-Configuration desk with return, box/box/file pedestal, 24" x 45" return, file/file pedestal. Models are shipped with two pedestals for field installation; one pedestal should be installed beneath the desk work surface and the other beneath the return work surface as appropriate to enable a right- or left-side return, as the customer chooses.

PRL3066R45		30"W x 66"L.	5119.00	1791.65	1740.46	1561.30	1484.51	1433.32	1361.65	8
PRL3072R45		30"W x 72"L.	5145.00	1800.75	1749.30	1569.23	1492.05	1440.60	1368.57	8

### L-CONFIGURATION DESKS WITH PENINSULA RETURNS


L-Configuration desk with peninsula return, box/box/file pedestal, 24" x 45" peninsula return with radiused end. Models are shipped with one pedestal for right- or left-side field installation beneath the desk work surface, as the customer chooses.



PRL3066R45P		30"W x 66"L	3596.00	1258.60	1222.64	1096.78	1042.84	1006.88	956.54	8
PRL3072R45P		30"Wx 72"L	3623.00	1268.05	1231.82	1105.02	1050.67	1014.44	963.72	8

SHROUDS										
PRLS		Leg shroud, formed steel, for use with Parameter desks and workstations with adjustable-height feet only, field-installed.	97.00	33.95	32.98	29.59	28.13	27.16	25.80	1
PRPS		Pedestal shroud, formed steel, for use with Parameter desks, workstations and stand-alone pedestals with adjustable-height feet only, field-installed.	122.00	42.70	41.48	37.21	35.38	34.16	32.45	1

Parameter Series continued on page 142.



OFFICE & AD	MIN	ISTR	RATION FURNITURE						SOLD IN F	FULL CARTONS	S ONLY
				List Price	(Tailgate Net Price)						
	Quick	Classroom		F.O.B.	\$0-	\$1,001-	\$4,001-	\$15,001-	\$40,001-	\$100,001-	No. of Ctns.
Model No.	Ship	Basics	Description	Warehouse	\$1,000	\$4,000	\$15,000	\$40,000	\$100,000	\$250,000	Per Unit

PARAMETER® SE	RIES continu	ued								
PEDESTALS WITH RIS	ER BLOCKS									
Fixed pedestal, adjustable-	height feet. 16½"W	x 24"D x 29½"H with riser blocks and locking file drawers	(for side-by-sid	e use with a Pa	arameter desk o	or workstation)	-			
PRMP1624RBBF		Box/box/file drawers.	1733.00	606.55	589.22	528.57	502.57	485.24	460.98	1
PRMP1624RFF		File/file drawers.	1733.00	606.55	589.22	528.57	502.57	485.24	460.98	1
PRMP1624RBBFC		Box/box/file drawers, twin-wheel locking casters.	1785.00	624.75	606.90	544.43	517.65	499.80	474.81	1
PRMP1624RFFC		File/file drawers, twin-wheel locking casters.	1785.00	624.75	606.90	544.43	517.65	499.80	474.81	1

MOBILE PEDESTALS	MOBILE PEDESTALS										
Mobile pedestal, twin-wheel locking casters, 15¾"W x 19½"D x 26½"H, locking drawers (for use beneath the work surface of selected Parameter desks and workstations)											
PRMP1620FFC			File/file drawers.	1418.00	496.30	482.12	432.49	411.22	397.04	377.19	1
PRMP1620BBFC			Box/box/file drawers.	1418.00	496.30	482.12	432.49	411.22	397.04	377.19	1

	DESKS WITH TRANSACT	DESKS WITH TRANSACTION STATION, ELEVATED RECTANGULAR FORWARD OVERHANG TOP, METAL SCREEN											
	Desk, transaction station with e	elevated recta	ngular forv	vard overhang top and metal screen. Models are a	lso available w	ith a fabric or la	aminate screen	1.					
>	PR2448T1			24"W x 48"L desktop; 48"L transaction top.	2310.00	808.50	785.40	704.55	669.90	646.80	614.46	9	
	PR2460T1	24"W x 60"L desktop; 60"L transaction top, metal screen.	2415.00	845.25	821.10	736.58	700.35	676.20	642.39	9			
	Optional Configuration	<b>ns</b> - Availabl	le with a 6	- 8 weeks lead time unless stated otherwise.									
	Laminate Screen (24"W x 48"L)	Laminate Screen (24"W x 48"L) - Add "L" to model no. (e.g., PR2448T1L).				10.50	10.20	9.15	8.70	8.40	7.98		
Laminate Screen (24"W x 60"L) - Add "L" to model no. (e.g., PR2460T1L).						10.50	10.20	9.15	8.70	8.40	7.98		
Fabric Screen - Add "F" to model no. (e.g., PR2448T1F). 500.00							170.00	152.50	145.00	140.00	133.00		

SINGLE-PEDESTAL	DESKS WITH TRANSA	CTION STATION, ELEVATED RECTANGULAR	FORWARD	OVERHANG	ТОР, МЕТА	L SCREEN				
Single-pedestal desk, ti	ansaction station with eleva	ted rectangular forward overhang top and metal scree	en. Models are a	also available v	vith a fabric or	laminate scree	n.			
PR2448RPT1		24"W x 48"L desktop; 48"L transaction top, right pedestal.	3833.00	1341.55	1303.22	1169.07	1111.57	1073.24	1019.58	9
PR2448LPT1		24"W x 48"L desktop; 48"L transaction top, left pedestal.	3833.00	1341.55	1303.22	1169.07	1111.57	1073.24	1019.58	9
PR2460RPT1		24"W x 60"L desktop; 60"L transaction top, right pedestal.	3938.00	1378.30	1338.92	1201.09	1142.02	1102.64	1047.51	9
PR2460LPT1		24"W x 60"L desktop; 60"L transaction top, left pedestal.	3938.00	1378.30	1338.92	1201.09	1142.02	1102.64	1047.51	9
PR2466RPT1		24"W x 66"L desktop; 66"L transaction top, right pedestal.	3990.00	1396.50	1356.60	1216.95	1157.10	1117.20	1061.34	9
PR2466LPT1		24"W x 66"L desktop; 66"L transaction top, left pedestal.	3990.00	1396.50	1356.60	1216.95	1157.10	1117.20	1061.34	9
PR2472RPT1		24"W x 72"L desktop; 72"L transaction top, right pedestal.	4043.00	1415.05	1374.62	1233.12	1172.47	1132.04	1075.44	9
PR2472LPT1		24"W x 72"L desktop; 72"L transaction top, left pedestal	4043.00	1415.05	1374.62	1233.12	1172.47	1132.04	1075.44	9
Optional Configu	rations - Available with	a 6 - 8 weeks lead time unless stated otherwise.					,	,		
Laminate Screen (24"W	x 48"L) - Add "L" to model no	(e.g., PR2448RPT1L).	30.00	10.50	10.20	9.15	8.70	8.40	7.98	
Laminate Screen (24"W	x 60"L, 24"W x 66"L, 24"W x	72"L) - Add "L" to model no. (e.g., PR2466RPT1L).	30.00	10.50	10.20	9.15	8.70	8.40	7.98	
Fabric Screen - Add "F" t	o model no. (e.g., PR2466LP1	T1F).	500.00	175.00	170.00	152.50	145.00	140.00	133.00	



<b>OFFICE &amp; AD</b>	MIN	ISTR	ATION FURNITURE						SOLD IN F	FULL CARTONS	S ONLY
				List Price	e (Tailgate Net Price)						
	Quick	Classroom		F.O.B.	\$0-	\$1,001-	\$4,001-	\$15,001-	\$40,001-	\$100,001-	No. of Ctns.
Model No.	Ship	Basics	Description	Warehouse	\$1,000	\$4,000	\$15,000	\$40,000	\$100,000	\$250,000	Per Unit

Fabric Screen - Add "F" to model no. (e.g., PRC2460DPT1F).

# DOUBLE-PEDESTAL CREDENZA DESKS WITH TRANSACTION STATION, ELEVATED RECTANGULAR FORWARD OVERHANG TOP, METAL SCREEN



	· · · · · · · · · · · · · · · · · · ·										
Credenza desk, double-pedestal, transaction station with elevated rectangular forward overhang top and metal screen. Models are also available with a fabric or laminate screen.											
PRC2460DPT1 24"W x 60"L desktop; 60"L transaction top. 5460.00 1911.00 1856.40 1665.30 1583.40 1528.80 1452.36 9											
PRC2472DPT1 24"W x 72"L desktop; 72"L transaction top. 5565.00 1947.75 1892.10 1697.33 1613.85 1558.20									1480.29	9	
Optional Configurations - Available with a 6 - 8 weeks lead time unless stated otherwise.											
aminate Screen - Add "L" to model no. (e.g., PRC2460DPT1L). 30.00 10.50 10.20 9.15 8.70 8.40 7.98											
Laminate Screen - Add "L" to model no. (e.g., PRC2460DPT1L). 30.00 10.50 10.20 9.15 8.70 8.40 7.98											

500.00

175.00

170.00

152.50

145.00

140.00

646.80

676.20

8 40

8.40

140.00

614.46

642.39

798

7.98

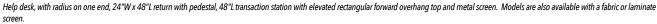
133.00

9

9

133.00

#### HELP DESKS WITH TRANSACTION STATION, ELEVATED RECTANGULAR FORWARD OVERHANG TOP, METAL SCREEN





screen.											
PRHDL3076RLT1		30"W x 76"L desktop; 48"L transaction top, left return.	5639.00	1973.65	1917.26	1719.90	1635.31	1578.92	1499.97	11	
PRHDL3076RRT1		30"W x 76"L desktop; 48"L transaction top, right return.	5639.00	1973.65	1917.26	1719.90	1635.31	1578.92	1499.97	11	
PRHDL3082RLT1		30"W x 82"L desktop; 48"L transaction top, left return.	5665.00	1982.75	1926.10	1727.83	1642.85	1586.20	1506.89	11	
PRHDL3082RRT1						1727.83	1642.85	1586.20	1506.89	11	
Optional Configurations - Available with a 6 - 8 weeks lead time unless stated otherwise.											
Laminate Screen - Add "L" to mo	30.00	10.50	10.20	9.15	8.70	8.40	7.98				
Fabric Screen - Add "F" to mode	abric Screen - Add "F" to model no. (e.g., PRHDL3076RLT1F).				170.00	152.50	145.00	140.00	133.00		

#### L-CONFIGURATION DESKS WITH TRANSACTION STATION, ELEVATED RECTANGULAR FORWARD OVERHANG TOP, METAL SCREEN

L-Configuration desk with return, 24"W x 48"L return with pedestal, 48"L transaction station with elevated rectangular forward overhang top and metal screen. Models are also available with a fabric or laminate screen.



Screen.										
PRL3066RLT1		30"W x 66"L desktop; 48"L transaction top, left return.	5591.00	1956.85	1900.94	1705.26	1621.39	1565.48	1487.21	12
PRL3066RRT1		30"W x 66"L desktop; 48"L transaction top, right return.	6143.00	2150.05	2088.62	1873.62	1781.47	1720.04	1634.04	11
PRL3072RLT1		30"W x 72"L desktop; 48"L transaction top, left return.	5618.00	1966.30	1910.12	1713.49	1629.22	1573.04	1494.39	11
PRL3072RRT1		30"W x 72"L desktop; 48"L transaction top, right return.	6169.00	2159.15	2097.46	1881.55	1789.01	1727.32	1640.95	11
Optional Configurations - Available with a 6 - 8 weeks lead time unless stated otherwise.										
Laminate Screen - Add "L" to model no. (e.g., PRL3066RLT1L).			30.00	10.50	10.20	9.15	8.70	8.40	7.98	
Fabric Screen - Add "F" to mode	abric Screen - Add "F" to model no. (e.g., PRL3066RLT1F).			175.00	170.00	152.50	145.00	140.00	133.00	

30.00

500.00

10.50

175.00

10.20

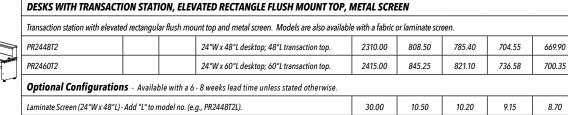
170.00

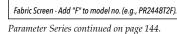
9.15

152.50

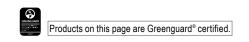
8.70

145.00





Laminate Screen (24"W x 60"L) - Add "L" to model no. (e.g., PR2460T2L).



<b>OFFICE &amp; AD</b>	MIN	ISTR	ATION FURNITURE						SOLD IN F	FULL CARTONS	S ONLY
				List Price	(Tailgate Net Price)						
	Quick	Classroom		F.O.B.	\$0-	\$1,001-	\$4,001-	\$15,001-	\$40,001-	\$100,001-	No. of Ctns.
Model No.	Ship	Basics	Description	Warehouse	\$1,000	\$4,000	\$15,000	\$40,000	\$100,000	\$250,000	Per Unit

# SINGLE-PEDESTAL DESKS WITH TRANSACTION STATION, ELEVATED RECTANGLE FLUSH MOUNT TOP, METAL SCREEN

Single-pedestal desk, transact	ion station with elevated	rectangular flush mount top and metal screen. Mo	dels are also a	vailable with a	fabric or lamin	ate screen.				
PR2448RPT2		24"W x 48"L desktop; 48"L transaction top, right pedestal	3833.00	1341.55	1303.22	1169.07	1111.57	1073.24	1019.58	9
PR2448LPT2		24"W x 48"L desktop; 48"L transaction top, left pedestal	3833.00	1341.55	1303.22	1169.07	1111.57	1073.24	1019.58	9
PR2460RPT2		24"W x 60"L desktop; 60"L transaction top, right pedestal	3938.00	1378.30	1338.92	1201.09	1142.02	1102.64	1047.51	9
PR2460LPT2		24"W x 60"L desktop; 60"L transaction top, left pedestal	3938.00	1378.30	1338.92	1201.09	1142.02	1102.64	1047.51	9
PR2466RPT2		24"W x 66"L desktop; 66"L transaction top, right pedestal.	3990.00	1396.50	1356.60	1216.95	1157.10	1117.20	1061.34	9
PR2466LPT2		24"W x 66"L desktop; 66"L transaction top, left pedestal.	3990.00	1396.50	1356.60	1216.95	1157.10	1117.20	1061.34	9
PR2472RPT2		24"W x 72"L desktop; 72"L transaction top, right pedestal.	4043.00	1415.05	1374.62	1233.12	1172.47	1132.04	1075.44	9
PR2472LPT2		24"W x 72"L desktop; 72"L transaction top, left pedestal.	4043.00	1415.05	1374.62	1233.12	1172.47	1132.04	1075.44	9
Optional Configurations - Available with a 6 - 8 weeks lead time unless stated otherwise.										
Laminate Screen (24"W x 48"L,	30.00	10.50	10.20	9.15	8.70	8.40	7.98			
Laminate Screen (24"W x 60"L,	30.00	10.50	10.20	9.15	8.70	8.40	7.98			
Fabric Screen - Add "F" to mode	ric Screen - Add "F" to model no. (e.g., PR2472RPT2F).				170.00	152.50	145.00	140.00	133.00	

DOUBLE-PEDESTAL CREDENZA DESKS WITH TRANSACTION STATION, ELEVATED RECTANGLE FLUSH MOUNT TOP, METAL SCREEN												
Double-pedestal credenza desk, transaction station with elevated rectangular flush mount top and metal screen. Models are also available with a fabric or laminate screen.												
PRC2460DPT2 24"W x 60"L desktop; 60"L transaction top. 5460.00 1911.00 1856.40 1665.30 1583.40 1528.80 1452.36 9												
PRC2472DPT2		24"W x 72"L desktop; 72"L transaction top.	5565.00	1947.75	1892.10	1697.33	1613.85	1558.20	1480.29	9		
Optional Configuration	<b>ns</b> - Available with a 6	- 8 weeks lead time unless stated otherwise.										
Laminate Screen - Add "L" to m	odel no. (e.g., PRC2460D	PT2L).	30.00	10.50	10.20	9.15	8.70	8.40	7.98			
Fabric Screen - Add "F" to mode	abric Screen - Add "F" to model no. (e.g., PRC2460DPT2F).				170.00	152.50	145.00	140.00	133.00			

HELP DESKS WITH TRANSA	HELP DESKS WITH TRANSACTION STATION, ELEVATED RECTANGLE FLUSH MOUNT TOP, METAL SCREEN											
Help desk with radius on one end	d, 24"W x 48"L returi	n with pedestal, 48"L transaction station with elevat	ed rectangular	flush mount to	p and metal so	reen. Models a	re also availab	le with a fabrio	or laminate so	reen.		
PRHDL3076RLT2		30"W x 76"L desktop; 48"L transaction top, left return.	5639.00	1973.65	1917.26	1719.90	1635.31	1578.92	1499.97	11		
PRHDL3076RRT2		30"W x 76"L desktop; 48"L transaction top, right return.	5639.00	1973.65	1917.26	1719.90	1635.31	1578.92	1499.97	11		
PRHDL3082RLT2		30"W x 82"L desktop; 48"L transaction top, left return.	5665.00	1982.75	1926.10	1727.83	1642.85	1586.20	1506.89	11		
PRHDL3082RRT2		30"W x 82"L desktop; 48"L transaction top, right return.	5665.00	1982.75	1926.10	1727.83	1642.85	1586.20	1506.89	11		
Optional Configurations	Optional Configurations - Available with a 6 - 8 weeks lead time unless stated otherwise.											
Laminate Screen - Add "L" to mode	Laminate Screen - Add "L" to model no. (e.g., PRHDL3076RRT2L).         30.00         10.50         10.20         9.15         8.70         8.40         7.98											
Fabric Screen - Add "F" to model no	o. (e.g., PRHDL3076R	LT2F).	500.00	175.00	170.00	152.50	145.00	140.00	133.00			

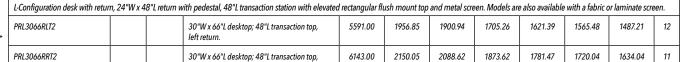




<b>OFFICE &amp; AD</b>	MIN	ISTR	RATION FURNITURE						SOLD IN F	FULL CARTONS	S ONLY
				List Price	(Tailgate Net Price)						
	Quick	Classroom		F.O.B.	\$0-	\$1,001-	\$4,001-	\$15,001-	\$40,001-	\$100,001-	No. of Ctns.
Model No.	Ship	Basics	Description	Warehouse	\$1,000	\$4,000	\$15,000	\$40,000	\$100,000	\$250,000	Per Unit

#### L-CONFIGURATION DESK WITH TRANSACTION STATION, ELEVATED RECTANGLE FLUSH MOUNT TOP, METAL SCREEN

right return.



right return. PRL3072RLT2 30"W x 72"L desktop; 48"L transaction top, 5618.00 1966.30 1910.12 1713.49 1629.22 1573.04 1494.39 11 30"W x 72"L desktop; 48"L transaction top, PRL3072RRT2 6169.00 2159.15 2097.46 1881.55 1789.01 1727.32 1640.95 11

Optional Configurations - Available with a 6 - 8 weeks lead time unless stated otherwise.

| Applicate Screen - Add "1" to model no. (e.g. PRHDI 3076RRT2I) 30.00 10.50 10.20 9.15 8.70 8.40 7.98

Laminate Screen - Add "L" to model no. (e.g., PRHDL3076RRT2L). 30.00 10.50 10.20 9.15 8.70 8.40 7.98 Fabric Screen - Add "F" to model no. (e.g., PRHDL3076RLT2F). 500.00 175.00 170.00 152.50 145.00 140.00 133.00

#### DESKS WITH TRANSACTION STATION, ELEVATED RIGHT HAND MONITOR RECESS TOP, METAL SCREEN Desk, transaction station with elevated right hand monitor recess top and metal screen. Models are also available with a fabric or laminate screen. PR2448T3 2310.00 808.50 9 24"W x 48"L desktop; 48"L transaction top. 785.40 704.55 669.90 646.80 614.46 PR2460T3 24"W x 60"L desktop; 60"L transaction top. 2415.00 845.25 821.10 736.58 700.35 676.20 642.39 9 Optional Configurations - Available with a 6 - 8 weeks lead time unless stated otherwise. Laminate Screen (24"W x 48"L) - Add "L" to model no. (e.g., PR2448T3L). 30.00 10.50 10.20 9.15 8.70 8.40 7.98 Laminate Screen (24"W x 60"L) - Add "L" to model no. (e.g., PR2460T3L). 30.00 10.50 10.20 9.15 8.70 8.40 7.98

500.00

175.00

170.00

152.50

145.00

140.00

133.00

	DESKS WITH TRANSACT	ION STATION, ELE	VATED LEFT HAND MONITOR RECESS TO	P, METAL S	CREEN	,					
	Desk, transaction station with e	elevated left hand moni	tor recess top and metal screen. Models are also av	ailable with a fa	abric or lamina	te screen.					
7	PR2448T4		24"W x 48"L desktop; 48"L transaction top.	2310.00	808.50	785.40	704.55	669.90	646.80	614.46	9
	PR2460T4		24"W x 60"L desktop; 60"L transaction top.	2415.00	845.25	821.10	736.58	700.35	676.20	642.39	9
_	Optional Configuration	<b>ns</b> - Available with a 6	- 8 weeks lead time unless stated otherwise.								
	Laminate Screen (24"W x 48"L)	Laminate Screen (24"W x 48"L) - Add "L" to model no. (e.g., PR2448T4L).				10.20	9.15	8.70	8.40	7.98	
	Laminate Screen (24"W x 60"L)	30.00	10.50	10.20	9.15	8.70	8.40	7.98			
	Fabric Screen - Add "F" to mode	l no. (e.g., PR2448T4F).		500.00	175.00	170.00	152.50	145.00	140.00	133.00	

Parameter Series continued on page 146.

Fabric Screen - Add "F" to model no. (e.g., PR2448T3F).





OFFICE &	OFFICE & ADMINISTRATION FURNITURE SOLD IN FULL CARTONS ONLY												
				List Price			(Tailgate	Net Price)					
	Quick	Classroom		F.O.B.	\$0-	\$1,001-	\$4,001-	\$15,001-	\$40,001-	\$100,001-	No. of Ctns.		
Model No.	Ship	Basics	Description	Warehouse	\$1.000	\$4.000	\$15,000	\$40.000	\$100.000	\$250,000	Per Unit		

# SINGLE-PEDESTAL DESKS WITH TRANSACTION STATION, ELEVATED RIGHT HAND MONITOR RECESS TOP, METAL SCREEN

Single-pedestal desk, transaction s	tation with elevated right hand monitor recess top and metal screen.	Models are also	available with	a fabric or lam	inate screen.				
PR2448RPT3	24"W x 48"L desktop; 48"L transaction top, single pedestal right.	3833.00	1341.55	1303.22	1169.07	1111.57	1073.24	1019.58	9
PR2448LPT3	24"W x 48"L desktop; 48"L transaction top, single pedestal left.	3833.00	1341.55	1303.22	1169.07	1111.57	1073.24	1019.58	9
PR2460RPT3	24"W x 60"L desktop; 60"L transaction top, single pedestal right.	3938.00	1378.30	1338.92	1201.09	1142.02	1102.64	1047.51	9
PR2460LPT3	24"W x 60"L desktop; 60"L transaction top, single pedestal left.	3938.00	1378.30	1338.92	1201.09	1142.02	1102.64	1047.51	9
PR2466RPT3	24"W x 66"L desktop; 66"L transaction top, single pedestal right.	3990.00	1396.50	1356.60	1216.95	1157.10	1117.20	1061.34	9
PR2466LPT3	24"W x 66"L desktop; 66"L transaction top, single pedestal left	3990.00	1396.50	1356.60	1216.95	1157.10	1117.20	1061.34	9
PR2472RPT3	24"W x 72"L desktop; 72"L transaction top, single pedestal right	4043.00	1415.05	1374.62	1233.12	1172.47	1132.04	1075.44	9
PR2472LPT3	24"W x 72"L desktop; 72"L transaction top, single pedestal left	4043.00	1415.05	1374.62	1233.12	1172.47	1132.04	1075.44	9
Optional Configurations	Available with a 6 - 8 weeks lead time unless stated otherwise.								
Laminate Screen (24"W x 48"L) - Add	d "L" to model no. (e.g., PR2448RPT3L).	30.00	10.50	10.20	9.15	8.70	8.40	7.98	
Laminate Screen (24"W x 60"L, 24"W x 66"L, 24"W x 72"L) - Add "L" to model no. (e.g., PR2460RPT3L).			10.50	10.20	9.15	8.70	8.40	7.98	
Fabric Screen - Add "F" to model no.	bric Screen - Add "F" to model no. (e.g., PR2448RPT3F).				152.50	145.00	140.00	133.00	

SINGLE-PEDESTAL DESKS	WITH TRANSACTION STATION, ELEVATED LEFT HAND M	ONITOR REC	ESS TOP, M	ETAL SCREE	:N				
Single-pedestal desk, transaction	station with elevated left hand monitor recess top and metal screen. N	lodels are also a	vailable with a	fabric or lamin	ate screen.				
PR2448RPT4	24"W x 48"L desktop; 48"L transaction top, single pedestal right	3833.00	1341.55	1303.22	1169.07	1111.57	1073.24	1019.58	9
PR2448LPT4	24"W x 48"L desktop; 48"L transaction top, single pedestal left	3833.00	1341.55	1303.22	1169.07	1111.57	1073.24	1019.58	9
PR2460RPT4	24"W x 60"L desktop; 60"L transaction top, single pedestal right	3938.00	1378.30	1338.92	1201.09	1142.02	1102.64	1047.51	9
PR2460LPT4	24"W x 60"L desktop; 60"L transaction top, single pedestal left.	3938.00	1378.30	1338.92	1201.09	1142.02	1102.64	1047.51	9
PR2466RPT4	24"W x 66"L desktop; 66"L transaction top, single pedestal right.	3990.00	1396.50	1356.60	1216.95	1157.10	1117.20	1061.34	9
PR2466LPT4	24"W x 66"L desktop; 66"L transaction top, single pedestal left.	3990.00	1396.50	1356.60	1216.95	1157.10	1117.20	1061.34	9
PR2472RPT4	24"W x 72"L desktop; 72"L transaction top, single pedestal right.	4043.00	1415.05	1374.62	1233.12	1172.47	1132.04	1075.44	9
PR2472LPT4	24"W x 72"L desktop; 72"L transaction top, single pedestal left.	4043.00	1415.05	1374.62	1233.12	1172.47	1132.04	1075.44	9
Optional Configurations	- Available with a 6 - 8 weeks lead time unless stated otherwise.								
Laminate Screen (24"W x 48"L) - A	ldd "L" to model no. (e.g., PR2448RPT4L).	30.00	10.50	10.20	9.15	8.70	8.40	7.98	
Laminate Screen (24"W x 60"L, 24	minate Screen (24"W x 60"L, 24"W x 66"L, 24"W x 72"L)- Add "L" to model no. (e.g., PR2460RPT4L).				9.15	8.70	8.40	7.98	
Fabric Screen - Add "F" to model n	o. (e.g., PR2472RPT4F).	500.00	175.00	170.00	152.50	145.00	140.00	133.00	

OFFICE & ADMINISTRATION FURNITURE SOLD IN FULL CARTONS ONLY											
				List Price	(Tailgate Net Price)						
	Quick	Classroom		F.O.B.	\$0-	\$1,001-	\$4,001-	\$15,001-	\$40,001-	\$100,001-	No. of Ctns.
Model No.	Ship	Basics	Description	Warehouse	\$1,000	\$4,000	\$15,000	\$40,000	\$100,000	\$250,000	Per Unit



Credenza desk, double-pedestal, transaction station with elevated right hand monitor recess top and metal screen. Models are also available with a fabric or laminate screen.

PRC2460DPT3 24"W x 60"L desktop; 60"L transaction top. 5460.00 1911.00 1856.40 1665.30 1583.40 1528.80 1452.36 9 PRC2472DPT3 1613.85 9 5565.00 1947.75 1697.33 1480.29 24"W x 72"L desktop; 72"L transaction top. 1892.10 1558.20

**Optional Configurations** - Available with a 6 - 8 weeks lead time unless stated otherwise.

Laminate Screen - Add "L" to model no. (e.g., PRC2460DPT3L). 30.00 10.50 10.20 9.15 8.40 7.98 8.70 Fabric Screen - Add "F" to model no. (e.g., PRC2460DPT3F). 500.00 175.00 170 00 152 50 145.00 140 00 133.00

#### DOUBLE-PEDESTAL CREDENZA DESKS WITH TRANSACTION STATION, ELEVATED LEFT HAND MONITOR RECESS TOP, METAL SCREEN Credenza desk, double-pedestal, transaction station with elevated left hand monitor recess top and metal screen. Models are also available with a fabric or laminate screen. PRC2460DPT4 9 24"W x 60"L desktop; 60"L transaction top. 5460.00 1911.00 1856.40 1665.30 1583.40 1528.80 1452.36 PRC2472DPT4 24"W x 72"L desktop; 72"L transaction top. 5565.00 1947.75 1892.10 1697.33 1613.85 1558.20 1480.29 9 Optional Configurations - Available with a 6 - 8 weeks lead time unless stated otherwise.

Laminate Screen - Add "L" to model no. (e.g., PRC2460DPT4L).	30.00	10.50	10.20	9.15	8.70	8.40	7.98	
Fabric Screen - Add "F" to model no. (e.g., PRC2460DPT4F).	500.00	175.00	170.00	152.50	145.00	140.00	133.00	

# HELP DESKS WITH TRANSACTION STATION, ELEVATED RIGHT HAND MONITOR RECESS TOP, METAL SCREEN

Help desk with radius on one end, 24"W x 48"L return with pedestal, 48"L transaction station with elevated right hand monitor recess top and metal screen. Models are also available with a fabric or laminate



Laminate Screen - Add "L" to model no. (e.g., PRHDL3076RLT3L).	30.00	10.50	10.20	9.15	8.70	8.40	7.98	
Fabric Screen - Add "F" to model no. (e.g., PRHDL3076RLT3F).	500.00	175.00	170.00	152.50	145.00	140.00	133.00	

#### HELP DESKS WITH TRANSACTION STATION, ELEVATED LEFT HAND MONITOR RECESS TOP, METAL SCREEN

Help desk with radius on one end, 24"W x 48"L return with pedestal, 48"L transaction station with elevated left hand monitor recess top and metal screen. Models are also available with a fabric or laminate screen.

	The production of the producti												
7	PRHDL3076RLT4		30"W x 76"L desktop; 48"L transaction top, left return.	5639.00	1973.65	1917.26	1719.90	1635.31	1578.92	1499.97	11		
لد	PRHDL3076RRT4		30"W x 76"L desktop; 48"L transaction top, right return.	5639.00	1973.65	1917.26	1719.90	1635.31	1578.92	1499.97	11		
	PRHDL3082RLT4		30"W x 82"L desktop; 48"L transaction top, left return.	5665.00	1982.75	1926.10	1727.83	1642.85	1586.20	1506.89	11		
	PRHDL3082RRT4		30"W x 82"L desktop; 48"L transaction top, right return.	5665.00	1982.75	1926.10	1727.83	1642.85	1586.20	1506.89	11		
	Optional Configuration	<b>ns</b> - Available with a c	6 - 8 weeks lead time unless stated otherwise.										
				I		1					I		

Laminate Screen - Add "L" to model no. (e.g., PRHDL3076RLT4L). 30.00 10.50 10.20 9.15 8.70 8.40 7.98 Fabric Screen - Add "F" to model no. (e.g., PRHDL3076RLT4F). 500.00 175.00 170.00 152.50 145.00 140.00 133.00

Parameter Series continued on page 148.



#### **OFFICE & ADMINISTRATION FURNITURE** SOLD IN FULL CARTONS ONLY List Price (Tailgate Net Price) Quick F.O.B. \$1,001-\$4,001-\$40,001-\$100,001-\$0-\$15,001-Model No. Basics Description Warehouse Ship \$40,000 \$100,000 \$250,000

PARAMETER® SERIES	continued								
L-CONFIGURATION DESKS	WITH TRANSACTION STATION, ELEVATED RIGHT HAN	D MONITOR I	RECESS TOP	, METAL SC	REEN				
L-Configuration desk with return, 2	4"W x 48"L return with pedestal, 48"L transaction station with eleva	ted right hand m	onitor recess to	p and metal so	reen. Models	are also availal	ble with a fabri	ic or laminate s	screen.
PRL3066RLT3	30"W x 66"L desktop; 48"L transaction top, left return.	5591.00	1956.85	1900.94	1705.26	1621.39	1565.48	1487.21	11
PRL3066RRT3	30"W x 66"L desktop; 48"L transaction top, right return.	6143.00	2150.05	2088.62	1873.62	1781.47	1720.04	1634.04	11
PRL3072RLT3	30"W x 72"L desktop; 48"L transaction top, left return.	5618.00	1966.30	1910.12	1713.49	1629.22	1573.04	1494.39	11
PRL3072RRT3	30"W x 72"L desktop; 48"L transaction top, right return.	6169.00	2159.15	2097.46	1881.55	1789.01	1727.32	1640.95	11
Optional Configurations	Available with a 6 - 8 weeks lead time unless stated otherwise.								
Laminate Screen - Add "L" to model	no. (e.g., PRL3066RLT3L).	30.00	10.50	10.20	9.15	8.70	8.40	7.98	
abric Screen - Add "F" to model no. (e.g., PRL3066RLT3F). 500.00 175.00 170.00 152.50 145.00 140.00 133.00									

L-CONFIGURATION DESKS WITH TRANSACTION STATION, ELEVATED LEFT HAND MONITOR RECESS TOP, METAL SCREEN													
L-Configuration desk with return, 24	"W x 48"L return with pedestal, 48"L transaction station with elevated	d left hand mor	nitor recess top	and metal scre	en. Models ar	e also available	e with a fabric	or laminate scr	een.				
PRL3066RLT4	30"W x 66"L desktop; 48"L transaction top, left return.	5591.00	1956.85	1900.94	1705.26	1621.39	1565.48	364.42	11				
PRL3066RRT4 30"W x 66"L desktop; 48"L transaction top, right return. 6143.00 2150.05 2088.62 1873.62 1781.47 1720.04 1634.04													
PRL3072RLT4	30"W x 72"L desktop; 48"L transaction top, left return.	5618.00	1966.30	1910.12	1713.49	1629.22	1573.04	1494.39	11				
PRL3072RRT4	30"W x 72"L desktop; 48"L transaction top, right return.	6169.00	2159.15	2097.46	1881.55	1789.01	1727.32	1640.95	11				
Optional Configurations	Available with a 6 - 8 weeks lead time unless stated otherwise.												
Laminate Screen - Add "L" to model n	o. (e.g., PRL3066RLT4L).	30.00	10.50	10.20	9.15	8.70	8.40	7.98					
Fabric Screen - Add "F" to model no. (e.g., PRL3066RL74F).         500.00         175.00         170.00         152.50         145.00         140.00         133.00													

DESKS WITH TRANSACT	DESKS WITH TRANSACTION STATION, ELEVATED CRESCENT TOP, METAL SCREEN												
Desk, transaction station with elevated crescent top and metal screen. Models are also available with a fabric or laminate screen.													
PR2448T5 24"W x 48"L desktop; 48"L transaction top 2310.00 808.50 785.40 704.55 669.90 646.80 614.46 9													
PR2460T5 24"W x 60"L desktop; 60"L transaction top 2415.00 845.25 821.10 736.58 700.35 676.20 642.39 9										9			
Optional Configuration	<b>ns</b> - Available with a	6 - 8 weeks lead time unless stated otherwise.											
Laminate Screen (24"W x 48"L)	- Add "L" to model no.	e.g., PR2448T5L).	30.00	10.50	10.20	9.15	8.70	8.40	7.98				
Laminate Screen (24"W x 60"L)	Laminate Screen (24"W x 60"L) - Add "L" to model no. (e.g.,PR2460T5L).				10.20	9.15	8.70	8.40	7.98				
Fabric Screen - Add "F" to mode	Fabric Screen - Add "F" to model no. (e.g., PR244875F). 500.00 175.00 170.00 152.50 145.00 140.00 133.00												

148

<b>OFFICE &amp; AD</b>	OFFICE & ADMINISTRATION FURNITURE SOLD IN FULL CARTONS ONLY											
				List Price	(Tailgate Net Price)							
	Quick	Classroom		F.O.B.	\$0-	\$1,001-	\$4,001-	\$15,001-	\$40,001-	\$100,001-	No. of Ctns.	
Model No.	Ship	Basics	Description	Warehouse	\$1,000	\$4,000	\$15,000	\$40,000	\$100,000	\$250,000	Per Unit	

# SINGLE-PEDESTAL DESKS WITH TRANSACTION STATION, ELEVATED CRESCENT TOP, METAL SCREEN



Single-pedestal desk, transac	tion station with elevated	l crescent top and metal screen. Models are also av	ailable with a f	abric or lamina	nte screen.					
PR2448RPT5		24"W x 48"L desktop; 48"L transaction top, right pedestal	3833.00	1341.55	1303.22	1169.07	1111.57	1073.24	1019.58	9
PR2448LPT5		24"W x 48"L desktop; 48"L transaction top, left pedestal	3833.00	1341.55	1303.22	1169.07	1111.57	1073.24	1019.58	9
PR2460RPT5		24"W x 60"L desktop; 60"L transaction top, right pedestal	3938.00	1378.30	1338.92	1201.09	1142.02	1102.64	1047.51	9
PR2460LPT5		24"W x 60"L desktop; 60"L transaction top, left pedestal	3938.00	1378.30	1338.92	1201.09	1142.02	1102.64	1047.51	9
PR2466RPT5		24"W x 66"L desktop; 66"L transaction top, right pedestal	3990.00	1396.50	1356.60	1216.95	1157.10	1117.20	1061.34	9
PR2466LPT5		24"W x 66"L desktop; 66"L transaction top, left pedestal	3990.00	1396.50	1356.60	1216.95	1157.10	1117.20	1061.34	9
PR2472RPT5		24"W x 72"L desktop; 72"L transaction top, right pedestal	4043.00	1415.05	1374.62	1233.12	1172.47	1132.04	1075.44	9
PR2472LPT5		24"W x 72"L desktop; 72"L transaction top, left pedestal	4043.00	1415.05	1374.62	1233.12	1172.47	1132.04	1075.44	9
Optional Configuration	ons - Available with a 6	- 8 weeks lead time unless stated otherwise.								
Laminate Screen (24"W x 48"	minate Screen (24"W x 48"L) - Add "L" to model no. (e.g., PR2448RPT5L).			10.50	10.20	9.15	8.70	8.40	7.98	
Laminate Screen (24"W x 60"	inate Screen (24"W x 60"L, 24"W x 66"L, 24"W x 72"L) - Add "L" to model no. (e.g., PR2472RPT5L).			10.50	10.20	9.15	8.70	8.40	7.98	
Fabric Screen - Add "F" to mod	Screen - Add "F" to model no. (e.g., PR2472LPTSF).				170.00	152.50	145.00	140.00	133.00	

	DOUBLE-PEDESTAL CREDENZA DESKS WITH TRANSACTION STATION, ELEVATED CRESCENT TOP, METAL SCREEN											
	Credenza desk, double-pedestal, transaction station with elevated crescent top and metal screen. Models are also available with a fabric or laminate screen.											
. [	PRC2460DPT5 24"W x 60"L desktop; 60"L transaction top. 5460.00 1911.00 1856.40 1665.30 1583.40 1528.80 1452.36 9											
	PRC2472DPT5 24"W x 72"L desktop; 72"L transaction top. 5565.00 1947.75 1892.10 1697.33 1613.85 1558.20 1480.29 9											
	Optional Configuration	<b>15</b> - Availab	le with a 6	- 8 weeks lead time unless stated otherwise.								
	Laminate Screen - Add "L" to mo	del no. (e.g.,	PRC2472Di	PT5L).	30.00	10.50	10.20	9.15	8.70	8.40	7.98	
	Fabric Screen - Add "F" to model no. (e.g., PRC2460DPT5F).         500.00         175.00         170.00         152.50         145.00         140.00         133.00											

# HELP DESKS WITH TRANSACTION STATION, ELEVATED CRESCENT TOP, METAL SCREEN

			<u> </u>		•					laminate scree	
PRHDL3076RLT5			30"W x 76"L desktop; 48"L transaction top, left return.	5639.00	1973.65	1917.26	1719.90	1635.31	1578.92	1499.97	11
PRHDL3076RRT5			30"W x 76"L desktop; 48"L transaction top, right return.	5639.00	1973.65	1917.26	1719.90	1635.31	1578.92	1499.97	11
PRHDL3082RLT5			30"W x 82"L desktop; 48"L transaction top, left return.	5665.00	1982.75	1926.10	1727.83	1642.85	1586.20	1506.89	11
PRHDL3082RRT5			30"W x 82"L desktop; 48"L transaction top, right return.	5665.00	1982.75	1926.10	1727.83	1642.85	1586.20	1506.89	11
Optional Configuration	<b>IS</b> - Availabl	le with a 6	- 8 weeks lead time unless stated otherwise.								
Laminate Screen - Add "L" to mo	del no. (e.g., I	PRHDL307	SRLT5L).	30.00	10.50	10.20	9.15	8.70	8.40	7.98	
	PRHDL3076RRT5  PRHDL3082RLT5  PRHDL3082RRT5  Optional Configuration	PRHDL3076RRT5  PRHDL3082RLT5  PRHDL3082RRT5  Optional Configurations - Availab.	PRHDL3076RRT5  PRHDL3082RLT5  PRHDL3082RRT5  Optional Configurations - Available with a 6	Ieft return.	left return.  PRHDL3076RRT5  30"W x 76"L desktop; 48"L transaction top, right return.  PRHDL3082RLT5  30"W x 82"L desktop; 48"L transaction top, left return.  PRHDL3082RRT5  30"W x 82"L desktop; 48"L transaction top, right return.  5665.00  Optional Configurations - Available with a 6 - 8 weeks lead time unless stated otherwise.	left return.		left return.	left return.	left return.   30"W x 76"L desktop; 48"L transaction top, right return.   5639.00   1973.65   1917.26   1719.90   1635.31   1578.92	left return.

500.00

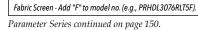
175.00

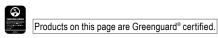
170.00

152.50

145.00 140.00

133.00





<b>OFFICE &amp; AD</b>	MIN	ISTR	RATION FURNITURE						SOLD IN F	ULL CARTONS	S ONLY
				List Price	(Tailgate Net Price)						
	Quick	Classroom		F.O.B.	\$0-	\$1,001-	\$4,001-	\$15,001-	\$40,001-	\$100,001-	No. of Ctns.
Model No.	Ship	Basics	Description	Warehouse	\$1,000	\$4,000	\$15,000	\$40,000	\$100,000	\$250,000	Per Unit

# L-CONFIGURATION DESKS WITH TRANSACTION STATION, ELEVATED CRESCENT TOP, METAL BACK

L-Configuration desk with return, 24"W x 48"L return, 48"L transaction station with elevated crescent top and metal screen. Models are also available with a fabric or laminate screen.

L-Configuration desk with retur	guration desk with return, 24"W x 48"L return, 48"L transaction station with elevated crescent top and metal screen. Models are also available with a fabric or laminate screen.										
PRL3066RLT5		30"W x 66"L desktop; 48"L transaction top, left return.	5591.00	1956.85	1900.94	1705.26	1621.39	1565.48	1487.21	11	
PRL3066RRT5		30"W x 66"L desktop; 48"L transaction top, right return.	6143.00	2150.05	2088.62	1873.62	1781.47	1720.04	1634.04	11	
PRL3072RLT5		30"W x 72"L desktop; 48"L transaction top, left return.	5618.00	1966.30	1910.12	1713.49	1629.22	1573.04	1494.39	1	
PRL3072RRT5		30"W x 72"L desktop; 48"L transaction top, right return.	6169.00	2159.15	2097.46	1881.55	1789.01	1727.32	1640.95	11	
Optional Configuration	<b>1S</b> - Available with a	6 - 8 weeks lead time unless stated otherwise.									
Laminate Screen - Add "L" to mo	aminate Screen - Add "L" to model no. (e.g., PRL3066RLT5L).				10.20	9.15	8.70	8.40	7.98		
Fabric Screen - Add "F" to model	no. (e.g., PRL3066RLT	5F).	500.00	175.00	170.00	152.50	145.00	140.00	133.00		

#### **DESKS, OVERHEAD UNIT**

Desk, overhead unit with no screen. Models can be outfilled with an optional laminate screen, metal screen, metal screen with WorkRail or fabric screen; model numbers for optional screen as shown on page 181 of this document.

PR24480		24"W x 48"L, overhead unit with one door.	3150.00	1102.50	1071.00	960.75	913.50	882.00	837.90	7
PR24600		24"W x 60"L, overhead unit with two doors.	3255.00	1139.25	1106.70	992.78	943.95	911.40	865.83	7

#### SINGLE-PEDESTAL DESKS, OVERHEAD UNIT

Single-pedestal desk, overhead unit with no screen, box/box/file. Models can be outfilled with an optional laminate screen, metal screen with WorkRail or fabric screen; model numbers for optional screen as shown on page 181 of this document.

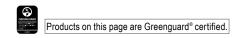


### DOUBLE-PEDESTAL CREDENZA DESKS, OVERHEAD UNIT WITH TWO DOORS

Double-pedestal credenza desk, overhead unit with no screen, two doors, box/box/file and file/file pedestals with lock. Models can be outfilled with an optional laminate screen, metal screen, metal screen with WorkRail or fabric screen: model numbers for optional screen as shown on page 181 of this document.

Workhall of labile screen, mode	ei iiuiiibeis	ιοι οριιοπα	screen as snown on page 101 or this document.								
PRC2460DPO			24"W x 60"L.	6300.00	2205.00	2142.00	1921.50	1827.00	1764.00	1675.80	7
PRC2472DPO			24"W x 72"L.	6405.00	2241.75	2177.70	1953.53	1857.45	1793.40	1703.73	7





#### **OFFICE & ADMINISTRATION FURNITURE** SOLD IN FULL CARTONS ONLY List Price (Tailgate Net Price) Quick Classroom F.O.B. \$0-\$1.001-\$4.001-\$15.001-\$40,001 \$100.001-Model No. Basics Description Warehouse \$1.000 \$15,000 \$40,000 \$100,000

#### **PARAMETER® SERIES continued**

#### HELP DESKS, OVERHEAD UNIT WITH ONE DOOR

Help desk with radius on one end, 24"W x 48"L return with pedestal, 48"L overhead unit with no screen, one door, a round grommet at the rectangular end of top, and a round grommet on the end of the return, perforated modesty panel for desk top and return, file/file under desk, and box/box/file pedestal under the return. Models can be outfilled with an optional laminate screen, metal screen with WorkRail or fabric screen; model numbers for optional screen as shown on page 181 of this document.



PRHDL3076RLO		30"W x 76"L, left return	6374.00	2230.90	2167.16	1944.07	1848.46	1784.72	1695.48	10
PRHDL3076RRO		30"W x 76"L, right return	6925.00	2423.75	2354.50	2112.13	2008.25	1939.00	1842.05	10
PRHDL3082RLO		30"W x 82"L, left return	6400.00	2240.00	2176.00	1952.00	1856.00	1792.00	1702.40	10
PRHDL3082RRO		30"W x 82"L, right return	6951.00	2432.85	2363.34	2120.06	2015.79	1946.28	1848.97	10

### L-CONFIGURATION, OVERHEAD UNITS WITH ONE DOOR

L-Configuration desk with return, 24"W x 48"L return, 48"L overhead unit with no screen, one door, box/box/file, file/file. Models can be outfilled with an optional laminate screen, metal screen with WorkRail or fabric screen; model numbers for optional screen as shown on page 181 of this document.



PRL3066RLO		30"W x 66"L, left return	6326.00	2214.10	2150.84	1929.43	1834.54	1771.28	1682.72	10
PRL3066RRO		30"W x 66"L, right return	6878.00	2407.30	2338.52	2097.79	1994.62	1925.84	1829.55	10
PRL3072RLO		30"W x 72"L, left return	6353.00	2223.55	2160.02	1937.67	1842.37	1778.84	1689.90	10
PRL3072RRO		30"W x 72"L, right return	6904.00	2416.40	2347.36	2105.72	2002.16	1933.12	1836.46	10

LAMINATE SCREENS (FOR DESKS AND WORKSTATIONS WITH OVERHEAD UNITS)											
PROSL48		48" laminate screen, high-pressure laminate surface on both sides.	205.00	71.75	69.70	62.53	59.45	57.40	54.53	1	
PROSL60		60" laminate screen, high-pressure laminate surface on both sides.	231.00	80.85	78.54	70.46	66.99	64.68	61.45	1	
PROSL66		66" laminate screen, high-pressure laminate surface on both sides.	268.00	93.80	91.12	81.74	77.72	75.04	71.29	1	
PROSL72		72" laminate screen, high-pressure laminate surface on both sides.	294.00	102.90	99.96	89.67	85.26	82.32	78.20	1	

METAL SCREENS (FOR D	METAL SCREENS (FOR DESKS AND WORKSTATIONS WITH OVERHEAD UNITS)										
PROSM48			48" metal screen.	173.00	60.55	58.82	52.77	50.17	48.44	46.02	1
PROSM60			60" metal screen.	200.00	70.00	68.00	61.00	58.00	56.00	53.20	1
PROSM66			66" metal screen.	236.00	82.60	80.24	71.98	68.44	66.08	62.78	1
PROSM72			72" metal screen.	263.00	92.05	89.42	80.22	76.27	73.64	69.96	1

METAL SCREENS WITH WORKRAILS (FOR DESKS AND WORKSTATIONS WITH OVERHEAD UNITS)											
PROSMW48			48" metal screen with WorkRail.	194.00	67.90	65.96	59.17	56.26	54.32	51.60	1
PROSMW60			60" metal screen with WorkRail.	221.00	77.35	75.14	67.41	64.09	61.88	58.79	1
PROSMW66			66" metal screen with WorkRail.	257.00	89.95	87.38	78.39	74.53	71.96	68.36	1
PROSMW72			72" metal screen with WorkRail.	397.00	138.95	134.98	121.09	115.13	111.16	105.60	1

FABRIC SCREENS (FOR DESKS AND WORKSTATIONS WITH OVERHEAD UNITS)												
PROSF48			48" fabric screen.	698.00	244.30	237.32	212.89	202.42	195.44	185.67	1	
PROSF60			60" fabric screen.	725.00	253.75	246.50	221.13	210.25	203.00	192.85	1	
PROSF66			66" fabric screen.	761.00	266.35	258.74	232.11	220.69	213.08	202.43	1	
PROSF72			72" fabric screen.	788.00	275.80	267.92	240.34	228.52	220.64	209.61	1	

Parameter Series continued on page 152.

# **OFFICE & ADMINISTRATION FURNITURE**

SOLD IN FULL CARTONS ONLY

				List Price			(Tailgate I	Net Price)			
	Quick	Classroom		F.O.B.	\$0- \$1,001- \$4,001- \$15,001- \$40,001- \$100,001-					No. of Ctns.	
Model No.	Ship	Basics	Description	Warehouse	\$1,000	\$4,000	\$15,000	\$40,000	\$100,000	\$250,000	Per Unit

#### PARAMETER® SERIES continued

#### L-CONFIGURATION CURVED-CORNER HELP DESKS

L-Configuration curved-corner help desk with curved-corner return, 1//" laminated curved-corner help desk work surface with radius on one end, 1 grommet at the rectangular end of the work surface, file/file, 24" x 39" x 1//s" laminated curved-corner return work surface, 1 grommet, box/box/file.

PRHDL3076CR39L		30"W x 76"L, left return.	5166.00	1808.10	1756.44	1575.63	1498.14	1446.48	1374.16	9
PRHDL3076CR39R		30"W x 76"L, right return.	5166.00	1808.10	1756.44	1575.63	1498.14	1446.48	1374.16	8
PRHDL3082CR39L		30"W x 82"L, left return.	5192.00	1817.20	1765.28	1583.56	1505.68	1453.76	1381.07	9
PRHDL3082CR39R		30"W x 82"L, right return.	5192.00	1817.20	1765.28	1583.56	1505.68	1453.76	1381.07	9

#### L-CONFIGURATION NOTCHED-CORNER HELP DESKS

L-Configuration notched-corner help desk with notched-corner return, 1½" laminated notched-corner help desk work surface with radius on one end, 1 grommet at the rectangular end of the work surface, file/file, 24" x 39" x 1½" laminated notched-corner return work surface, 1 grommet, box/box/file.

>	PRHDL3076NR39L		30"W x 76"L, left return.	5166.00	1808.10	1756.44	1575.63	1498.14	1446.48	1374.16	8
	PRHDL3076NR39R		30"W x 76"L, right return.	5166.00	1808.10	1756.44	1575.63	1498.14	1446.48	1374.16	8
	PRHDL3082NR39L		30"W x 82"L, left return.	5192.00	1817.20	1765.28	1583.56	1505.68	1453.76	1381.07	8
	PRHDL3082NR39R		30"W x 82"L, right return.	5192.00	1817.20	1765.28	1583.56	1505.68	1453.76	1381.07	8

#### L-CONFIGURATION CURVED-CORNER DESKS

L-Configuration notched-corner desk with notched-corner return, 11/4" laminated notched-corner desk work surface, 1 grommet at each end of the work surface, file/file, 24" x 39" x 11/4" laminated notched-corner return work surface, 1 grommet, box/box/file.

>	PRL3066CR39L		30"W x 66"L, left return.	5119.00	1791.65	1740.46	1561.30	1484.51	1433.32	1361.65	8
	PRL3066CR39R		30"W x 66"L, right return.	5119.00	1791.65	1740.46	1561.30	1484.51	1433.32	1361.65	8
	PRL3072CR39L		30"W x 72"L, left return.	5145.00	1800.75	1749.30	1569.23	1492.05	1440.60	1368.57	9
	PRL3072CR39R		30"W x 72"L, right return.	5145.00	1800.75	1749.30	1569.23	1492.05	1440.60	1368.57	9

#### L-CONFIGURATION NOTCHED-CORNER DESKS

L-Configuration notched-corner desk with side notched-corner return, 11/2" laminated notched-corner desk work surface, 1 grommet at each end of the work surface, file/file, 24" x 39" x 11/2" laminated notched-corner return work surface, 1 grommet, box/box/file.

_	PRL3066NR39L		30"W x 66"L, left return.	5119.00	1791.65	1740.46	1561.30	1484.51	1433.32	1361.65	8	
	PRL3066NR39R		30"W x 66"L, right return.	5119.00	1791.65	1740.46	1561.30	1484.51	1433.32	1361.65	8	
	PRL3072NR39L		30"W x 72"L, left return.	5145.00	1800.75	1749.30	1569.23	1492.05	1440.60	1368.57	8	
	PRL3072NR39R		30"W x 72"L, right return.	5145.00	1800.75	1749.30	1569.23	1492.05	1440.60	1368.57	8	

### L-CONFIGURATION NO-PEDESTAL DESKS

L-Configuration no-pedestal desk with return, 11/2" laminated desk work surface, 1 grommet at each end of the work surface, 24" x 45" x 11/2" laminated return work surface, 1 grommet, box/box/file. Models are shipped with one pedestal for right- or left-side field installation beneath the return work surface, as the customer chooses.

	-									
PRL3066NPR45		30"W x 66"L.	5119.00	1791.65	1740.46	1561.30	1484.51	1433.32	1361.65	8
PRL3072NPR45		30"W x 72"L.	5145.00	1800.75	1749.30	1569.23	1492.05	1440.60	1368.57	8

### **U-CONFIGURATION HELP DESK**

U-Configuration help desk with bridge and second desk, 30" x 82" help desk work surface with radius on one end, 24" x 45" bridge work surface, 24" x 72" second desk work surface, 1½" laminated work surfaces, a round grommet at the rectangular end of help desk work surface, and a round grommet at each end of the 24" x 72" work surface, perforated modesty panel for each work surface, file/file under help desk, box/box/file under 24" x 72" desk.

7	PRU3082HD		30"W x 82"L.	6872.00	2405.20	2336.48	2095.96	1992.88	1924.16	1827.95	11
											1 1

# **WIRE MANAGEMENT PANELS**

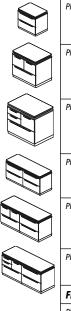
Wire management panels facilitate the routing of cables and wires beneath selected Parameter desks. Parameter wire management panels are available in models with 22", 28", and 40" lengths. Wire management panels are constructed of a body, and hinged door, both of which consist of cold-rolled steel. Parameter wire management panels are designed for attachment to the underside Parameter desk tops. Parameter wire panels have a powder coat finish. Parameter wire management panels are 9%" high with cable trough.

		<u> </u>								
PRWMP22		22"L	383.00	134.05	130.22	116.82	111.07	107.24	101.88	1
PRWMP28		28"L	394.00	137.90	133.96	120.17	114.26	110.32	104.80	1
PRWMP40		40"L	454.00	158.90	154.36	138.47	131.66	127.12	120.76	1

#### **OFFICE & ADMINISTRATION FURNITURE** SOLD IN FULL CARTONS ONLY List Price (Tailgate Net Price) Quick Classroom F.O.B. \$0-\$1 001-\$4 001-\$15,001 \$40,001 \$100 001-Model No. Ship Basics Description Warehouse \$1,000 \$40,000 \$100,000

#### **FILE CREDENZAS**

File credenzas include 32%" wide (single file credenzas) & 64" wide (double file credenzas) models with two drawer (lateral/lateral), three drawer (file/file/lateral), or four drawer (box/box/file/lateral) configurations. Models are available with an 1½" thick particleboard-core high-pressure laminate top with 1½" profile T-mold edge banding. Tops include threaded inserts for a secure connection to the cabinet. The file credenza's unitized cabinet consists of welded steel components. Lateral drawers interlock system to allow only one lateral drawer per unit to open at one time. The file credenzas are equipped with full-suspension steel ball-bearing slides on all file and box drawers. A core-removable lock secures drawers with one lock assembly ("gang locking"); one lock per unit. Riser blocks are be made from ABS plastic and include an internal wire management chute; a riser block is situated between the top and each end panel or pedestal. The file credenzas are equipped with full-extension heavy-duty steel ball-bearing slides on all lateral drawers. A counter weight is installed in each unit to help prevent tipping when drawers are fully extended. An optional conversion bar kit, consisting of four powder coated steel bars, enables Parameter file credenza lateral drawers to accommodate legal size and letter size documents from front to back, rather than from side to side. For an optional conversion bar kit, specify model CBKLF. An optional drawer divider kit, consisting of one steel drawer divider, is available to help organize Parameter file credenza lateral drawers. For an optional drawer divider kit, specify model S3LFDD. A Keyed-Alike option is available for Parameter file credenzas. By choosing the Keyed-Alike option, customers can purchase lock cores for multiple Parameter file credenza units, and for other selected Virco models with locks, that open by means of a sincle key. Adjustable-height nylon feet. Metal surfaces are available with a powder coat finish.



PRFC321	Single, 32%:"W x 23"D x 29%"H. This unit has two lateral drawers.	2835.00	992.25	963.90	864.68	822.15	793.80	754.11	3
PRFC322	Single, 32%:"Wx 23"Dx 29%"H. This unit has one lateral drawer and two file drawers.	2835.00	992.25	963.90	864.68	822.15	793.80	754.11	3
PRFC323	Single, 32%:"W x 23"D x 29%"H. This unit has one lateral drawer, one file drawer and two box drawers.	2835.00	992.25	963.90	864.68	822.15	793.80	754.11	3
PRFC641	Double, 64"W x 23"D x 29½"H. This unit has four lateral drawers.	5670.00	1984.50	1927.80	1729.35	1644.30	1587.60	1508.22	4
PRFC642	Double, 64"W x 23"D x 29%"H. This unit has three lateral drawers and two file drawers.	5670.00	1984.50	1927.80	1729.35	1644.30	1587.60	1508.22	4
PRFC643	Double, 64"W x 23"D x 29½"H. This unit has three lateral drawers, one file drawer and two box drawers.	5670.00	1984.50	1927.80	1729.35	1644.30	1587.60	1508.22	4
FILE CREDENZAS WITH OVE	RHEAD UNITS				l.				
PRFC6410	Double, 64"W x 23%"D x 64"H, overhead unit with two doors. This unit has four lateral drawers.	7770.00	2719.50	2641.80	2369.85	2253.30	2175.60	2066.82	6
PRFC6420	Double, 64"W x 23%"D x 64"H, overhead unit with two doors. This unit has three lateral drawers and two file drawers.	7770.00	2719.50	2641.80	2369.85	2253.30	2175.60	2066.82	6
PRFC6430	Double, 64"W x 23%"D x 64"H, overhead unit with two doors. This unit has three lateral drawers, one file drawer and two box drawers.	7770.00	2719.50	2641.80	2369.85	2253.30	2175.60	2066.82	6
PROSF64	64" fabric screen, for use with models PRFC6410, PRFC6420 & PRFC6430.	735.00	257.25	249.90	224.18	213.15	205.80	195.51	1
PROSL64	64" laminate screen, high-pressure laminate surface on both sides, for use with models PRFC6410, PRFC6420 & PRFC6430.	242.00	84.70	82.28	73.81	70.18	67.76	64.37	1
PROSM64	64" metal screen, for use with models PRFC6410, PRFC6420 & PRFC6430.	210.00	73.50	71.40	64.05	60.90	58.80	55.86	1
PROSMW64	64" metal screen with WorkRail, for use with models PRFC6410, PRFC6420 & PRFC6430.	231.00	80.85	78.54	70.46	66.99	64.68	61.45	1
Optional Accessories									
CBKLF	Conversion Bar Kit, four powder coated steel bars enables lateral files to accommodate legal size and letter size documents from front to back, rather than from side to side.	72.00	25.20	24.48	21.96	20.88	20.16	19.15	1
53LFDD	Drawer Divider Kit, steel drawer divider.	32.00	11.20	10.88	9.76	9.28	8.96	8.51	1
53FKEY	Keyed-alike lock core tumbler; includes 2 keys; one change-out control key for each keyed- alike area.	139.00	48.65	47.26	42.40	40.31	38.92	36.97	1
ММКЕУ	Master key for keyed-alike lock core. (includes two keys).	29.00	10.15	9.86	8.85	8.41	8.12	7.71	1

IMPORTANT: When ordering, indicate the number of keyed-alike cores by referencing the number in terms of a "pack." For example, if you want all the locks in a room keyed-alike, count the number of locks and indicate that number next to the model number as a pack (i.e. 53FKEY-8). You would receive 8 lock core tumblers with the same code, 2 keys for each lock, and 1 change-out control key. You will receive one change-out control key for each keyed-alike area.

- Laminate, banding and frame finish colors are listed on pages viii-ix. The modesty panel is only available with a Silver Mist powder coat finish.
- To order, specify the model number, top, banding and frame finish color codes (e.g., PR3048P-MHG682BLK01-BLK01).



#### **OFFICE & ADMINISTRATION FURNITURE** SOLD IN FULL CARTONS ONLY List Price (Tailgate Net Price) Quick Classroom F.O.B. \$0-\$1 001-\$4 001-\$15 001-\$40 001-\$100 001-Ctns. Model No. Ship Basics Description Warehouse \$100,000 \$250,000

### **TEXT® SERIES - Help Desks**

Tubular steel frame. Models are available with an 1%" thick particleboard-core high-pressure laminate work surface with 1%" profile T-mold edge banding. Nylon glides. Optional felt-base glides are available.

Optional configurations include twin-wheel, locking casters. Legs adjust work surface height from 26" to 34" in one-inch increments. NOTE: TEXT help desks with casters have a work surface adjustment range of 29" to 37"

The upper frame is available with a powder coat finish. The lower legs are chromed.

Optional Wire Book Basket: An all-steel, open-view, book basket measuring 4"H x 18"W x 15"D. For an optional book basket (or baskets), specify model ZBR.

Optional Paper/Pencil Tray: A plastic paper/pencil tray is available for use with the book basket. For an optional book basket and paper/pencil tray, specify model ZBRT.

Optional Plastic Book Box: A 171/2"Wx 16"D x 41/2"H rectangular book box consisting of molded polypropylene. For an optional book box (or boxes), specify model ZBOX.

Optional Chrome Backpack Hanger: Steel rod with a mounting plate, attached to the underside of the work surface. For an optional backpack hanger, specify model ZBH.

Optional Item Compatibility: Models with a 48" long work surface are capable of accommodating one optional book box or one optional book basket (with or without an optional paper/pencil tray); these models also accommodate an optional backpack hanger along with either an optional book box, or an optional book basket (with or without a paper/pencil tray).

Models with a 60" long work surface are capable of accommodating either two optional book boxes, or two optional book baskets, or two optional backpack hangers per desk. Optional backpack hangers cannot be used in conjunction with optional book boxes or optional book baskets (with or without paper/pencil trays) on TEXT models with a 30" x 48" work surface.

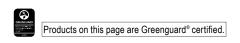
Keyboard mouse tray (TKBMT24); Keyboard mouse tray (TKBMT27); Keyboard mouse tray, curved. 12" x 27" (TKBMTC27); Duplex Mini-Port (TUP). Mini-power/data port, (TUPD); Mini-power/data port, two electrical outlets (TUPDHW); Wire chase unit (TWC12); Wire management bridge tray (TWMB); Wire management/modesty panel, for 36" rectangular tables. (TWMP48) Wire-chase, 2' high-volume (PTHVWC2); Wire-chase, 3' high-volume (PTHVWC3); Electrical power strip/surge protector. (T762ELECT) Metal wire management tray. (PTTRAY); 4 channel wire chase. (PTTROUGH); Power/communication outlet. (TPTP3); Plastic pencil drawer with lock (UPDRWL); CPU holder (PTDCPU); Modesty panel for 36" tables. (TMOD38); Modesty panel for 48" tables (TMOD48); Gang device to link two TEXT tables together. (TGAMG).

			to link two TEXT tables together. (TGANG).	гіазис репсіі	urawer with lo	LK (OFDINVL),	CFO Holdel (FI	DCFO), Wode	sty parier for S	o tables. (Tivic	,וטטטו
THD30488D30			30"W x 48"L x 30"H, TMOD36 modesty panel.	921.00	322.35	313.14	280.91	267.09	257.88	244.99	6
THD30608D30			30"W x 60"L x 30"H, TMOD48 modesty panel.	1037.00	362.95	352.58	316.29	300.73	290.36	275.84	6
THD30488DADJ			30"W x 48"L x 26"-34"H, TMOD36 modesty panel.	931.00	325.85	316.54	283.96	269.99	260.68	247.65	6
THD30608DADJ			30"W x 60"L x 26"-34"H, TMOD48 modesty panel.	995.00	348.25	338.30	303.48	288.55	278.60	264.67	6
Optional Configuration	<b>15</b> - Availal	ble with a 6	- 8 weeks lead time unless stated otherwise.								
Casters - Add "C" to model no. (e	e.g.,THD304	88DADJC).		50.00	17.50	17.00	15.25	14.50	14.00	13.30	
Optional Accessories											
TKBMT24			Keyboard mouse tray. 15"D x 24¾"W.	379.00	132.65	128.86	115.60	109.91	106.12	100.81	1
ТКВМТ27		pgs. 25,27	Keyboard mouse tray. 15"D x 27%"W.	336.00	117.60	114.24	102.48	97.44	94.08	89.38	1
TKBMTC27			Keyboard mouse tray, curved. 12" x 27"	345.00	120.75	117.30	105.23	100.05	96.60	91.77	1
TUP			Duplex MiniPort, power only, 2 15 Amp sim- plexes, 6' power cord. Available in Char Black (BLK01), Moonstone (GRY05) and Silver Mist (GRY02).	425.00	148.75	144.50	129.63	123.25	119.00	113.05	1
TUPD			Mini-power/data port, two electrical outlets, two data/communication outlets. Adobe, Char Black, Eclipse or Silver Mist.	362.00	126.70	123.08	110.41	104.98	101.36	96.29	1
TUPDHW			Mini-power/data port, two electrical outlets, two data/communication outlets, "pigtailed" wires at the end of its 72" power cable for hard-wiring Virco tables. Virco recommends that the hard-wiring of tables with TUPDHW units be done by a qualified electrician. Adobe, Char Black, Eclipse or Silver Mist.	462.00	161.70	157.08	140.91	133.98	129.36	122.89	1
TWC12			Wire chase unit for adjustable-height TEXT tables. Attaches to table leg to channel wires and cables from a TEXT wire management tray to the floor.	39.00	13.65	13.26	11.90	11.31	10.92	10.37	1
	1	i e				i e			i e		i





TWMP48



97.00

242.00

284.00

33.95

84.70

99.40

32.98

82.28

96.56

29.59

73.81

86.62

28.13

70.18

82.36

27.16

67.76

79.52

25.80

64.37

75.54

Wire management bridge tray and TGANG table

gang for use with TEXT tables to feed wires and cables from one table's TEXT wire management

Wire management/modesty panel, for 36"

Wire management/modesty panel, for 48"

tray to the next.

rectangular tables.

rectangular tables.

pg. 25

1

1

	OFFICE & AD	MIN	ISTR	RATION FURNITURE						SOLD IN F	ULL CARTONS	S ONLY
					List Price	(Tailgate Net Price)						
		Quick	Classroom		F.O.B.	\$0-	\$1,001-	\$4,001-	\$15,001-	\$40,001-	\$100,001-	No. of Ctns.
Λ	Model No.	Ship	Basics	Description	Warehouse	\$1,000	\$4,000	\$15,000	\$40,000	\$100,000	\$250,000	Per Unit

	Optional Accessories co	ontinued									
	PTHVWC2		Wire-chase, 2' high-volume U-channel wire chase, top caps, and connecting sleeve.	215.00	75.25	73.10	65.58	62.35	60.20	57.19	1
	PTHVWC3		Wire-chase, 3' high-volume U-channel wire chase, top caps, and connecting sleeve.	242.00	84.70	82.28	73.81	70.18	67.76	64.37	1
	PTHVWCEND		End caps (2). Specify model no	32.00	11.20	10.88	9.76	9.28	8.96	8.51	1
	T762ELECT		Electrical power strip/surge protector: 12' cord and 7 electrical outlets.	139.00	48.65	47.26	42.40	40.31	38.92	36.97	1
3	PTTRAY		Metal wire management tray.	184.00	64.40	62.56	56.12	53.36	51.52	48.94	1
	PTTROUGH		4 channel wire chase.	187.00	65.45	63.58	57.04	54.23	52.36	49.74	1
	ТРТРЗ		Power/communication outlet.	459.00	160.65	156.06	140.00	133.11	128.52	122.09	1
	UPDRW		Plastic pencil drawer, 13"D x 22"W. Char Black.	387.00	135.45	131.58	118.04	112.23	108.36	102.94	1
	UPDRWL		Plastic pencil drawer with lock, 13"D x 22"W. Char Black.	394.00	137.90	133.96	120.17	114.26	110.32	104.80	1
	PTDCPU		CPU holder, 6" x 14", Char Black. Specify model no	385.00	134.75	130.90	117.43	111.65	107.80	102.41	2
	TMOD36		Perforated steel modesty panel for use with 36" long TEXT tables.	158.00	55.30	53.72	48.19	45.82	44.24	42.03	1
	TMOD48		Perforated steel modesty panel for use with 48" long TEXT tables.	181.00	63.35	61.54	55.21	52.49	50.68	48.15	1
	TGANG		Gang device to link two TEXT tables together.	42.00	14.70	14.28	12.81	12.18	11.76	11.17	1
7	ZBOX		Plastic book box with integral pencil tray. 19%"W x 17"D x 4%"H.	42.00	14.70	14.28	12.81	12.18	11.76	11.17	2
$\overline{\checkmark}$	ZBH		Backpack hanger.	21.00	7.35	7.14	6.41	6.09	5.88	5.59	2
Y D	ZBR		Wire book basket. 18"W x 15"D x 4"H.	32.00	11.20	10.88	9.76	9.28	8.96	8.51	2
IIII	ZBRT		Wire book basket with plastic pencil tray. 18"W x 15"D x 4"H.	53.00	18.55	18.02	16.17	15.37	14.84	14.10	2

- Top, banding and frame finish colors and color codes are listed on pages viii-ix.
   To order, specify the model number, top, banding and frame finish color codes (e.g., THD30488D30-MPL385BRN38-GRY02).
   Glide Options:
   Felt-Base Glides Add "FG" to model no. (e.g. THD30488D30FG)

<b>OFFICE &amp; A</b>	DMIN	ISTR	RATION FURNITURE						SOLD IN F	FULL CARTONS	S ONLY
				List Price			(Tailgate I	Net Price)			Units
	Quick	Classroom		F.O.B.	\$0-	\$1,001-	\$4,001-	\$15,001-	\$40,001-	\$100,001-	Per
Model No.	Ship	Basics	Description	Warehouse	\$1,000	\$4,000	\$15,000	\$40,000	\$100,000	\$250,000	Ctn.







<b>WOOD BOOKCASES</b>									
BC3630	36"W x 12"D x 30"H, 1 adj. shelf on 1" centers.	862.00	301.70	293.08	262.91	249.98	241.36	229.29	1
BC3636	36"W x 12"D x 36"H, 1 adj. shelf on 1" centers.	931.00	325.85	316.54	283.96	269.99	260.68	247.65	1
BC3648	36"W x 12"D x 48"H, 2 adj. shelves on 1" centers.	1100.00	385.00	374.00	335.50	319.00	308.00	292.60	1
BC3660	36"W x 12"D x 60"H, 3 adj. shelves on 1" centers.	1340.00	469.00	455.60	408.70	388.60	375.20	356.44	1
BC3672	36"W x 12"D x 72"H, 4 adj. shelves on 1" centers.	1586.00	555.10	539.24	483.73	459.94	444.08	421.88	1

60" and 72" high bookcases must be anchored to a wall. See page 176 for more information.

Color: Oak.

#### **HOW TO ORDER:**

To order wood bookcases, specify the model number and OAK083 (e.g., BC3630-OAK083).

### **METAL BOOKCASES**

All steel construction. Models are available in five height sizes. Shelves for all bookcases are constructed of steel and are adjustable in ½" increments. Shelves are 11" x 351% "x ¾". Four steel shelf clips are included for use with each adjustable shelf. Metal surfaces are available with a powder coat finish.











		361/4"W x 121/4"D x 301/4"H with two shelves (1 adj.).	578.00	202.30	196.52	176.29	167.62	161.84	153.75	1	
		361/4"W x 121/4"D x 421/4"H with three shelves (2 adj.).	683.00	239.05	232.22	208.32	198.07	191.24	181.68	1	
pg. 12	<b>√</b> pg. 31	361/4"W x 121/4"D x 521/4"H with four shelves (3 adj.).	788.00	275.80	267.92	240.34	228.52	220.64	209.61	1	
	<b>p</b> g. 31	361/4"W x 121/4"D x 721/4"H with five shelves (4 adj.).	1145.00	400.75	389.30	349.23	332.05	320.60	304.57	1	
	<b>√</b> pg. 31	36%"W x 12%"D x 84%"H with six shelves (5 adj.).	1372.00	480.20	466.48	418.46	397.88	384.16	364.95	1	
		pg. 12 pg. 31	36%"W x 12%"D x 30%"H with two shelves (1 adj.).  36%"W x 12%"D x 42%"H with three shelves (2 adj.).  36%"W x 12%"D x 52%"H with four shelves (3 adj.).  36%"W x 12%"D x 72%"H with five shelves (4 adj.).	36%"W x 12½"D x 30½"H with two shelves (1 adj.).  36%"W x 12½"D x 42½"H with three shelves (2 adj.).  36%"W x 12½"D x 52½"H with four shelves (3 adj.).  788.00  788.00  36%"W x 12½"D x 52½"H with five shelves (4 adj.).	36%"W x 12%"D x 30%"H with two shelves (1 578.00 202.30 adj.).  36%"W x 12%"D x 42%"H with three shelves (2 adj.).  36%"W x 12%"D x 52%"H with four shelves (3 adj.).  788.00 275.80 275.80  36%"W x 12%"D x 72%"H with five shelves (4 1145.00 400.75 adj.).	36%"W x 12%"D x 30%"H with two shelves (1 578.00 202.30 196.52 adj.).  36%"W x 12%"D x 42%"H with three shelves (83.00 239.05 232.22 (2 adj.).  36%"W x 12%"D x 52%"H with four shelves 788.00 275.80 267.92 (3 adj.).  36%"W x 12%"D x 72%"H with five shelves (4 1145.00 400.75 389.30 adj.).	36½"W x 12½"D x 30½"H with two shelves (1 578.00 202.30 196.52 176.29 adj.).  36½"W x 12½"D x 42½"H with three shelves (2 adj.).  36½"W x 12½"D x 52½"H with four shelves (788.00 275.80 267.92 240.34 (3 adj.).  208.32 240.34 240.34 240.34 240.34 240.34 240.35 240.34 240.35 2	36%"W x 12½"D x 30%"H with two shelves (1 578.00 202.30 196.52 176.29 167.62 adj.).  36%"W x 12½"D x 42½"H with three shelves (2 adj.).  36%"W x 12½"D x 52½"H with four shelves (788.00 275.80 267.92 240.34 228.52 (3 adj.).  788.00 275.80 267.92 240.34 228.52 280.32 198.07 (2 adj.).  36½"W x 12½"D x 52½"H with four shelves (4 1145.00 400.75 389.30 349.23 332.05 adj.).	36%"W x 12%"D x 30%"H with two shelves (1 578.00 202.30 196.52 176.29 167.62 161.84 adj.).  36%"W x 12%"D x 42%"H with three shelves (683.00 239.05 232.22 208.32 198.07 191.24 (2 adj.).  36%"W x 12%"D x 52%"H with four shelves (788.00 275.80 267.92 240.34 228.52 220.64 (3 adj.).  36%"W x 12%"D x 72%"H with five shelves (4 1145.00 400.75 389.30 349.23 332.05 320.60 adj.).	36%"W x 12%"D x 30%"H with two shelves (1 578.00 202.30 196.52 176.29 167.62 161.84 153.75 ddj.).  36%"W x 12%"D x 42%"H with three shelves (683.00 239.05 232.22 208.32 198.07 191.24 181.68 (2 adj.).  36%"W x 12%"D x 52%"H with four shelves (788.00 275.80 267.92 240.34 228.52 220.64 209.61 (3 adj.).  36%"W x 12%"D x 72%"H with five shelves (4 adj.).  36%"W x 12%"D x 72%"H with five shelves (4 adj.). 1145.00 400.75 389.30 349.23 332.05 320.60 304.57 adj.).	

72" and 84" high bookcases must be anchored to a wall. See page 176 for more information.

#### **HOW TO ORDER:**

- Paint finish colors and color codes are listed on pages viii-ix.
- To order, specify the model number and paint finish color codes (e.g., BCM3630-BLK01).

#### **METAL BOOKCASES WITH CASTERS**

All steel construction. Models are available in four height sizes. Shelves for all bookcases are constructed of steel and are adjustable in ½" increments.

Shelves are 11" x 35"½" x ¾". Four steel shelf clips are included for use with each adjustable shelf. Bookcases have four 5" swivel casters, 2 locking and 2 non-locking. The 2 locking casters are installed on the front of the bookcase. Metal surfaces are available with a powder coat finish.





BCMCAST3635		36¼"W x 18¼"D x 36½"H with two shelves (1 adj.).	893.00	312.55	303.62	272.37	258.97	250.04	237.54	1
BCMCAST3648		36%"W x 18%"D x 48½"H with three shelves (2 adj.).	998.00	349.30	339.32	304.39	289.42	279.44	265.47	1
BCMCAST3658		36%"W x 18%"D x 58½"H with four shelves (3 adj.).	1103.00	386.05	375.02	336.42	319.87	308.84	293.40	1
BCMCAST3678		36%"W x 18%"D x 78½"H with five shelves (4 adj.).	1365.00	477.75	464.10	416.33	395.85	382.20	363.09	1

- Paint finish colors and color codes are listed on pages viii-ix.
- To order, specify the model number and color (e.g., BCMCAST3635-BLK01).

<b>OFFICE &amp; AD</b>	MIN	ISTR	ATION FURNITURE						SOLD IN F	FULL CARTONS	S ONLY	
				List Price	ice (Tailgate Net Price)							
	Quick	Classroom		F.O.B.	\$0-	\$1,001-	\$4,001-	\$15,001-	\$40,001-	\$100,001-	Per	
Model No.	Ship	Basics	Description	Warehouse	\$1,000	\$4,000	\$15,000	\$40,000	\$100,000	\$250,000	Ctn.	

#### STEEL-FRAME BOOKCASES

Steel-frame bookcases feature steel shelves that are adjustable in ½" increments. Two 36" wide and two 48" wide models are available. Top and sides are available with a ¾" thick particleboard core with thermofused melamine. Tops edges have ¾" profile T-mold edge banding and the front side edges have a self-edge. Metal surfaces are available with a powder coat finish.

Optional tote trays are molded from high-impact plastic and measure 14½"W x 11½"D x 3"H. A 1" x 2½". For optional tote trays, specify model IT1412 and the quantity you wish to order. Tote trays are only available in Beige (BRN37) or Black (BLK01)



2BC3636	1	36%"W x 14%"D x 36%"H with 2 shelves (1 adj.).	1303.00	456.05	443.02	397.42	377.87	364.84	346.60	1
	pg. 31									
2BC3648	pg. 31	36%"W x 14%"D x 48%"H with 3 shelves (2 adj.).	1388.00	485.80	471.92	423.34	402.52	388.64	369.21	1
2BC4836	<b>✓</b> pg. 31	48%"W x 14%"D x 36%"H with 2 shelves (1 adj.).	1379.00	482.65	468.86	420.60	399.91	386.12	366.81	1
2BC4848	<b>✓</b> pg. 31	48%"W x 14%"D x 48%"H with 3 shelves (2 adj.).	1469.00	514.15	499.46	448.05	426.01	411.32	390.75	1
Optional Accessories										
TT1412		Tote tray, 14½"W x 11½"D x 3"H.	45.00	15.75	15.30	13.73	13.05	12.60	11.97	12



#### **HOW TO ORDER:**

- Laminate, banding and frame finish colors are listed on pages viii-ix.
- Tote trays are only available in Beige (BRN37) or Black (BLK01). To order, specify the model number and tote tray color (e.g., TT1412-BRN37)
- To order, specify the model number, laminate, banding and frame finish color codes (e.g., 2BC3636-OAK084BLK01-BLK01).
- NOTE: Standard laminated thermofused melamine surfaces are Fusion Maple (MPL385), Grey Nebula (GRY091), Medium Oak (OAK084) and Walnut (WAL078). Additional high-pressure laminated finishes may be available for an additional charge, and may require an extended lead-time. Please contact your local Virco Sales Representative for more information.

#### **PLATEAU® SERIES BOOKCASES**

Steel-frame bookcases feature steel shelves that are adjustable in ½" increments. Two 36 %" wide and two 48 %" wide models are available. Tops and sides are available with an 1%" thick particleboard core with high-pressure laminate surface with 11%" profile T-mold edge banding. Metal surfaces are available with a powder coat finish.















1	PTBC2936	36¾"W x 14¼"D x 29"H with 2 shelves (1 adj.).	1824.00	638.40	620.16	556.32	528.96	510.72	485.18	1	
4	PTBC4836	36¾"W x 14¼"D x 48"H with 3 shelves (2 adj.).	1985.00	694.75	674.90	605.43	575.65	555.80	528.01	1	
	PTBC6036	36¾"W x 14¼"D x 60"H with 4 shelves (3 adj.).	2381.00	833.35	809.54	726.21	690.49	666.68	633.35	1	
	PTBC7236	36%"W x 14%"D x 72"H with 5 shelves (4 adj.).	2722.00	952.70	925.48	830.21	789.38	762.16	724.05	1	
	PTBC8436	36%"W x 14%"D x 84"H with 6 shelves (5 adj.).	3742.00	1309.70	1272.28	1141.31	1085.18	1047.76	995.37	1	
	PTBC2948	48%"W x 14%"D x 29"H with 2 shelves (1 adj.).	1824.00	638.40	620.16	556.32	528.96	510.72	485.18	1	
-	PTBC4848	48%"W x 141%"D x 48"H with 3 shelves (2 adj.).	1985.00	694.75	674.90	605.43	575.65	555.80	528.01	1	
	PTBC6048	48%"W x 14%"D x 60"H with 4 shelves (3 adj.).	2381.00	833.35	809.54	726.21	690.49	666.68	633.35	1	
	PTBC7248	48%"W x 141%"D x 72"H with 5 shelves (4 adj.).	2722.00	952.70	925.48	830.21	789.38	762.16	724.05	1	
	PTBC8448	48%"W x 14%"D x 84"H with 6 shelves (5 adj.).	3742.00	1309.70	1272.28	1141.31	1085.18	1047.76	995.37	1	

60" and 72" high bookcases must be anchored to a wall. See page 176 for more information.

- · Laminate, banding and frame finish colors are listed on pages viii-ix.
- To order, specify the model number, laminate, frame finish color codes (e.g., PTBC4848-MPL385BRN38-GRY02).

#### **OFFICE & ADMINISTRATION FURNITURE** SOLD IN FULL CARTONS ONLY List Price (Tailgate Net Price) Quick Classroom F.O.B. Per \$0-\$1 001 \$4 001-\$15,001-\$40 001-\$100 001-Model No. Ship Basics Description Warehouse Ctn. \$100,000 \$250,000

#### 53 SERIES - LATERAL FILES

Lateral files come in 2-drawer, 4-drawer and 5-drawer models that are available in 42", 36" and 30" widths. All models are equipped with: deluxe steel ball bearing slides; an integral lock that controls all drawers; an interlock system that enhances safety by allowing only one drawer to be opened at a time. A countenweight is included with each lateral file model to help prevent tipping when drawers are fully extended. Lateral files are equipped with full-extension heavy-duty steel ball-bearing slides on all drawers and integrated drawer pulls. A core-removable lock secures all drawers with one lock assembly ("gang locking"). A Keyed-Alike option is available. By choosing the Keyed-Alike option, customers can purchase lock cores for multiple lateral file units, and for other selected Virco models with locks, that open by means of a single key. Metal surfaces are available with a powder coat finish. An optional conversion bar kit, consisting of four powder coated steel bars, enables lateral files to accommodate legal size and letter size documents from front to back, rather than from side to side. For an optional conversion bar kit, specify model CBKLF.

Optional drawer divider kit, consisting of one powder coated steel drawer divider, is available to help organize lateral file drawers. For an optional drawer divider kit, specify model 53LFDD.

Optional drawer divider kit, consi	isting of one powder	coated steel drawer divider, is available to help org	anize lateral file	e drawers. For a	an optional dra	wer divider kit,	specify model	53LFDD.		
53LF302D		30"W x 18"D x 28"H, 2-drawer.	2205.00	771.75	749.70	672.53	639.45	617.40	586.53	1
53LF304D		30"W x 18"D x 52"H, 4-drawer.	3583.00	1254.05	1218.22	1092.82	1039.07	1003.24	953.08	1
53LF305D		30"W x 18"D x 64"H, 5-drawer.	4523.00	1583.05	1537.82	1379.52	1311.67	1266.44	1203.12	1
53LF362D		36"W x 18"D x 28"H, 2-drawer.	2452.00	858.20	833.68	747.86	711.08	686.56	652.23	1
53LF364D		36"Wx 18"D x 52"H, 4-drawer.	3755.00	1314.25	1276.70	1145.28	1088.95	1051.40	998.83	1
53LF365D		36"W x 18"D x 64"H, 5-drawer.	4757.00	1664.95	1617.38	1450.89	1379.53	1331.96	1265.36	1
53LF422D	<b>✓</b> pg. 31	42"W x 18"D x 28"H, 2-drawer.	1875.00	656.25	637.50	571.88	543.75	525.00	498.75	1
53LF424D	<b>✓</b> pg. 31	42"W x 18"D x 52"H, 4-drawer.	3037.00	1062.95	1032.58	926.29	880.73	850.36	807.84	1
53LF425D		42"W x 18"D x 64"H, 5-drawer.	3897.00	1363.95	1324.98	1188.59	1130.13	1091.16	1036.60	1
Optional Accessories	'	,								
CBKLF		Conversion Bar Kit, four powder coated steel bars enables lateral files to accommodate legal size and letter size documents from front to back, rather than from side to side.	72.00	25.20	24.48	21.96	20.88	20.16	19.15	1
53LFDD		Drawer Divider Kit, steel drawer divider.	32.00	11.20	10.88	9.76	9.28	8.96	8.51	1
53FKEY		Keyed-alike lock core tumbler; includes 2 keys; one change-out control key for each keyed- alike area.	139.00	48.65	47.26	42.40	40.31	38.92	36.97	1
MMKEY		Master key for keyed-alike lock core. (includes two keys).	29.00	10.15	9.86	8.85	8.41	8.12	7.71	1

IMPORTANT: When ordering, indicate the number of keyed-alike cores by referencing the number in terms of a "pack." For example, if you want all the locks in a room keyed-alike, count the number of locks and indicate that number next to the model number as a pack (i.e. 53FKEY-8). You would receive 8 lock core tumblers with the same code, 2 keys for each lock, and 1 change-out control key. You will receive one change-out control key for each keyed-alike area.

- Paint finish colors and color codes are listed on pages viii-ix.
- To order, specify the model number and paint finish color codes e.g., 53LF422D-BLK01).

<b>OFFICE &amp; AD</b>	MIN	ISTR	RATION FURNITURE						SOLD IN F	FULL CARTONS	S ONLY	
				List Price	(Tailgate Net Price)							
	Quick	Classroom		F.O.B.	\$0-	\$1,001-	\$4,001-	\$15,001-	\$40,001-	\$100,001-	Per	
Model No.	Ship	Basics	Description	Warehouse	\$1,000	\$4,000	\$15,000	\$40,000	\$100,000	\$250,000	Ctn.	

#### 53 SERIES - VERTICAL FILES

All steel vertical files come in a total of six 2-drawer, 4-drawer and 5-drawer models with deluxe steel ball bearing slides for organizing letter and legal size documents. All models are equipped with an integral lock that controls all drawers, an anti-tip feature to allow only one drawer at a time to extend. Vertical files are equipped with full-extension steel ball-bearing slides on all drawers and integrated drawer pulls. A coreremovable lock secures all drawers with one lock assembly ("gang locking"). A keyed-alike option is available. By choosing the keyed-alike option, customers can purchase lock cores for multiple vertical file units, and for other selected virco models with locks, that open by means of a single key. Metal surfaces are available with a powder coat finish. A counterweight is included with each vertical file model to help prevent tipping when drawers are fully extended. An optional conversion bar kit, consisting of two powder coated steel bars, enables letter size vertical files to accommodate legal size files when the files are oriented sideways. For an optional conversion bar kit, specify model CBK.

1214.00

188700

424.90

660 45

412.76

641 58

370.27

575 54

352.06

547 23

339.92

528 36

322.92

501 94

1

1

2 letter-sized drawers with lock, 15"W x 261/2"D

4 letter-sized drawers with lock, 15"W x 261/2"D



53VF152D

53VF154D

F31/E4FFD















53VF155D		5 letter-sized drawers with lock, 15"W x 26½"D x 64½"H	2224.00	778.40	756.16	678.32	644.96	622.72	591.58	1
53VF182D		2 legal-sized drawers with lock, 18%"W x 26½"D x 28"H	1496.00	523.60	508.64	456.28	433.84	418.88	397.94	1
53VF184D		4 legal-sized drawers with lock, 18%"W x 26½"D x 52"H	2305.00	806.75	783.70	703.03	668.45	645.40	613.13	1
53VF185D		5 legal-sized drawers with lock, 18%"W x 26½"D x 64%"H	2641.00	924.35	897.94	805.51	765.89	739.48	702.51	1
Optional Accessories	·									
СВК		Conversion bar kit.	111.00	38.85	37.74	33.86	32.19	31.08	29.53	1
53FKEY		Keyed-alike lock core tumbler; includes 2 keys; one change-out control key for each keyed- alike area.	139.00	48.65	47.26	42.40	40.31	38.92	36.97	1
MMKEY		Master key for keyed-alike lock core, (includes	29.00	10.15	9.86	8.85	8.41	8.12	7.71	1

IMPORTANT: When ordering, indicate the number of keyed-alike cores by referencing the number in terms of a "pack." For example, if you want all the locks in a room keyed-alike, count the number of locks and indicate that number next to the model number as a pack (i.e. 53FKEY-8). You would receive 8 lock core tumblers with the same code, 2 keys for each lock, and 1 change-out control key. You will receive one change-out control key for each keyed-alike area.

### **HOW TO ORDER:**

- Paint finish colors and color codes are listed on pages viii-ix.
- To order, specify the model number and paint finish color codes (e.g., 53VF152D-BLK01).

pg. 31

x 52"H

two keys).

<b>OFFICE &amp; AD</b>	MIN	ISTR	RATION FURNITURE						SOLD IN F	ULL CARTONS	S ONLY	
				List Price	e (Tailgate Net Price) U							
	Quick	Classroom		F.O.B.	\$0-	\$1,001-	\$4,001-	\$15,001-	\$40,001-	\$100,001-	Per	
Model No.	Ship	Basics	Description	Warehouse	\$1,000	\$4,000	\$15,000	\$40,000	\$100,000	\$250,000	Ctn.	

#### 54 SERIES VERTICAL FILES

All steel vertical files come in a total of six 2-drawer, 4- drawer and 5-drawer models with deluxe steel ball bearing slides for organizing letter and legal size documents. All models are equipped with an anti-tip feature to allow only one drawer at a time to extend, and integrated drawer pulls. Vertical files are equipped with full-extension steel ball-bearing slides on all drawers, which also have a pull and label holder. A core-removable lock secures all drawers with one lock assembly ("gang locking"). A Keyed-Alike option is available. By choosing the Keyed-Alike option, customers can purchase lock cores for multiple vertical file units, and for other selected Virco models with locks, that open by means of a single key. Metal surfaces are available with a powder coat finish. A counterweight is included with each vertical file model to help prevent tipping when drawers are fully extended. An optional conversion bar kit, specify model CBK.

	sideways. For all optional conve	eisioii Dai Ki	it, specily III	OUEI CDN.								
0 1 0 1	54VF152D		<b>√</b> pg. 32	15"W x 261%"D x 281%"H, 2 letter-sized drawers with lock.	972.00	340.20	330.48	296.46	281.88	272.16	258.55	1
10 10 10 10	54VF154D	<b>√</b> pg. 12	<b>√</b> pg. 32	15"W x 26½"D x 52%"H, 4 letter-sized drawers with lock.	1492.00	522.20	507.28	455.06	432.68	417.76	396.87	1
	54VF155D			15"W x 26½"D x 64½"H, 5 letter-sized drawers with lock.	1933.00	676.55	657.22	589.57	560.57	541.24	514.18	1
0 -	54VF182D			18"W x 26½"D x 28"H, 2 legal-sized drawers with lock.	1434.00	501.90	487.56	437.37	415.86	401.52	381.44	1
0 -	54VF184D		<b>√</b> pg. 32	18"W x 261/;"D x 52"H, 4 legal-sized drawers with lock.	2209.00	773.15	751.06	673.75	640.61	618.52	587.59	1
101	54VF185D			18"W x 26½"D x 64"H, 5 legal-sized drawers with lock.	2789.00	976.15	948.26	850.65	808.81	780.92	741.87	1
	Optional Accessories											
	СВК			Conversion bar kit.	111.00	38.85	37.74	33.86	32.19	31.08	29.53	1
	CBKLG			Conversion bar kit for legal-sized vertical files.	39.00	13.65	13.26	11.90	11.31	10.92	10.37	1
	53FKEY			Keyed-alike lock core tumbler; includes 2 keys; one change-out control key for each keyed- alike area.	139.00	48.65	47.26	42.40	40.31	38.92	36.97	1
	ММКЕУ			Master key for keyed-alike lock core. (includes two keys).	29.00	10.15	9.86	8.85	8.41	8.12	7.71	1
	LAADODTANT IAIL I .			(1 1 12 1 ( ; ) 1			1			1 1 1 1 1 1		, ,

IMPORTANT: When ordering, indicate the number of keyed-alike cores by referencing the number in terms of a "pack." For example, if you want all the locks in a room keyed-alike, count the number of locks and indicate that number next to the model number as a pack (i.e. 53FKEY-8). You would receive 8 lock core tumblers with the same code, 2 keys for each lock, and 1 change-out control key. You will receive one change-out control key for each keyed-alike area.

#### **HOW TO ORDER:**

- Paint finish colors and color codes are listed on pages viii-ix.
   To order specify the model number and paint finish color color
- To order, specify the model number and paint finish color codes (e.g., 54VF152D-BLK01).

FIRE-RESISTANT VE	RTICAL	FILE									
FVF18534DF			17%"W x 31%"D x 52%"H, UL® listed fire-resistant file, 4 letter-sized drawers with lock.	13476.00	4716.60	4581.84	4110.18	3908.04	3773.28	3584.62	1
			Char Black or Parchment.								

# HOW TO ORDER:

- Paint finish colors and color codes are listed below.
- To order, specify the model number and paint finish color codes (e.g., FVF18534DF-WHT07).

Paint Finish Colors:

Char Black-BLK01 Parchment-WHT07



<b>OFFICE &amp; AD</b>	MIN	ISTR	ATION FURNITURE						SOLD IN F	FULL CARTONS	S ONLY
				List Price			(Tailgate I	Net Price)			
Model No.	Quick Ship	Classroom Basics	Description	F.O.B. Warehouse	\$0-	\$1,001-	\$4,001-	\$15,001-	\$40,001-	\$100,001-	No. of Ctns.
Wodel No.	Onlip	Dasics	Description	wateriouse	\$1,000	\$4,000	\$15,000	\$40,000	\$100,000	\$250,000	Per Unit

#### **MOBILE STORAGE CABINETS**

Cabinets have a steel frame. Outer and inner panels are available with a 3/" thick particleboard core with thermofused melamine with 3/" profile T-mold edge banding. A magnetic catch secures each door in a closed position. Each door has a steel disc tumbler lock that pivots up into a slit in the steel frame for secure locking strength. Steel shelves adjust in 1/2" increments with steel clips that lock into steel adjusting strips. Pull handles are ¾" chromed tubular steel and are recessed in down position and pivot upward and lock in operating position. Cabinets are equipped with (2) 5" swivel casters with a tread lock brake and (2) 5" swivel casters without a brake. Casters have a 2" tread width. Metal surfaces are available with a powder coat finish.

2495.00

3289.00

4233.00

4479.00

6237.00

4905.00

5131.00

6180.00

4734.00

135.00

270.00

270.00

45.00

45.00

45.00

142.00

125.00

182.00

1062 25

873.25

1151.15

1481.55

1567.65

2182.95

1716.75

1795.85

2163 00

1656.90

47.25

94.50

94.50

15.75

15.75

15.75

49.70

43.75

63.70

1031.90

848.30

1118.26

1439.22

1522.86

2120.58

1667.70

1744.54

2101.20

1609.56

45.90

91.80

91.80

15.30

15.30

15 30

48.28

42.50

61.88

925.68

760.98

1003.15

1291.07

1366.10

1902.29

1496.03

1564.96

1884 90

1443.87

41.18

82.35

82.35

13.73

13.73

13 73

43.31

38.13

55.51

880.15

723.55

953.81

1227.57

1298 91

1808.73

1422.45

1487.99

1792.20

1372.86

39.15

78.30

78.30

13.05

13.05

13.05

41.18

36.25

52.78

849.80

698.60

920.92

1185.24

1254.12

1746.36

1373.40

1436.68

1730.40

1325.52

37.80

75.60

75.60

12.60

12.60

12.60

39.76

35.00

50.96

807.31

663.67

874.87

1125.98

1191.41

1659.04

1304.73

1364.85

1643 88

1259.24

35.91

71.82

71.82

11.97

11.97

11 97

37.77

33.25

48.41

12

12

12

2

2

2

5

2

1

1

3

9

1

1

1

48"W x 28"D x 36"H, five steel shelves, 15 tote

48"W x 28"D x 36"H, One 44"W x 24½"D paper

48"W x 28"D x 36"H, five 44"W x 241/2"D x 31/2"H

drawer, one adjustable steel shelf, 2 hinged

48"W x 28"D x 66"H, four adjustable steel

48"W x 28"D x 66"H, 10 steel shelves, 30 tote

48"W x 28"D x 66"H, eight adjustable steel

48"W x 28"D x 66"H, 12 cubicles each side, 2

48"W x 28"D x 66"H, two adjustable steel

shelves, two 13%"W x 19%"D x 11%"H file

48"W x 28"D x 72"H, five adjustable steel

Tote tray, 9"W x 19"D x 4%"H. Available in Beige

Tote tray, 141/2"W x 111/2"D x 3"H. Available in

Tote tray, 13%"W x 19"D x 4%"H. Available in

Steel shelf for mobile cabinet, 34"W x 24"D.

Steel shelf for mobile cabinet, 48"W x 12"D.

Steel shelf for mobile cabinet, 48"W x 24"D.

Beige or Black only.

Beige or Black only

Antique White.

Antique White.

drawers, two one 12" coat rod, 44"W x 24½"D x 31/2"H, paper drawers, one 8"W x 11"H vanity

48"W x 28"D x 36"H, each side as one

adjustable steel shelf and no doors.

trays, 2 hinged doors.

paper drawers.

shelves, two hinged doors.

shelves and 2 hinged doors.

hinged doors each side.

mirror, two hinged doors.

shelves, two hinged doors.

trays, 2 hinged doors.

pg. 32

pg. 32

pg. 13

pg. 13

pg. 32

pg. 32 Optional Configurations - Available with a 6 - 8 weeks lead time unless stated otherwise. Magnetic Marker Back (48"W x 28"D x 36"H) - Add "MMB" to model no. (e.g., 2325MMB).

Magnetic Marker Back (48"W x 28"D x 66"H) - Add "MMB" to model no. (e.g., 2513MMB).

Magnetic Marker Back (48"W x 28"D x 72"H) - Add "MMB" to model no. (e.g., 2601MMB).



2301-15TT

2301DFND

2321

2325

2501

2502

2509-24DF

2513

2501-30TT



























TT0919

TT1412

TT1419

253424



**Optional Accessories** 

- Laminate, banding and frame finish colors are listed on pages viii-ix.
- Tote trays are only available in Beige (BRN37) or Black (BLKO1). To order, specify the model number and tote tray color (e.g., TT1412-BRN37).
- Steel shelves come standard in Antique White (WHT22). To order, specify the model number and color (e.g., 2S3424-WHT22).
- To order, specify the model number, laminate, banding and frame finish color codes (e.g., 2501-OAK084BLK01-BLK01).
- NOTE: Standard laminated thermofused melamine surfaces are Fusion Maple (MPL385), Grey Nebula (GRY091), Medium Oak (OAK084) and Walnut (WAL078). Additional high-pressure laminated finishes may be available for an additional charge, and may require an extended lead-time. Please contact your local Virco Sales Representative for more information.



OFFICE & A	OFFICE & ADMINISTRATION FURNITURE SOLD IN FULL CARTONS ONL										
				List Price			(Tailgate	Net Price)			Units
Model No.	Quick Ship	Classroom Basics	Description	F.O.B. Warehouse	\$0- \$1.000	\$1,001- \$4,000	\$4,001- \$15,000	\$15,001- \$40,000	\$40,001- \$100.000	\$100,001- \$250,000	Per Ctn.

# MOBILE STORAGE CABINETS - Mobile Storage Cabinet with Optional Tote Trays

5611/16"W x 22"D x 477/16"H, marker board on back.

5611/4"W x 22"D x 47/44"H, open faced without

5611/16"W x 22"D x 477/16"H, open faced without

Tote tray, 121/4"W x 181/8"D x 12"H, clear poly

Tote tray, 121/4"W x 181/8"D x 3"H, clear poly

Tote tray, 121/4"W x 181/8"D x 6"H, clear poly

45"W x 21"D x 511/16"H, cork board on back.

45"W x 21"D x 511/16"H, markerboard on back.

45"W x 21"D x 511/16"H, laminated panels on

doors, markerboard on back.

56<sup>11</sup>/<sub>16</sub>"W x 22"D x 47<sup>7</sup>/<sub>16</sub>"H.

Cabinets have a steel frame, laminated panel surfaces, tote tray rails, and clear plastic tote trays (sold separately). Outer and inner panels are available with a ¾" thick particleboard core with thermofused melamine with ¾" profile T-mold edge banding. These cabinets can accommodate up to forty - 3" tote trays; or twenty - 6" tote trays; or eight - 12" tote trays; or a combination of the various sizes. Tote tray runners are supplied to support individual tote trays while in the cabinet and allow the tote trays to easily slide in and out. Cabinets are equipped with a quantity of runners to support up to forty - 3" tote trays. Tote tray runners are made of durable polypropylene. Models without doors are coded "ND". Optional marker board backs are available on designated models. Models with marker board back are coded "MB". Cabinets are equipped with (two) 5" swivel casters with a tread lock brake and (two) 5" swivel casters without a brake. Casters have a 2" tread width. Metal surfaces are available with a powder coat finish.

3140.00

2715 00

2580.00

3005.00

113.00

51.00

85.00

1099.00

950 25

903.00

1051.75

39.55

17.85

29.75

1474.20

1143.45

1092.00

1432.08

1110.78

1060.80

1284.66

996 44

1067.60

923 10

877.20

1021.70

38.42

17.34

28.90

957.70

828 08

786.90

916.53

34.47

15.56

25.93

910.60

787.35

748.20

871.45

32.77

14.79

24.65

1221.48

94743

904.80

1179.36

914 76

1120.39

869 02

1

1

1

879.20

760 20

722.40

841.40

31.64

14.28

23.80



2703MBTT

2703NDMRTT

2703NDTT

2703TT

TT121812

TT12183

TT12186















PTMS5145CCBTT

PTMS5145CMBTT

PTMS5145CTT

**Optional Accessories** 

- Laminate, banding and frame finish colors are listed on pages viii-ix.
- To order mobile storage cabinets, specify the model number and color code (e.g., 2703MBTT-OAK084-BLK01).

plastic.

plastic.

- Tote trays are only available in Clear (CLR). To order, specify the model number and CLR. (e.g., TT121812-CLR).
- NOTE: Standard laminated thermofused melamine surfaces are Fusion Maple (MPL385), Grey Nebula (GRY091), Medium Oak (OAK084) and Walnut (WAL078). Additional high-pressure laminated finishes may be available for an additional charge, and may require an extended lead-time. Please contact your local Virco Sales Representative for more information.

#### PLATEAU® SERIES - Mobile Storage Cabinets with Optional Tote Trays

Cabinets have a steel frame, laminated panel surfaces, tote tray rails, and clear plastic tote trays (sold separately). Outer and inner panels are available with a ¾" thick particleboard core with thermofused melamine with ¾" pr ofile T-mold edge banding. Cabinets can accommodate up to thirty-six - 3" tote trays; or eighteen - 6" tote trays; or nine - 12" tote trays; or a combination of the various sizes. Tote tray runners are supplied to support individual tote trays while in the cabinet and allow the tote trays to easily slide in and out. Cabinets are equipped with a quantity of runners to support up to thirty-six - 3" tote trays. Tote tray runners are made of durable polypropylene. Optional marker board backs are available on designated models. Models with marker board back are coded "MB". Cabinets are equipped with four 3" twin-wheel swivel casters with a brake. Metal surfaces are available with a powder coat finish. Optional marker board back is available on designated models. Models with cork board back are coded "CB".

4212.00

3267.00













#### **Optional Accessories** TT121812 113 00 39 55 34 47 32 77 31 64 2 Tote tray, 121/4"W x 181/8"D x 12"H, clear poly 38 42 30.06 plastic. TT12183 10 Tote tray, 121/4 "W x 181/4"D x 3"H, clear poly 51.00 17.85 17.34 15.56 14.79 14 28 13.57 plastic. TT12186 4 Tote tray, 12¼"W x 18%"D x 6"H, clear poly 85.00 29.75 28.90 25.93 24.65

### **HOW TO ORDER:**

- Laminate, banding and frame finish colors are listed on pages viii-ix.
- Tote trays are only available in Clear (CLR). To order, specify the model number and CLR. (e.g., TT121812-CLR).
- To order, specify the model number, laminate, banding and frame finish color codes (PTMS5145CCBTT-MPL385-BLK01).

1

1

1

1

2

10

4

835.24

722 19

686.28

799.33

30.06

22.61

<b>OFFICE &amp; AD</b>	OFFICE & ADMINISTRATION FURNITURE SOLD IN FULL CARTONS ONLY											
				List Price	(Tailgate Net Price)					Units		
	Quick	Classroom		F.O.B.	\$0-	\$1,001-	\$4,001-	\$15,001-	\$40,001-	\$100,001-	Per	
Model No.	Ship	Basics	Description	Warehouse	\$1,000	\$4,000	\$15,000	\$40,000	\$100,000	\$250,000	Ctn.	

#### 53 SERIES METAL STORAGE CABINETS

All steel storage cabinets. Premium construction features include full-length door hinges, a three-point locking system and all-steel 17" x 351%" x 34" shelves. Shelves are adjustable in 1/4" increments. Four steel shelf clips are included for use with each adjustable shelf. A core-removable lock controls both doors with one lock assembly ("gang locking"). A Keyed-Alike option is available. By choosing the Keyed-Alike option, customers can purchase lock cores for multiple 53 Series steel storage cabinets, and for other selected Virco models with locks, that open by means of a single key. Metal surfaces are available with a powder coat

53CAB361830		36%"W x 18%"D x 30%"H, with two shelves (1 adj.).	1208.00	422.80	410.72	368.44	350.32	338.24	321.33	1
53CAB361842		36%"W x 18%"D x 42%"H, with three shelves (2 adj.).	1384.00	484.40	470.56	422.12	401.36	387.52	368.14	1
53CAB361852		36%"W x 18%"D x 52%"H, with four shelves (3 adj.).	1600.00	560.00	544.00	488.00	464.00	448.00	425.60	1
53CAB361864		36%"W x 18%"D x 64%"H, with five shelves (4 adj.).	2133.00	746.55	725.22	650.57	618.57	597.24	567.38	1
53CAB361872	<b>√</b> pg. 3.	36¼"W x 18¼"D x 72¼"H, with six shelves (5 adj.).	2174.00	760.90	739.16	663.07	630.46	608.72	578.28	1
Optional Accessories										
53FKEY		Keyed-alike lock core tumbler; includes 2 keys; one change-out control key for each keyed-alike area.	139.00	48.65	47.26	42.40	40.31	38.92	36.97	1



MMKEY 7.71 1 29.00 10.15 8.85 8.41 8.12 Master key for keyed-alike lock core. (includes 9.86 two kevs).

IMPORTANT: When ordering, indicate the number of keyed-alike cores by referencing the number in terms of a "pack." For example, if you want all the locks in a room keyed-alike, count the number of locks and indicate that number next to the model number as a pack (i.e. 53FKEY-8). You would receive 8 lock core tumblers with the same code, 2 keys for each lock, and 1 change-out control key. You will receive one change-out control key for each keyed-alike area.

#### **HOW TO ORDER:**

- Paint finish colors and color codes are listed on pages viii-ix.
- To order, specify the model number and paint finish color codes (e.g., 53CAB361830-WHT05).

#### **53 SERIES WARDROBE TOWERS**

All steel storage cabinets. Premium construction features include a garment storage area featuring a coat rod and a locking door. Models are available with a cupboard storage area with an adjustable shelf and a locking door, and two locking file drawers. All-steel 13% "x 22½" x ¾" shelves. Shelves are adjustable in ½" increments. Four steel shelf clips are included for use with each adjustable shelf. A core-removable lock controls both doors with one lock assembly ("gang locking"). A Keyed-Alike option is available. By choosing the Keyed-Alike option, customers can purchase lock cores for multiple 53 Series steel storage cabinets, and for other selected Virco models with locks, that open by means of a single key. Metal surfaces are available with a powder coat finish.


53TW1		24¼"W x 24½"D x 64½"H, right-side locking garment storage area with coat rod, 2 left-side locking file drawers & cupboard.	3158.00	1105.30	1073.72	963.19	915.82	884.24	840.03	1
53TW2		24%"W x 24%"D x 64%"H, left-side locking garment storage area with coat rod, 2 right-side locking file drawers & cupboard.	3158.00	1105.30	1073.72	963.19	915.82	884.24	840.03	1
53TW3		24½"W x 24½"D x 64½"H, right-side locking garment storage area with coat rod, 2 left-side locking box drawers, file drawer & cupboard.	3401.00	1190.35	1156.34	1037.31	986.29	952.28	904.67	1
53TW4	<b>√</b> pg. 32	24¼"W x 24½"D x 64½"H, left-side locking garment storage area with coat rod, 2 right-side locking box drawers, file drawer & cupboard.	3401.00	1190.35	1156.34	1037.31	986.29	952.28	904.67	1
Optional Accessories				•	•	•			•	
53FKEY		Keyed-alike lock core tumbler; includes 2 keys; one change-out control key for each keyed-alike area.	139.00	48.65	47.26	42.40	40.31	38.92	36.97	1



53FKEY		Keyed-alike lock core tumbler; includes 2 keys; one change-out control key for each keyed-alike area.	139.00	48.65	47.26	42.40	40.31	38.92	36.97	1
ММКЕУ		Master key for keyed-alike lock core. (includes two keys).	29.00	10.15	9.86	8.85	8.41	8.12	7.71	1

IMPORTANT: When ordering, indicate the number of keyed-alike cores by referencing the number in terms of a "pack." For example, if you want all the locks in a room keyed-alike, count the number of locks and indicate that number next to the model number as a pack (i.e. 53FKEY-8). You would receive 8 lock core tumblers with the same code, 2 keys for each lock, and 1 change-out control key. You will receive one change-out control key for each keyed-alike area

- Paint finish colors and color codes are listed on pages viii-ix.
- To order, specify the model number and paint finish color codes (e.g., 53TW1-BLK01).



# **OFFICE & ADMINISTRATION FURNITURE**

SOLD IN FULL CARTONS ONLY

				List Price	(Tailgate Net Price)						Units
	Quick	Classroom		F.O.B.	\$0-	\$1,001-	\$4,001-	\$15,001-	\$40,001-	\$100,001-	Per
Model No.	Ship	Basics	Description	Warehouse	\$1,000	\$4,000	\$15,000	\$40,000	\$100,000	\$250,000	Ctn.

#### 4300 SERIES

Task chairs feature an upholstered seat and back. Model 4300 is available with a gas cylinder for easy seat height adjustment. Model 4301 features a gas cylinder for easy seat height adjustment, and a mechanism that allows independent adjustments of the seat and back. The seats have a contoured plywood core covered with a contoured 100% polyurethane foam cushion. The mechanism attaches to the seat core and allows for independent adjustment of seat height and back location (front to back) by means of a tension knob. Gas cylinder is a gas spring type with a steel cylinder housing. Ball bearings are placed in the housing to allow swivel movement. Five-prong base made of glass-reinforced nylon and are tapered to accept the gas cylinder. Five 2" diameter, dual wheel, hooded swivel casters made of high-impact plastic with steel stems and lock-fit expansion rings. Optional dual wheel, molded nylon soft casters are available; to order, specify U43CAST. Optional press fit glides with nylon housings and foot pads are available. For optional glides, specify UGLIDE. Optional arms are either adjustable height plastic T-arms or self-skinned urethane wing arms. For optional wing arms, specify 43WARM. For optional T-arms, Specify 43TARM. Seats and backs are available in a variety of upholstery fabrics.





4300	<b>√</b> pg. 33	Task, pneumatic seat-height adjustment, manual back depth adjustment. Seat height adjusts from 17" to 22". Back height is 17". Seat depth is 18½". Overall width shall be 19¾". Maximum overall height is 39".	607.00	212.45	206.38	185.14	176.03	169.96	161.46	1
4301	<b>√</b> pg. 33	Task, pneumatic seat-height adjustment, tilt tension control, seat and back tilt as unit, upright position tilt lock. Seat height adjusts from 17%" to 22%". Back height is 16%". Seat depth shall be 18%". Overall width is 19%". Maximum overall height is 38".	647.00	226.45	219.98	197.34	187.63	181.16	172.10	1

108.00

89.00

48.00

50.00

37.80

31.15

16.80

17.50

36.72

30.26

16.32

17.00

32.94

27.15

14.64

15.25

31.32

25.81

13.92

14.50

30.24

24.92

13.44

28.73

23.67

12.77

1

1

1

#### **Optional Accessories**

43WARM

43TARM

U43CAST











- Upholstery and base color codes are listed below.
- To order, specify the model number, upholstery and frame finish color (e.g., 4300-GRY215-BLK01).

Wing arm, non-adjustable. Black frame.

urethane arm rest. Black frame.

Soft caster pack (5).

Fixed Glides (5 pack).

T-arm, adjustable height, padded self-skinned

**Upholstery Colors:** Confetti Black-BLK258 Confetti Burgundy-RED216

Base Color: Char Black-BLK01

Confetti Grey-GRY215 Confetti Navy-BLU214

<b>OFFICE &amp; AD</b>	OFFICE & ADMINISTRATION FURNITURE SOLD IN FULL CARTONS ONLY											
				List Price	(Tailgate Net Price)					Units		
	Quick	Classroom		F.O.B.	\$0-	\$1,001-	\$4,001-	\$15,001-	\$40,001-	\$100,001-	Per	
Model No.	Ship	Basics	Description	Warehouse	\$1,000	\$4,000	\$15,000	\$40,000	\$100,000	\$250,000	Ctn.	



4400 SERIES								
4440A		<b>√</b> pg. 33	Guest seating, Black mesh back, molded foam Black fabric seat, Black contoured arms, 4 leg Black steel tube frame, Black nylon floor glides. Seat: 18"D x 18"/4"W x 19"H.	668.00	233.80	227.12	203.74	193.72
4442A			Task chair. 1 paddle, tilt lock mechanism, pnuematic seat height adjustment, padded swing back pivoting arms, polyurethane dual wheel casters, 25" nylon base, air fresh mesh back, molded foam black fabric seat. 23½"W x 26"D x 32½"-35¾"H.	772.00	270.20	262.48	235.46	223.88
4445A	<b>J</b> pg. 7		Task seating, Black mesh mid-back, molded foam Black fabric seat, height and width adjustable arms, seat slider, tilt tension control, 4 paddle task mechanism, dual wheel casters. Seat: 19"D x 21"W x 18%"-22%"H.	1296.00	453.60	440.64	395.28	375.84
4448A		<b>√</b> pg. 33	Executive conference seating, mid-back, Black Eco leather (PU) upholstery, polished aluminum arms with scuff-resistant arm pads, 5 position tilt lock, tilt tension control, pneumatic seat height adjustment, polished	1557.00	544.95	529.38	474.89	451.53

aluminum 27" base, dual wheel casters. Seat: 19%"D x 20½"W x 17%"-20½"H. Executive conference seating, high-back,

Black Eco leather (PU) upholstery, polished

aluminum arms with scuff-resistant arm pads, 5 position tilt lock, tilt tension control, pneumatic seat height adjustment, polished aluminum 27" base, dual wheel casters. Seat: 19%"D x 20½"W x 17%"-20½"H.



# **HOW TO ORDER:**

4449A

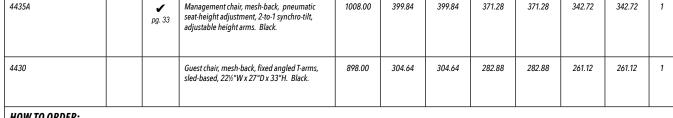
• To order, specify the model number (e.g., 4440A-BLK01-BLK01).

**MESH-BACK OFFICE CHAIRS** 

pg. 33







1819.00

636.65

618.46

# **HOW TO ORDER:**

• To order, specify the model number and BLK01 (e.g., 4435A-BLK01).



LOUNGE & RECEPTI	OUNGE & RECEPTION FURNITURE										
LGC333133			Reception chair, upholstered, 33½"Wx 31"D x 33"H.	3420.00	823.20	823.20	764.40	764.40	705.60	705.60	1
LGC573133			Reception love seat, upholstered, 56½"W x 31"D x 33"H.	4889.00	1176.56	1176.56	1092.52	1092.52	1008.48	1008.48	1

#### **HOW TO ORDER:**

- Upholstery colors and color codes are listed below.
- To order, specify the model number and color (e.g., LGC333133-RED257).

**Upholstery Colors:** Sway Blue Sea-BLU252 Sway Red River-RED257 Sway Silver Fish-GRY248



187.04

216.16

362.88

435.96

509.32

554.80

527.51

177.69

205.35

344.74

414.16

483.85

2

1

1

1

HANDLING 8	& STO	ORAC	GE EQUIPMENT						SOLD IN F	FULL CARTONS	S ONLY
				List Price	(Tailgate Net Price)						
	Quick	Classroom		F.O.B.	\$0-	\$1,001-	\$4,001-	\$15,001-	\$40,001-	\$100,001-	No. of Ctns.
Model No.	Ship	Basics	Description	Warehouse	\$1,000	\$4,000	\$15,000	\$40,000	\$100,000	\$250,000	Per Unit

pg. 13	cooker coat finish.  Chair truck/storage cart for models 162, 167, 168, 188 folding chairs, 32 chair capacity. 76"Lx 21"W x 38%"H (handle). Char Black.  Chair truck/storage cart for models 162, 167, 168, 188 folding chairs, 42 chair capacity. 100"L x 21W" x 38%"H (handle).  Chair truck/storage cart for models 162, 167, 168, 188 folding chairs, rack style, 84 chair	931.00 978.00	325.85 342.30	316.54	283.96 298.29	269.99	260.68 273.84	247.65 260.15	1
pg. 13	168, 188 folding chairs, 32 chair capacity. 76"L x 21"W x 38%"H (handle). Char Black.  Chair truck/storage cart for models 162, 167, 168, 188 folding chairs, 42 chair capacity. 100"L x 21W" x 38%"H (handle).  Chair truck/storage cart for models 162, 167, 168, 188 folding chairs, rack style, 84 chair	978.00	342.30						
pg. 13	168, 188 folding chairs, 42 chair capacity. 100"L x 21W" x 38%"H (handle).  Chair truck/storage cart for models 162, 167, 168, 188 folding chairs, rack style, 84 chair			332.52	298.29	283.62	273.84	260.15	1
- 1	168, 188 folding chairs, rack style, 84 chair	1649.00							
	capacity. 68"L x 30%"W x 80"H (loaded). 68"L x 30%"W x 69%"H (unloaded).		577.15	560.66	502.95	478.21	461.72	438.63	1
<b>√</b> pg. 13	Chair truck for selected Virco stack chairs, standard 2-wheel.  40%"L x 20%"W x 61"H.	615.00	215.25	209.10	187.58	178.35	172.20	163.59	1
	Chair truck for selected Virco stack chairs, deluxe 4-wheel. 69%"L x 23%"W x 44%"H.	1210.00	423.50	411.40	369.05	350.90	338.80	321.86	2
	Chair truck/hand cart for Ultrastack™ chairs, deluxe 4-wheeled. 26"L x 24¾"D x 17"H.	1296.00	453.60	440.64	395.28	375.84	362.88	344.74	1
	Chair truck/storage cart for I.Q.* Series sled- based chairs, deluxe 4-wheeled. The unit shall hold a maximum of 10 model 264617 chairs. 35"L x 23%"W x 23"%"H.	975.00	341.25	331.50	297.38	282.75	273.00	259.35	1
	Chair truck/storage cart for Virtuoso® Series chairs, deluxe 4-wheeled. This unit shall hold a maximum of 12 of models 2945 and 2945P chairs. 45½"L x 25½"W x 44½"H.	1350.00	472.50	459.00	411.75	391.50	378.00	359.10	1
	pg. 13	pg. 13  dard 2-wheel.  40%"Lx 20%"Wx 61"H.  Chair truck for selected Virco stack chairs, deluxe 4-wheel. 69%"Lx 23%"W x 44%"H.  Chair truck/hand cart for Ultrastack™ chairs, deluxe 4-wheeled. 26"Lx 24%"D x 17"H.  Chair truck/storage cart for I.Q.® Series sledbased chairs, deluxe 4-wheeled. The unit shall hold a maximum of 10 model 264617 chairs. 35"Lx 23%"Wx 23"%"H.  Chair truck/storage cart for Virtuoso® Series chairs, deluxe 4-wheeled. This unit shall hold a maximum of 12 of models 2945 and 2945P chairs.	pg. 13  dard 2-wheel.  40%"L x 20%"W x 61"H.  Chair truck for selected Virco stack chairs, deluxe 4-wheel. 69%"L x 23%"W x 44%"H.  Chair truck/hand cart for Ultrastack™ chairs, deluxe 4-wheeled. 26"L x 24%"D x 17"H.  Chair truck/storage cart for I.Q.® Series sled- based chairs, deluxe 4-wheeled. The unit shall hold a maximum of 10 model 264617 chairs. 35"L x 23%"W x 23"%"H.  Chair truck/storage cart for Virtuoso® Series chairs, deluxe 4-wheeled. This unit shall hold a maximum of 12 of models 2945 and 2945P chairs.	pg. 13  dard 2-wheel.  40%"L x 20%"Wx 61"H.  Chair truck for selected Virco stack chairs, deluxe 4-wheel. 69%"L x 23%"Wx 44%"H.  Chair truck/hand cart for Ultrastack™ chairs, deluxe 4-wheeled. 26"L x 24%"D x 17"H.  Chair truck/storage cart for I.O.® Series sled- based chairs, deluxe 4-wheeled. The unit shall hold a maximum of 10 model 264617 chairs. 35"L x 23%"Wx 23"%"H.  Chair truck/storage cart for Virtuoso® Series chairs, deluxe 4-wheeled. This unit shall hold a maximum of 12 of models 2945 and 2945P chairs.	pg. 13    dard 2-wheel.     40%"L x 20%"Wx 61"H.     Chair truck for selected Virco stack chairs, deluxe     4-wheel.     69%"L x 23%"W x 44%"H.     Chair truck/hand cart for Ultrastack™ chairs, deluxe 4-wheeled.     26"L x 24%"D x 17"H.     Chair truck/storage cart for I.Q.* Series sled-based chairs, deluxe 4-wheeled. The unit shall hold a maximum of 10 model 264617 chairs.     33"L x 23%"W x 23"%"H.     Chair truck/storage cart for Virtuoso* Series chairs, deluxe 4-wheeled. This unit shall hold a maximum of 12 of models 2945 and 2945P chairs.     1296.00	pg. 13    dard 2-wheel.     40%"L x 20%"W x 61"H.     Chair truck for selected Virco stack chairs, deluxe     4-wheel.     69%"L x 23%"W x 44¾"H.     Chair truck/hand cart for Ultrastack™ chairs, deluxe     26"L x 24%"D x 17"H.     Chair truck/storage cart for I.Q.* Series sled-based chairs, deluxe 4-wheeled. The unit shall hold a maximum of 10 model 264617 chairs.     35"L x 23%"W x 23"%"H.     Chair truck/storage cart for Virtuoso* Series chairs, deluxe 4-wheeled. This unit shall hold a maximum of 12 of models 2945 and 2945P chairs.     1296.00     423.50     411.40     369.05     440.64     395.28     395.28     440.64     395.28     395.28     440.64     395.28     459.00     472.50     459.00     411.75     411.40     423.50     423.50     440.64     440	pg. 13       dard 2-wheel.         40%"L x 20%"Wx 61"H.         Chair truck for selected Virco stack chairs, deluxe 4-wheel.       1210.00       423.50       411.40       369.05       350.90         69%"L x 23%"W x 44%"H.       Chair truck/hand cart for Ultrastack™ chairs, deluxe 4-wheeled.       1296.00       453.60       440.64       395.28       375.84         Chair truck/storage cart for I.Q.® Series sled-based chairs, deluxe 4-wheeled. The unit shall hold a maximum of 10 model 264617 chairs. 35"L x 23%"Wx 23%."H.       975.00       341.25       331.50       297.38       282.75         Chair truck/storage cart for Virtuoso® Series chairs, deluxe 4-wheeled. This unit shall hold a maximum of 12 of models 2945 and 2945P chairs.       1350.00       472.50       459.00       411.75       391.50	pg. 13  dard 2-wheel.  40%"L x 20%"W x 61"H.  Chair truck for selected Virco stack chairs, deluxe 4-wheel.  69%"L x 23%"W x 44%"H.  Chair truck/hand cart for Ultrastack™ chairs, deluxe 26"L x 24%"D x 17"H.  Chair truck/storage cart for I.0.® Series sled-based chairs, deluxe 4-wheeled. The unit shall hold a maximum of 10 model 264617 chairs. 35"L x 23%"W x 23"%"H x 23"%"W x 23"%"H.  Chair truck/storage cart for Virtuoso® Series chairs, deluxe 4-wheeled. This unit shall hold a maximum of 12 of models 2945 and 2945P chairs.	Description   Description

• To order, specify the model number and frame finish color (e.g., HCT4-BLK01).

	TABLE TRUCKS  All steel frames. Chair trucks and	TABLE TRUCKS All steel frames. Chair trucks are available with a powder coat finish.											
	HRTT1	<b>√</b> pg. 13	Table truck/storage cart for round and oval tables, stores 10 traditional or 7 Core-a-Gator* tables. 72"L x 30"W x 55"H.	2279.00	797.65	774.86	695.10	660.91	638.12	606.21	1		
*	НТТ6	<b>✓</b> pg. 13	Table truck/storage cart. Capacity for models 601872, 602472, 603072, 623072 is 15 tables; Capacity for model 603672 is 13 tables; Capacity for models 611872, 612472, 613072, 613672 is 12 tables. 77%"Lx31%"Wx48%"H.	1162.00	406.70	395.08	354.41	336.98	325.36	309.09	1		
	нтт8	<b>p</b> g. 13	Table truck/storage cart. Capacity for models 601896, 602496, is 15 tables; Capacity for model 623096 is 14 tables; Capacity for models 603096, 611896, 613096, 613696 is 12 tables; Capacity for model 603696 is 11 tables. 101%" x 31%" W x 48%" H.	1302.00	455.70	442.68	397.11	377.58	364.56	346.33	1		
	HOW TO ORDER.			1		ļ					L		

• To order, specify the model number and frame finish color (e.g., HRTT1-BLK01).

HANDLING 8	& ST(	ORAG	GE EQUIPMENT						SOLD IN F	ULL CARTONS	S ONLY
				List Price	(Tailgate Net Price)					Units	
	Quick	Classroom		F.O.B.	\$0-	\$1,001-	\$4,001-	\$15,001-	\$40,001-	\$100,001-	Per
Model No.	Ship	Basics	Description	Warehouse	\$1,000	\$4,000	\$15,000	\$40,000	\$100,000	\$250,000	Ctn.

7556.00

6127.00

5928.00

6516.00

6265.00

6645.00

6432.00

729.00

8333.00

5161.00

6181.00

6369.00

6629.00

729.00

2644.60

2144.45

2074.80

2280.60

2192.75

2325.75

2251.20

2916.55

1806.35

2163.35

2229.15

2320.15

255.15

2569.04

2083.18

2015.52

2215.44

2130.10

2259.30

2186.88

2833.22

1754 74

2101.54

2165.46

2253.86

247.86

2304.58

1868.74

1808.04

1987.38

1910.83

2026.73

1961.76

222.35

2541.57

1574.11

1885.21

1942.55

2021.85

222.35

2191 24

1776.83

1719.12

1889.64

1816.85

1927.05

1865.28

211.41

2416.57

1496 69

1792.49

1847.01

1922.41

211.41

2115.68

1715.56

1659.84

1824.48

1754.20

1860.60

1800.96

204.12

2333.24

1445.08

1730.68

1783.32

1856.12

204.12

2009 90

1629.78

1576.85

1733.26

1666.49

1767.57

1710.91

193.91

2216.58

1372 83

1644.15

1694.15

1763.31

193.91

1

1

1

1

1

1

1

1

1

1

1

1

1

1

#### LARGE-SCALE CHAIR STORAGE

All steel frames. Chair trucks are available with a powder coat finish.

Optional starter blocks must be used to hold casters off the floor when units are stacked. For starter blocks, specify SCTSBL.

198G.

Chair truck for upholstered stack chairs.

Chair truck for twenty-eight model 190G and

Chair truck for twenty-eight model 190G and

Chair truck for thirty-six model 190G and 198G.

Chair truck for thirty-six model 190G and 198G.

Chair truck for fifty model 190G and 198G

Chair truck for fifty model 190G and 198G.

Optional starter blocks must be used to hold

casters off the floor when units are stacked.

Table truck for storing 60", 66" and 72" round

Table truck for storing 18" x 60" and 18" x 72"

Table truck for storing 18" x 60" and 18" x 72"-

96" folding tables. 102%"Lx 39%"Wx 55%"H. Table truck for storing 30" x 72" and 36" x 72"

Table truck for storing 18" x 72"-96"; 30" x 48"-

96"; 36" x 72"-96"; 30" x 72" crescent; 60" half round folding tables. 102%"Lx 39%"W x 55%"H.

Optional starter blocks must be used to hold

casters off the floor when units are stacked.

folding tables. 791/4"L x 391/4"W x 551/4"H.

folding tables. 791/4"L x 391/4"W x 551/4"H.

and oval folding tables. 791/4"L x 391/4"W x

105"L x 60"W x 74¾"H.

81"Lx 43%"W x 58%"H.

81"L x 43%"W x 58%"H.

98%"L x 43%"W x 58%"H.

98%"L x 43%"W x 58%"H.

127%"L x 43%"W x 58%"H.

127%"L x 43%"W x 58%"H.



SCT11SU

SCT1978SU

SCT1978KD

SCT1996SU

SCT1996KD

SCT19125SU

SCT19125KD











1	1	1	





TT57SU

TT1872SU

TT1896SU

TT3072SU

TT3096SU

### **HOW TO ORDER:**

**Optional Accessories** 

• To order, specify the model number and frame finish color (e.g., SCT11SU-BLK01).

#### LARGE-SCALE TABLE STORAGE

All steel frames. Chair trucks are available with a powder coat finish.

Optional starter blocks must be used to hold casters off the floor when units are stacked. For starter blocks, specify SCTSBL.

85%"H.











1	۵	-	3	
- 1			B.	
ı				
٩			pr.	

2	
86	
-	H

<b>Optional Accessories</b>
SCTSBL

**HOW TO ORDER:** • To order, specify the model number and frame finish color (e.g., TT57SU-BLK01).

OPTIONAL A	CCE:	SSOR	RIES						SOLD IN F	ULL CARTONS	SONLY
				List Price	(Tailgate Net Price)					Units	
	Quick	Classroom		F.O.B.	\$0-	\$1,001-	\$4,001-	\$15,001-	\$40,001-	\$100,001-	Per
Model No.	Ship	Basics	Description	Warehouse	\$1,000	\$4,000	\$15,000	\$40,000	\$100,000	\$250,000	Ctn.

OPTIONAL ACC	ESSORIES									
TP SERIES										
TP36		TP Series Power Kit for 36" tables; includes 2 each duplex power receptacles underneath the table, brackets for receptacles, 6" jumper between receptacles, 18" jumper to next table, Black only.	276.00	96.60	93.84	84.18	80.04	77.28	73.42	1
TP48		TP Series Power Kit for 48" tables; includes 2 each duplex power receptacles underneath the table top, brackets for receptacles, 18" jumper between receptacles, 18" jumper to next table, Black only.	286.00	100.10	97.24	87.23	82.94	80.08	76.08	1
TP54		TP Series Power Kit for 54" tables; includes 2 each duplex power receptacles underneath the table top, brackets for receptacles, 24" jumper between receptacles, 18" jumper to next table, Black only.	293.00	102.55	99.62	89.37	84.97	82.04	77.94	1
TP60		TP Series Power Kit for 60" tables; includes 2 each duplex power receptacles underneath the table top, brackets for receptacles, 30" jumper between receptacles, 18" jumper to next table, Black only.	300.00	105.00	102.00	91.50	87.00	84.00	79.80	1
TP72		TP Series Power Kit for 72" tables; includes 3 each duplex power receptacles underneath the table top, brackets for receptacles, 42" jumper between receptacles, 18" jumper to next table, Black only.	314.00	109.90	106.76	95.77	91.06	87.92	83.52	1
TPBRAK		Kit, Bracket, 4TRAC, bracket for receptacle, includes screws	3.00	1.05	1.02	0.92	0.87	0.84	0.80	1
ТРЕН10		TP Series Power Entry Pigtail, 10' long, for hard- wire connection; required for single stand-alone table or one for each row of networked tables; not to exceed 13 - duplex receptacles per circuit, or 26 - 15 Amp duplex receptacles per power infeed maximum, Black only.	214.00	74.90	72.76	65.27	62.06	59.92	56.92	1
ТРЕН6		TP Series Power Entry Pigtail, 6' long, for hard- wire connection; required for single stand-alone table or one for each row of networked tables; not to exceed 13 - duplex receptacles per circuit, or 26 - 15 Amp duplex receptacles per power infeed maximum, Black only.	164.00	57.40	55.76	50.02	47.56	45.92	43.62	1
TPEP10		TP Series Power Entry, Plug-In, 10' long, for plug-in connection; required for single standalone table or one for each row of networked tables; not to exceed 13 - duplex receptacles per circuit, or 26 - 15 Amp duplex receptacles per power infeed maximum, Black only.	387.00	135.45	131.58	118.04	112.23	108.36	102.94	1
TPEP6		TP Series Power Entry, Plug-In, 6' long, for plug- in connection; required for single stand-alone table or one for each row of networked tables; not to exceed 13 - duplex receptacles per circuit, or 26 - 15 Amp duplex receptacles per power infeed maximum, Black only.	280.00	98.00	95.20	85.40	81.20	78.40	74.48	1

OPTIONAL A	CCES	SSOR	RIES						SOLD IN F	FULL CARTONS	SONLY
				List Price			(Tailgate N	Net Price)			Units
	Quick	Classroom		F.O.B.	\$0-	\$1,001-	\$4,001-	\$15,001-	\$40,001-	\$100,001-	Per
Model No.	Ship	Basics	Description	Warehouse	\$1,000	\$4,000	\$15,000	\$40,000	\$100,000	\$250,000	Ctn.

OPTIONAL ACCESS	ORIES continu	ıed								
ТРЈ18		Jumper, 4TRAC, FF,3,18 - 18" jumper for 48" tables.	80.00	28.00	27.20	24.40	23.20	22.40	21.28	1
TPJ24		Jumper, 4TRAC, FF,3,24 - 24" jumper for 54" tables	85.00	29.75	28.90	25.93	24.65	23.80	22.61	1
ТРЈ30		Jumper, 4TRAC, FF,3,30 - 30" jumper for 60" tables.	90.00	31.50	30.60	27.45	26.10	25.20	23.94	1
TPJ42		Jumper, 4TRAC, FF,3,42 - 42" jumper for 72" tables.	102.00	35.70	34.68	31.11	29.58	28.56	27.13	1
ТРЈ6		Jumper, 4TRAC, FF,3,6 - 6" jumper for 36" tables.	69.00	24.15	23.46	21.05	20.01	19.32	18.35	1
TPREC1		Receptacle, 4TRAC, 3, A, 1, BB, Circuit #1.	77.00	26.95	26.18	23.49	22.33	21.56	20.48	1
TPREC2		Receptacle, 4TRAC,3,A,1,BB, Circuit #2.	77.00	26.95	26.18	23.49	22.33	21.56	20.48	1

#### **HOW TO ORDER:**

- To order, specify the model number (e.g., TPEP6).
- 1. The TP Series 4TRAC Power System is provided in a pigtail hardwire (TPEH6 or TPEH10) or plug-in (TPEP6 or TPEP10) configuration.

  2. Customers purchasing the TP Series Power Kits listed above must also purchase a model TPEH6 or TPEH10 Power Entry pigtail for hardwire electrical connection; or a model TPEP6 or TPEP10 plug-in connection for each individual stand-alone table, or one per row of networked tables. Please review the model TPEH and TPEP descriptions above for more information.

  3. Virco's TP Series 4TRAC Power System can be adapted to any Virco table series.
- 4. Grommets and miniports are not included in TP Series Power Kits. If desired, Sales Representatives should be careful to note required grommet or miniport locations on tables with their
- 5. We suggest the use of additional Virco wire management solutions when installing TP Series Power Kits.
- 6. Customers are always required to run and install data cables and connections from their source in the wall or floor to the miniports on the tables.

Virco® 169

NUMERICAL ORDER	Page No.	NUMERICAL ORDER	Page No.	NUMERICAL ORDER	Page No.	NUMERICAL ORDER	Page No.	NUMERICAL ORDER	Page No
12018	16,67	266015GC	38	482460	8,24,79	50363630	82	53LF424D	31,15
1201927SG	2,16,67	266017GC	38	482460L0	8,24	50366030	82	53LF425D	158
12024	16,67	266017GCLS	38	482472	24,79	50367230	82	53LFDD	153,15
1202533SG	67	267017BR	38	483036	79	5036R30	82	53MP1520BBF	30,13
12030	67	267017NBR	38	483048	24,79	5042R30	82	53MP1520BF	13
12118	2,16,67	2700BR	37	483048L0	24	50484830	82	53MP1520FF	
1211927SG	2,16,67	2703MBTT	162	483060	8,24,79	5048R30	82	53MP1520PBF	13
12124		2703NDMBTT		483060L0		5060R30		53RTNLP	
1212533SG		2703NDTT		483072		5060RADJ		53RTNRP	
12130		2703TT		483072L0		50B00M30		53TW1	
12218		2800PN		483636	•	50BU506030		53TW2	
1221927SG		2945		483660		50CL04830		53TW2	
12224				483672		50C00P7230		53TW4	
		2945TA							
1222533SG	,	2BC3636	,	483672L0	,	50FL0W6030		53VF152D	
12230		2BC3648		4836R		50HORS6030		53VF154D	,
12318		2BC4836		4842R	,	50H0RS60DC30		53VF155D	
12324		2BC4848		484848		50HUB4830		53VF182D	
12330		2S3424	161	4848R	8,24,79	50HUB6030	83	53VF184D	15
1251836	16,68	2S4812	161	4848RLO	9,24	50KID7230	25,83	53VF185D	15
1251836B	16,68	2S4824	161	4860R	24,79	50KID72ADJ	25	543	7,23,74
162	12,16,127	3012	2,17,39	48BU5060	80	50LF306030	83	546	7,23,7
165	127	3014	2,17,39	48CL048	79	50NEST4830	83	54VF152D	32,160
167	12,16,127	3016		48C00P72	24,79	50NEST5430	83	54VF154D	12,32,16
168		3018		48FL0W60		50NEST54ADJ		54VF155D	
188		3312		48FLOW60LO		50NEST6030		54VF182D	
190		3314		48FLRLEG		50NEST60ADJ		54VF184D	
198		3316		48HORSE60	•	50PIN6030		54VF185D	
198ARM		3318		48HORSE60DC	,	50SL223230		57246030	
2012		3400BRL		48HORSE60L0		50SL304830		572460ADJ	
2014		3400BRM		48HUB48		50SL305430		57247230	
2016		3400LABRL		48HUB60		50SL3054ADJ		572472ADJ	
2018		3400LABRM		48KID72		50SL306030	,	57306030	
2050		3400LANBRL		48KID72L0	•	50SL3060ADJ		573060ADJ	
2050ELP		3400LANBRM	40	48LF3060	80	50SL364830	83	57307230	
2260ELGC		3400NBRL		48NEST48		50SL365430	83	601860	
2260ELGCLS		3400NBRM	17,40	48NEST54		50SL366030	83	601872	10,29,10
2260PGC	36	3640BRL	40	48NEST60	24,80	50SPK4830	83	601896	10,29,10
2301-15TT	161	3640BRM	17,40	48PIN60	80	50SPK6030	83	602448	109
2301DFND	161	3640NBRL	40	48SL3048	80	50SWV5430	25,83	602460	29,109
2321	161	3640NBRM	40	48SL3054	24,80	50SWV54ADJ	25	602472	29,109
2325	32,161	3700BRL	40	48SL3060	24,80	50TRAP4830	83	602496	29,109
2400BR		3700BRM		48SL3648		50TRAP6030		603060	•
2400NBR	,	3818LS		48SL3654		50TRAP60ADJ	•	603072	
2440BR		3821LS		48SL3660		50TRAP8430		603096	
2440NBR		3860GC		48SPK48		533048RP		603672	
2501		3860GCLS	,	48SPK60		533060		603696	
						533066LP	,		
2501-30TT		402436SC		48SWV54				6060R	
2502		4100	•	48TRAP48	,	533066RP		611872	,
2509-24DF		4300	,	48TRAP60		53CAB361830		611896	
2513		4301	•	48TRAP60L0		53CAB361842		612472	
2601	32,161	43TARM	164	48TRAP84	80	53CAB361852	163	612496	
2612	36	43WARM	164	50243630	82	53CAB361864	163	613060	
2614	36	4430	165	50244830	82	53CAB361872	32,163	613060CR	110
2616	36	4435A	33,165	50246030	82	53DRWR60	30,138	613072	29,110
2618	17,36	4440A		50247230	82	53FKEY138,153,158	3,159,160,000	613096	29,110
264513	38	4442A		50303630	82	53LF302D	158	613672	
264515		4445A		50304830		53LF304D		613672CR	
264517		4448A	,	503048ADJ	•	53LF305D		613696	
2645TAF		4449A		50306030		53LF362D		6160HR	
264613		482436		503060ADJ		53LF364D		6160R	
264615 264615		482448	,	50307230	•	53LF365D		6166R	
					•				
264617		482448L0		503072ADJ	•	53LF422D		6172HR	

NUMERICAL ORDERPage No.	NUMERICAL ORDERPage No.
6172R29.110	785CT
621872110	785M
621896110	785MBB
623072110	785MBBCT70
623096110	785MBBM 7.23
623672110	792026BB71
623696110	792026BBM71
6260R110	792448111
63817112	792448BB71
63822112	793060111
63822SU112	793072111
66129113	793672111
66133113	79HEXM71
6613336113	790CTM71
6613341113	87123,71
66140113	871M23
6614036113	872048QR86
6614041113	872430CC86
66222113	872436 25,86
66229113	872436SC87
66422113	872448 10,25,86
66433113	872460 10,25,86
66822112	87247225,86
6682230112 66833112	87372 873030CC86
66833SU112	87303686
66920112	87304825,86
66GLD113	873060
68187290	87307210,86
682060	87367286
682060ADJC27	877123.71
68245490	8771M23
68246027,90	878
68306027,90	87PF243684
683060ADJC27	87PF244884
68307290	87PF246084
68367290	87PF247284
68426090	87PF303684
6848R90	87PF304884
6860R90	87PF306084
72369	87PF307284
72BRLBM22	87PFHR4884
72BRLBN30M22	87PFHR6084
72LB69	87PFHR8484
72LBM	87PFSHLF4885
72LBN3069	87TRAP4886
72LBN30M 22,69	87TRAP6086
7302573 7302773	87TRAP8486
7303073	880230,129 8806129
7332573	8830SBG129
7332773	891512,30,130
7333073	8916SB130
7352573	8916SBCB130
7352773	891730,130
7353073	8918SB130
73ADJM72	8919SB130
73QADJM72	8920SB130
751MBB 6,22,69	892530,130
751MBBM22	892612,30,130
765MBB 6,22,70	8936SB130
7857,23,70	8970SB130

NUMERICAL ORDERPage No.
90103,18,41
90123,18,41
90143,18,41
90163,18,41
90183,18,41
9050 18,41
9050P3,18
9260GCLS41
9260PGC 18,41
9400BR 3,18,42
9400LABR 18,42
9400LANBR42
9400NBR18,42
961241
9614 18,41
9616 18,41
9618 18,41
9640BR 18,42
9640NBR42
9700BR 3,18,42
9700BRLH42

ALPHABETICAL ORDERPage N
ANROCK144
ANROCK164
ANROCK184
ANS14
ANS24
ANS34
ANS44
ANT14
ANTASK164
ANTASK18 18,44,5
ANTF14
ART24363612
ART426012
ART4260ADJ12
ARTCART12
ARTCARTSH12
ARTCNTR12
ARTDRY112
ARTDRY4012
ARTROLA12
BC363015
BC363615
BC364815
BC366015
BC367215
BCM363015
BCM364215
BCM3652 12,31,15
BCM367231,15
BCM368431,15
BCMCAST363515
BCMCAST364815
BCMCAST365815
BCMCAST367815
BCMCAST367815 BRDESLBLTUB12
BCMCAST3678

ALPHABETICAL ORDER	Page No.	ALPHABETICAL ORDER	Page No.	ALPHABETICAL ORD	ERPage No.	ALPHABETICAL ORDER	Page No.	ALPHABETICAL ORDER	?Page No.
CCA4	45	ECBROOMKIT	126	FTT3030	103	LGC333133	165	MTB15278	106
CCSG1	55	ECBROWSER	124	FTT3036	103	LGC573133	165	MTB172910	28,106
CCSG2	55	ECCF705		FTT3042	103	LIB3060	120	MTB172912	11,28,106
CCSG3		ECCH12		FTT3048	103	LIB3660	120	MTB172912AEB	28
CCSG4	55	ECCH14	123	FTT3060	11.27.103	LIB3672	120	MTB17298	
CCW1		ECCOT		FTT3072		LIB4848		MTB193110W	,
CCW2		ECCUB2436TTC		FTT3084		LIB48R		MTB193112W	
CCW3		ECCUB244815		FTT52448		LIB48RLO		MTB19318W	
CCW4		ECCUB244818		FTT53048		LIBCH16		MTB015275	
CCZ1		ECCUB249615		FTTCPU		LIBCH18		MTB017295	
CCZ2		ECCUB304815		FVF18534DF		LIBLIT11		MTC8	
CCZ3		ECCUB304818						MTC8AEBG	
				HCOATRAK48		LIBLIT23 LIBRARBOOKB			
CCZ4		ECCUB304829		HCT2646				MTC8G	
CF30		ECCUB309615		HCT2945		LIBSTPSTL		MTS15271216	
CF36		ECCUB3420S		HCT4		LPDU39		MTS17291012	
CF41R36		ECCUB364815		HCT4100		LPSA361282		MTS17291012AE	
CF41R42		ECCUB364818		НСТ6		LPSS371282		MTS17291212	
CLOCK12	135	ECCUB3648TT12		HCT6072	,	LS2A362442	120	MTS17291212AE	28
CPUCADDY 85,86,9	93,98,103,104	ECCUB483615	125	HCT789	13,166	LS2P3642	121	MTS19311012W	
CS18	19,53	ECCUB4836TT25	125	HCT8	13,166	LS2S372442	120	MTS19311212W	108
CS25	116	ECCUB4836TT30	125	HCTTRASH		LSA361282	120	MTS193188W	
CS30		ECCUB484816		HRTT1		LSB3682		MTSE15271012	
CT24488ADJ	102	ECDOLLBED		HTT6		LSS371282	120	MTSE17291012	107
CT24548ADJ		ECDOLLCHAIR		HTT8		LSU39		MTS0152758	
CT24608ADJ		ECDRESS		HWT2430		LT3672		MTS0172958	
CT24728ADJ		ECEASLE		HWT2436		LT48R		MTS0193156W	
CT24728ADJ		ECIRONSET				LTS2260829		N212	
				HWT2442					
CT30488ADJ		ECKTCHN		HWT2448		LTS2272829		N214	
CT30548ADJ		ECKTCNTR		HWT2460		LTS2284829		N216	
CT30608ADJ		ECLCTRNWHT		HWT2472		LTS2296829		N218	
CT30728ADJ		ECLOK3655		HWT2484		LTS2460829		N218EL	, ,
CT36		ECLOK4848		HWT3030		LTS2472829	90	N240BR	
CT36488ADJ		ECLOK484816		HWT3036	104	LTS2484829	90	N240NBR	49
CT36548ADJ	102	ECLOK4854S		HWT3042	104	LTS2496829	90	N250	49
CT36608ADJ	102	ECMIRROR	126	HWT3048	104	LTS3048829	90	N260GC	49
CT36728ADJ	102	ECROCK12	123	HWT3060	104	LTS3054829	90	N260GCLS	49
CT41	115	ECROCK18	123	HWT3072	104	LTS3060829	90	N270BR	49
CW18	116	ECSINK	126	HWT3084	104	LTS3072829	90	N312	57
CW25	116	ECSTORPUZ		HWT52448	104	LTS3084829	90	N314	57
CW30		ECSTORTTCL12		HWT53048	104	LTS3096829		N316	
CZ18		ECSWT4617		IMS30481		LTS3654829		N318	
CZ18C		ECSWT4617T		IMS30482		LTS3660829		N3COBRM	
CZ18FRW		ECT2424L0		IMS30483		LTS3672829		N3CONBRM	
								N3CORBRM	
CZ25FRW		ECT2424L018		IMS30484		LTS36728RT29			
		ECTUEATED		IMS30561		LTS3684829		N3CORNBRM	
CZ30		ECTHEATER		IMS30562		LTS3696829		N3LAB	
CZ30FRW		FABEDPD		IMS30563		MAILCTR		N3TASK16	
DV4860		FACAB		IMS30564		MC2432		N3TASK18	
DV6060	137	FASCALE	135	IMT1	75	MET		N912	
DVCAST	137	FASTOOL	135	IMT2	75	METB18	77	N914	4,19,50
DVCON	137	FATREAT	135	IMT3	75	METD30	77	N916	4,19,50
DVCON90	137	FLAGHOLD	135	IMT4	75	METS12	77	N918	4,19,50
DVF00T	137	FLAGIN1624	135	IMTIT	75	MMKEY 138,153,15	8,159,160,000	N918TA	50
EC3ESLMRK		FLAGIN2436	135	IMTS	75	MT30144	27,105	N918TAF	
ECBEAN		FLAGIN3660SET		KAV2418ADJ		MT30144AE	•	N9COBR	
ECBKRAK5		FTT2430		KBRKT2		MT3096		N9CONBR	
ECBKRAK5DF		FTT2436		KPHYSED		MT48R		N9CORBR	
ECBKRAK6BRD		FTT2442		KPRE183539		MT600CT		N9CORNBR	
ECBKRAKDH		FTT2448		L9032		MT60R		N9LAB	
ECBLOCKBIN		FTT2460		LBT33		MT72R		N9SLEDBR	
ECBLOCKS183		FTT2472		LCTRND		MTB152710		N9SLEDNBR	
ECBNPLAY	126	FTT2484	103	LEP39	121	MTB152712	28,106	N9TASK16	50

ALPHABETICAL ORDER N9TASK18	-	ALPHABETICAL ORDER PR2472RPT1	•	ALPHABETICAL ORDER PRHDL3082R45P	3	ALPHABETICAL ORDER PROSF72	3	ALPHABETICAL ORDER PT307226C	
	, ,,,,								
NCLSHRP R2448		PR2472RPT2 PR2472RPT3		PRHDL3082RL0 PRHDL3082RLT1		PROSL48		PT307227 PT307229	
R2448 R2448LPO		PR2472RPT4		PRHDL3082RLT2		PROSL60 PROSL64		PT307229	
R2448LPT1		PR2472RPT5		PRHDL3082RLT3		PROSL66		PT3072ADJ	
R2448LPT2		PR3048P		PRHDL3082RLT4		PROSL72		PT3072ADJC	
R2448LPT3		PR3060DP		PRHDL3082RLT5		PROSM48		PT3072ADJC	
R2448LPT4		PR3066P		PRHDL3082RRO		PROSM60		PT308429	
R2448LPT5		PR3072DP		PRHDL3082RRT1		PROSM64		PT308439	
R24480		PR3072P		PRHDL3082RRT2		PROSM66		PT30RHP26C	
R2448P		PRC2460DP		PRHDL3082RRT3		PROSM72		PT3672RT26C	
R2448RPO		PRC2460DP0		PRHDL3082RRT4		PROSMW48		PT3672RT27	
R2448RPT1		PRC2460DPT1		PRHDL3082RRT5		PROSMW60		PT3672RT29	
R2448RPT2		PRC2460DPT2		PRL3066CR39L		PROSMW64		PT3672RTADJ	
R2448RPT3		PRC2460DPT3		PRL3066CR39R		PROSMW66		PT3672RTADJC	
32448RPT4		PRC2460DPT4		PRL3066NPR45		PROSMW72		PT369029	
R2448RPT5		PRC2460DPT5		PRL3066NR39L		PRPS		PT369029C2	
R2448T1		PRC2472DP		PRL3066NR39R		PRU3082HD		PT369029C2GR1	
R2448T2		PRC2472DP0		PRL3066R45		PRWMP22		PT369029C2GR2	
12448T3		PRC2472DPT1		PRL3066R45P		PRWMP28		PT369029C2GR3	
32448T4		PRC2472DPT2		PRL3066RL0		PRWMP40		PT369029GR1	
R2448T5		PRC2472DPT3		PRL3066RLT1		PS18		PT369029GR2	
R2460		PRC2472DPT4		PRL3066RLT2		PS25		PT369029GR3	
R2460LP0		PRC2472DPT5		PRL3066RLT3		PS30		PT4284RT27	
R2460LPT1		PRFC321		PRL3066RLT4		PSTASK18		PT4284RT29	
R2460LPT2		PRFC322		PRL3066RLT5		PT246026C		PT4284RTADJ	
2460LPT3		PRFC323		PRL3066RR0		PT246027		PT484827	
R2460LPT4		PRFC641		PRL3066RRT1		PT246029		PT484829	
2460LPT5		PRFC6410		PRL3066RRT2		PT246029C2		PT4848ADJ	
24600		PRFC642		PRL3066RRT3		PT2460ADJ		PT489629	
2460RPO		PRFC6420		PRL3066RRT4		PT2460ADJC		PT489629GR1	
2460RPT1		PRFC643		PRL3066RRT5		PT2460ADJC2		PT489629GR2	
2460RPT2		PRFC6430		PRL3072CR39L		PT2460CR27		PT489629GR3	
2460RPT3		PRHD3060		PRL3072CR39R		PT2460CR29		PT48R26C	
R2460RPT4		PRHD3060P		PRL3072NPR45		PT2460CRADJ		PT48R27	
R2460RPT5		PRHD3066		PRL3072NR39L		PT247226C		PT48R29	
R2460T1		PRHD3066P		PRL3072NR39R		PT247227		PT48RADJ	
R2460T2		PRHD3076P		PRL3072R45		PT247229		PT48RADJC	
R2460T3		PRHD3082P		PRL3072R45P		PT247229C2		PT60HR26C	
R2460T4		PRHDL3076CR39L		PRL3072RL0		PT2472ADJ		PT60HR27	
R2460T5		PRHDL3076CR39R		PRL3072RLT1		PT2472ADJC		PT60HR29	
2466LPO		PRHDL3076NR39L		PRL3072RLT2		PT2472ADJC2		PT60HRADJ	
2466LPT1		PRHDL3076NR39R		PRL3072RLT3		PT303029		PT60HRADJC	
R2466LPT2		PRHDL3076R45	141	PRL3072RLT4		PT303039		PT60R27	
2466LPT3		PRHDL3076R45P		PRL3072RLT5		PT304826C		PT60R29	
R2466LPT4		PRHDL3076RL0		PRL3072RR0		PT304827		PT60RADJ	
2466LPT5		PRHDL3076RLT1		PRL3072RRT1		PT304829		PTBC2936	
12466P		PRHDL3076RLT2		PRL3072RRT2		PT304829C2		PTBC2948	
2466RPO		PRHDL3076RLT3		PRL3072RRT3		PT3048ADJ		PTBC4836	
2466RPT1		PRHDL3076RLT4		PRL3072RRT4		PT3048ADJC		PTBC4848	
2466RPT2		PRHDL3076RLT5		PRL3072RRT5		PT3048ADJC2		PTBC6036	
2466RPT3		PRHDL3076RRO		PRLS		PT306026C		PTBC6048	
2466RPT4		PRHDL3076RRT1		PRMP1620BBFC		PT306027		PTBC7236	
2466RPT5		PRHDL3076RRT2		PRMP1620FFC		PT306029		PTBC7248	
2472LPO		PRHDL3076RRT3		PRMP1624RBBF		PT306029C2		PTBC8436	
R2472LPT1		PRHDL3076RRT4		PRMP1624RBBFC		PT306039		PTBC8448	
R2472LPT2		PRHDL3076RRT5		PRMP1624RFF		PT3060ADJ		PTBKSTD	
R2472LPT3		PRHDL3082CR39L		PRMP1624RFFC		PT3060ADJC		PTC2472GR2	
R2472LPT4		PRHDL3082CR39R		PROSF48		PT3060ADJC2		PTD3060	
R2472LPT5		PRHDL3082NR39L		PROSF60		PT3060CR27		PTD3660BF	
R2472P		PRHDL3082NR39R		PROSF64		PT3060CR29		PTD3672BF	
	150	PRHDL3082R45		PROSF66		PT3060CRADJ		PTD3676P	

ALPHABETICAL ORDERPage No.	ALPHABETICAL ORDERPage No.	ALPHABETICAL ORDERPa	ge No.	ALPHABETICAL ORDER	RPage No.	ALPHABETICAL ORDERP	age No.
PTD4072SE138	S3672CSADJAE26	T3050	75	TE36548DADJ	97	TPREC1	169
PTD4484E138	SCI244830CSAE88	T3050L	75	TE36608D24	96	TPREC2	169
PTD4484SE138	SCI244830EP88	T3056P	75	TE36608D30	97	TPTP3 85,87,92,99,119,1	139,155
PTDCPU139,155	SCI245430CSAE26,88	T3056PL	75	TE36608DADJ	97	TR203630	93
PTHEX8429118	SCI245430EP11,26,88	T3060	75	TE36728D24	96	TR2036ADJ	94
PTHEX8429S118	SCI246030CSAE88	T3060L	75	TE36728D30	97	TR204230	
PTHEX9629118	SCI246030EP11,26,88	T3066P	23,75	TE36728DADJ	97	TR2042ADJ	94
PTHEX9629S118	SCI306030CSAE88	T3066PL	75	TEPS	133	TR204830	93
PTHEXSHELF46118	SCI306030EP26,88	T762ELECT 85,87,93,119,13		TEXTCPU		TR2048ADJ	
PTHVWC2118,155	SCISINKDEMO89	T87CPU		TGANG		TR205430	
PTHVWC3118,155	SCRN6060133	TD2128Y24M	,	TH24368YADJ		TR2054ADJ	
PTHVWCEND118,155	SCRN7070133	TD2128Y30M		TH24488YADJ		TR206030	
PTKID722991	SCT132	TD2128YADJM7		TH24548YADJ		TR2060ADJ	
PTKID7229C91	SCT11SU167	TD24488YADJBB	•	TH24608YADJ		TR207230	
PTLCASTER92,118	SCT19125KD167	TD24488YADJBR		TH24728YADJ		TR2072ADJ	
PTLCTRN134	SCT19125SU167	TD24488YADJBRT		TH30368DADJ		TR2072ADJ	
PTMODPNL592,118				TH30488DADJ			
	SCT1978KD167	TE20488Y24				TR2084ADJ	
PTMODPNL692,119	SCT1978SU167	TE20488Y30		TH30548DADJ		TR209630	
PTMS5145CCBTT162	SCT1996KD167	TE20488YADJ		TH30608DADJ		TR2096ADJ	
PTMS5145CMBTT162	SCT1996SU167	TE20548Y24		TH30728DADJ		TR243630	
PTMS5145CTT162	SCTSBL167	TE20548Y30		THD30488D30		TR2436ADJ	
PTPS133	SG1132	TE20548YADJ	96	THD30488DADJ	154	TR244230	
PTPSMOD133	SG1C30	TE20608Y24	96	THD30608D30		TR2442ADJ	94
PTPSSHELF133	SG41052	TE20608Y30	96	THD30608DADJ	154	TR244830	93
PTRL2448138	SG413 4,19,52	TE20608YADJ	27,96	THEC	101	TR244830TD	74
PTRU2242B138	SG4154,19,52	TE20728Y24	96	TKBMA291	139	TR244830WBTD	74
PTSHELF46118	SG418 4,19,52	TE20728Y30	96	TKBMT19 84,86	,93,95,119,139	TR2448ADJ	94
PTSTRAP92,119,139	SG418TABR54	TE20728YADJ	96	TKBMT24	84,86,93,95,	TR245430	93
PTTRAP8429118	SG418TAFBR54	TE24488Y24	96	98,103,119,139,154		TR2454ADJ	94
PTTRAP8429S118	SG41919,52	TE24488Y30	96	TKBMT27 2	25,27,84,85,86,	TR246030	
PTTRAP9629118	SGARMSKD132	TE24488YADJ		95,98,103,154	, , , , , , , , , ,	TR2460ADJ	
PTTRAP9629S118	SGC1CT55	TE24548Y24	•	TKBMT29	25 85 86 95	TR246630PRTD	
PTTRAY93,119,139,155	SGC2CT55	TE24548Y30		TKBMTC27		TR247230	
PTTROUGH93,119,139,155	SGC2M1553	TE24548YADJ		TKBMTC29		TR247230TD	
PTU3672BF0138	SGC2M18 20,53	TE24608Y24		TLCASTER		TR247230WBTD	
PTU3676P0139	SGC3CT55	TE24608Y30		TMOD27		TR2472ADJ	
REVEAL101	SGC4CT55	TE24608YADJ		TMOD27		TR248430	
RUG81113123	SGCANT1353	TE24728Y24		TMOD38	•	TR2484ADJ	
	SGCANT1553			TMOD48			
RUG99140123 RUGBL100140123	SGCANT1819,53	TE24728Y30 TE24728YADJ		TMOD54		TR249630 TR2496ADJ	
RUGCA90144123	SGCOBRM55	TE30368D24		TM0D72		TR303630	
RUGDA100140123	SGCONBRM55	TE30368D30		TP2460AGMTR		TR3036ADJ	
S187230CSAE89	SGFLROCK1553	TE30368DADJ		TP2472AGMTR		TR304230	
S187230EP89	SGFLROCK1853	TE30488D24		TP3060AGMTR		TR3042ADJ	
S206030CSAE89	SGLAB 20,54	TE30488D30		TP3072AGMTR		TR304830	
S206030EP89	SGLABP 20,54	TE30488DADJ		TP36		TR304830TD	
S245430CSAE 11,26,89	SGR2MTASK1854	TE30548D24	96	TP48		TR304830WBTD	74
S245430EP 26,89	SGROCK1353	TE30548D30	97	TP54		TR3048ADJ	94
S2454CSADJAE26	SGROCK1553	TE30548DADJ	97	TP60		TR3048ADJGR2	
S246030CSAE11,26,89	SGROCK1853	TE30608D24	96	TP72	168	TR305430	94
S246030EP26,89	SGSLEDBRM55	TE30608D30	97	TPBRAK	168	TR306030	94
S2460CSADJAE26	SGSLEDNBRM55	TE30608DADJ	27,97	TPEH10	168	TR3060ADJ	94
S2460CSADJCAE26	SGST13C52	TE30728D24	96	TPEH6	168	TR306630PRTD	74
S306030CSAE89	SGST15C52	TE30728D30	97	TPEP10	168	TR307230	94
S306030EP26,89	SGST18C52	TE30728DADJ	27,97	TPEP6		TR307230TD	74
S3060CSADJAE26	SGTALHKD132	TE36488D24	,	TPJ18		TR307230WBTD	
S307230CSAE89	SGTARHKD132	TE36488D30		TPJ24		TR3072ADJ	
S307230EP89	SGTASK1554	TE36488DADJ		TPJ30		TR363630	
S367230CSAE26,89	SGTASK1820,54	TE36548D24		TPJ42		TR3636ADJ	
S367230EP89	SGTASK18P 5,20,54	TE36548D30		TPJ6		TR364230	
JJU1 ZJULI07	JG1NJK101	1230370030	)	11 JU	107	111307430	74

ALPHABETICAL ORDER	.Page No.	ALPHABETICAL ORI	DERPage No.	ALPHABETICAL ORDE	RPage No.	ALPHABETICAL ORDER	Page No.
TR3642ADJ		TT1419		U42R		ZB00MM	21
TR364830	94	TT1872SU	167	U43CAST	164	ZBOOMSUM	21
TR3648ADJ	95	TT1896SU	167	U48R	112	ZB00MW	63
TR365430	94	TT2042830	100	U87CAST	85,87	ZBOX	99,155
TR3654ADJ	95	TT20428ADJ	100	U9024CAST	36,37,38,39,41,	ZBR	99,155
TR366030	94	TT2048830	100	44,49,50,52,54,57,5	59,60	ZBRT	99,155
TR3660ADJ	95	TT20488ADJ		U9050CAST	36,41,49	ZC1CT	62
TR367230		TT2060830		UB00K		ZC2CT	
TR3672ADJ		TT20608ADJ		UCLM		ZC2M15	
TRBH		TT2072830		UGANG	,	ZC2M18	
TRMP36		TT20728ADJ		UGLIDE		ZC3CT	
TRMP42		TT2442830		44,49,50,52,54,57,5		ZC4CT	
TRMP48		TT24428ADJ		UGRMT27	•	ZCANT13	
TRMP54		TT2448830		UGRMT35	,	ZCANT15	
TRMP60		TT24488ADJ		UPDRWL		ZCANT18	
TRMP72	95	TT2460830	100	USHLFTRAP48	81	ZCOBRM	60
TRMP84	95	TT24608ADJ	100	UTOTE	24,81	ZCONBRM	,
TRMP96	95	TT2472830	100	VSC203630U	78	ZDESK226025	64
TRSHCAN	136	TT24728ADJ	100	VSC204830U	78	ZDESK226027	64
TRSHCAN44R	136	TT3042830	100	VSC206030U	78	ZDESK226029	64
TRSHCAN55G	136	TT30428ADJ		VSC243630U	78	ZDESK25M	64
TRSHCAN55GLID		TT3048830		VSC244830U		ZDESK27M	
TRSHCANMED		TT30488ADJ		VSC2448ADJUSU		ZDESK29M	
TRSHCANOUT		TT3060830		VSC2454ADJUSU		ZDESK29QM	
TRSHCANREC		TT3060830		VSC246030U		ZDESK29W	
TS20368Y30		TT3072830		VSC2460ADJUSU		ZFLROCK15	
TS20368YADJ		TT30728ADJ		VSC247230U		ZFLROCK18	, ,
TS20488Y30		TT3072SU	167	VSC2472ADJUSU		ZFRD418BR	
TS20488YADJ	97	TT3096SU		VSC248430U	78	ZFRDCANT18	
TS20548Y30	97	TT57SU		VSC304830U	78	ZFRDCONBR	66
TS20548YADJ	97	TTSLD3048830		VSC3048ADJUSU	78	ZHEX30M	65
TS20608Y30	97	TTSLD30488ADJ	100	VSC3054ADJUSU	78	ZHEXBOXM	6,22
TS20608YADJ	97	TTSLD3060830	100	VSC306030U	78	ZHEXBOXMC2	22
TS20728Y30	97	TTSLD30608ADJ	100	VSC3060ADJUSU	78	ZHEXBRM	22
TS20728YADJ	97	TUP	93,98,119,154	VSC307230U	78	ZHEXM	22,65
TS24368T30	98	TUPD		VSC3072ADJUSU	78	ZHEXMC2	22
TS24368TADJ		TUPDHW		VSC308430U		ZHEXSUM	
TS24368Y30		TVCM		VSC309630U		ZLAB	
TS24368YADJ		TWC12	,	VSC364830U		ZOCT30M	
TS24488T30		TWC12		VSC366030U		ZOCTM	
TS24488TADJ		TWMB		VSC367230U		ZOCTSUM	
TS24488Y30		TWMP36		VSC368430U		ZR2MTASK18	
TS24488YADJ		TWMP48		VSC369630U		ZROCK13	,
TS24548T30		TWMP60		VSCPSP	78	ZROCK15	
TS24548TADJ	98	TWMP72	25,87	Z202630BHM	21	ZROCK18	6,20,59
TS24548Y30	97	TWMT36	99	Z202630M	62	ZSLEDBRM	
TS24548YADJ	97	TWMT48	99	Z2026SUM	62	ZSLEDNBRM	60
TS24608T30	98	TWMT54	99	Z203130M	63	ZSTCANT13	59
TS24608TADJ	98	TWMT60	99	ZADJ2026BHM	21	ZSTCANT15	21,59
TS24608Y30	97	TWMT72	99	ZADJ2026B0XM	5 <i>.</i> 21	ZSTCANT18	21,59
TS24608YADJ		U2424		ZADJ2026B0XMC2	*	ZTASK15	
TS24728T30		U2430		ZADJ2026M		ZTASK18	
TS24728TADJ		U24R		ZADJ2026MC2		ZU18LS	
TS24728Y30		U3030		ZADJ2031M		ZU21LS	
TS24728YADJ		U3042		ZBH		ZU410	
TT0919		U3048		ZB00M		ZU413	
TT121812		U30R		ZBOOMBBM	5,21	ZU415	5,20,58
TT12183		U3636	112	ZB00MBHM	21	ZU418	
TT12186	162	U36R	112	ZBOOMBRM	21	ZU418TABR	61

ALPHABETICAL ORDERPage	No.
ZUST13C	58
ZUST15C	58
7UST18C	58

### **GENERAL INFORMATION**

#### **PRODUCT EVALUATION & TESTING**

As a service to our customers and to assure superior levels of quality control, Virco tests and evaluates our products according to rigorous standards. Virco's product evaluation program includes applicable performance testing for strength, durability and stability as established by the Business and Institutional Furniture Manufacturer's Association and accepted by the American National Standards Institute.

#### **ANSI/BIFMA TESTED**

Virco's Ultrastack™, Virtuoso® and 8800 Series chairs; 2000 Series, I.Q. Series, 3000 Series, 4000 Series tables with standard-height legs, 4300 Series, 53 Series desks and returns, 53VF Series vertical files and 53LF lateral files, 53MP Series mobile pedestal units, 53CAB Series metal storage cabinets, 54VF Series vertical files, 6000, 6100 (Core-a-Gator®), 62000, 6800, 7900, 8700 871, 871M, 878 and Future Access® Series tables, 785 Series student desks, Sigma Series desks, 751 lift lid student desks, Jr. Executive student desks, 7900 Series desks, 72 Series student desks, 8900 Series chairs, 9000 Series, Analogy Series (except ROCK models), Civitas Series Seating (except ROCK models), Flip-Top Technology tables, Lunada® Series tables, N2 Series, Metaphor Series, Parameter® Series desks and returns, Plateau® Series round, rectangular and racetrack tables, Sage Series (except ROCK models), Makerspace, TEXT® Series tables, ZUMA Series (except ROCK models), 120, 121 and 122 Series Stools, included in this catalog have passed applicable performance tests for strength, durability, and stability as established by the Business and Institutional Furniture Manufacturer's Association International and accepted by the American National Standards Institute.

#### **UPHOLSTERY TESTING**

The following Virco upholstery materials pass California Technical Information Bulletin 117, Section E: Ultratexhyde vinyl, Bastille fabric, Confetti fabric, Express fabric, Linen vinyl, Pacifica fabric, Sedona fabric, Select vinyl, and fabric for Sage™ Series upholstered seating models.

#### **FURNITURE WITH OAK FINISH**

Virco's Oak finish highlights the grain and color accents of each furniture item. Because they're crafted from natural hardwood, no two pieces of Oak furniture have exactly the same grain pattern and color; instead, variations in grain and color result in uniquely complementary furniture groupings.

#### 60", 72" AND 84" BOOKCASES

To avoid the risk of a serious tip-over accident, these bookcases must be securely anchored to a wall. Refer to the assembly instructions for more information.

#### **GUIDELINES FOR STACKING & MOVING FURNITURE**

The number of pieces of furniture that can be safely stacked or moved on Virco's mobile storage equipment will vary depending on many factors, including the furniture's height, weight and general design; the speed at which the unit will be moved; the terrain over which it will travel; and the strength of the operator(s). Care should be taken not to stack to the point of unsteadiness. Virco recommends starting with small, easily handled loads and adding one to two pieces of furniture at a time to determine the safe capacity for each set of conditions. Use Virco mobile storage equipment with appropriate Virco furniture only.

#### **HEALTHY KIDS™**

Healthy Kids™ products help promote better air quality in our children's classrooms and enable you to make healthy choices for your early learning environment. Good for this generation and many more to come, Healthy Kids products include some or all of these features and benefits:

- GREENGUARD® certified Tuff-Gloss Finishing System™
- · Natural Hardwood Plywood
- Certified CARB-2 Compliant
- CPSIA Compliant
- Heavily Rounded Edges & Corners
- Glue-Dado-Pin Construction
- Tip-Me-Not<sup>™</sup> Doors
- Pinch-Me-Not<sup>™</sup> Hinges
- You may qualify for LEED® credits

### **GENERAL INFORMATION**

#### **VIRCO WARRANTY**

Virco will repair or replace, at its option, any Virco furniture or equipment product which proves to be defective in original material or workmanship that may become evident within the first 10 years of the date of purchase and 5 years from the date of purchase for casters, glides, pneumatic cylinders and torsion bars. This is your sole and exclusive remedy. This warranty covers products manufactured after January 1, 2017, as long as product is owned by original purchaser, and is subject to the following limitations:

#### **Limitations:**

From the date of purchase, Virco's warranty covers the items below as follows:

#### 10 Years

Laminates, seating controls, all seating, desk, table and storage products unless otherwise indicated in this warranty.

#### 5 Years

Glides, casters, pneumatic cylinders and torsion bars on mobile folding tables

#### 1 Year

Chairs with custom logos applied to their upholstered seats and/or backs.

#### **Exclusions:**

This warranty excludes:

- Apparent defects caused by abusive or abnormal use of the product.
- Products not assembled, installed or used in compliance with Virco's product instructions or warnings.
- Failures resulting from inadequate inspection and maintenance.
- The effects of normal usage over time.
- Any damage caused during shipment (see the current Virco price list's "Steps to Take When Receiving Shipments" for more information).
- · Product modifications not approved by Virco.
- Vinyl and fabric upholstery material, except as may be offered by the mill source.
- Rust caused by natural elements or high exposure to moisture
- Products used for rental purposes.

#### Natural Materials, Color Variations & Customer's Own Materials

Leather, wood and other natural materials may have intrinsic grains or patterns that are distinguishing features and not regarded as defects. Virco cannot warrant the matching of grains, patterns, textures, colors, or the color-fastness of such materials. In addition, Virco does not warrant Customer's Own Materials (COM) that are chosen and used in a Virco product at a customer's request.

THERE ARE NO IMPLIED WARRANTIES OF FITNESS OR MERCHANTABILITY, AND THERE ARE NO OTHER EXPRESS WARRANTIES BEYOND THE WARRANTIES EXPRESSED HERE. ALL INCIDENTAL OR CONSEQUENTIAL DAMAGES WHICH MAY ARISE, INCLUDING BUT NOT LIMITED TO BUSINESS LOSSES, PERSONAL PROPERTY DAMAGE, AND THIRD PARTY LIABILITIES ARE HEREBY EXPRESSLY EXCLUDED.

#### To obtain service under this warranty:

Please contact your local Virco Sales Representative or Customer Service at 800.448.4726.

#### Care & Use Instructions Notice:

To prevent structural failures and possible injury, furniture should not be used other than for its intended purpose and should be inspected regularly for loose or missing screws or rivets, metal fatigue, cracks, broken welds, missing attachments, loose staples and general instability. Furniture that is damaged or appears to be unstable should immediately be removed from service, reported to the facility manager and replaced or repaired. Repairs should only be made using factory-authorized parts and methods. For information on furniture maintenance, or to report furniture which requires service, call Virco toll-free at 800.448.4726. Furniture should be wiped down with mild soap and water as needed.

### **VIRCO AND THE ENVIRONMENT**

#### **GREENGUARD®**

Hundreds of Virco furniture models have earned stringent GREENGUARD® Gold certification (formerly known as Greenguard Children & Schools Program certification) for low chemical emissions into indoor air. When this icon is shown at the bottom of a page in this price list, all products on that page are Greenguard Gold certified. For the most current listing of Virco's Greenguard-certified products — including models that may have been certified since the publication of this price list — go to www.greenguard.org and click on the Find Products link.

To search the Greenguard Certification Product Guide for Virco's Greenguard-certified products, be sure to search by the series name (for example, ZUMA®) or series number (for example, 3000 Series) rather than by specific model numbers (for example, ZU418 or 3018) since the search function will not recognize Virco model numbers. The Greenguard Certification Product Guide also has printable Greenguard certificates for Virco's Greenguard-certified furniture items. Please note that these certificates refer to Virco product groups (for example, ZUMA 4-Leg Chairs, ZUMA Cantilevered Chairs, and ZUMA Mobile Chairs) rather than to specific model numbers.

As the Greenguard website states, "GREENGUARD Certification ensures that a product has met some of the world's most rigorous and comprehensive standards for low emissions of volatile organic compounds (VOCs) into indoor air." To date, over 300 manufacturers — including Virco — provide customers with Greenguard-certified products.

#### **LEED®**

Many of Virco's customers are interested in the LEED® program. LEED, which stands for Leadership in Energy and Environmental Design, is a program of the non-profit U.S. Green Building Council. LEED is a well-known standard for environmentally-friendly buildings.

Virco furniture can help you earn points under the LEED for Schools and rating systems. Hundreds of Virco's Greenguard-certified products can help you earn an Indoor Air Quality (IAQ) credit under the LEED for Schools rating system. Depending on the project, Virco furniture can also help you earn LEED credits for Materials & Resources (MR). ZUMAfrd™ and Virco's other Greenguard-certified products are well suited to green building projects. Virco's Take-Back program can also help reduce the environmental impact of a renovation project.

For any questions about how Virco products can help your building project earn LEED points, please contact your Virco Sales Representative.

#### WASTEWISE

The U.S. Environmental Protection Agency's WasteWise program -- according to its website -- "helps organizations and businesses reduce waste and practice sustainable materials management through the prevention and recycling of municipal solid waste (common household and business waste) and select industrial materials."

Virco joined the EPA's WasteWise Program as a charter member in 1994. Over the years, we've been privileged to receive a number of WasteWise honors, including: WasteWise Program Champion (1998, 1999 & 2001); WasteWise Partner of the Year for Large Businesses (2000 & 2002); and WasteWise Climate Change Partner of the Year (2002). In 2003, Virco was designated as a charter member of the WasteWise Hall of Fame.

If your organization isn't already a member, we strongly encourage you to join WasteWise; information is available at:

https://www.epa.gov/smm/wastewise.

#### **TAKE-BACK PROGRAM**

Through this ground-breaking program — launched in 2006 — Virco takes back out-of-service furniture from qualifying schools, colleges and universities and recycles the components. Some of this recycled material can then be included in the Fortified Recycled Wood™ that's used to make seats, backrests and work surfaces for our highly sustainable ZUMAfrd furniture.

#### **CASH FOR CARDBOARD**

Virco's "Cash for Cardboard" Program helps 35 schools near our Conway, Arkansas facility reap the benefits of recycling. Virco builds recycling bins for these schools, collects their cardboard and transports it to a recycling vendor, then returns the proceeds to the schools. To date, the Cash for Cardboard Program has enabled these schools to earn over \$100,000.

### **VIRCO AND THE ENVIRONMENT**

#### RESOURCE RECOVERY ACCOMPLISHMENTS

Over 400,000,000 pounds of recyclables have been processed by Virco since 1989.

Through our comprehensive resource recovery program - which includes over 47 items - Virco recycles:

- More than 1.0 million lbs. of cardboard and paper per year (since 1989, more than 42.3 million lbs. have been recycled);
- Since 1988, more than 148 million lbs. of steel and other metals have been recycled);
- More than 1 million lbs. of plastics, including compression-molded hard plastic in 2017 (since 1991, more than 27.4 million lbs. have been recycled);
- In addition, Virco has recycled more than 164.3 million pounds of wood materials, including wood dust, particleboard, and pallets since 1991
- In 2017, we diverted more than 146,000 pounds of demolition waste from landfill disposal and recycled more than 466,000 pounds of hydraulic oil.
- In 2017, Virco recycled 1000 pounds of various types of rubber, including polyurethane foam; we also recycled 2,600 pounds of tires.
- Along with the items noted above, Virco's in-house recycling as well recycling on behalf of our employees, schools and other organizations during 2017 included: 22,310 pounds of electronic equipment; 400 pounds of aluminum cans; 12,200 pounds of batteries, 3,200 pounds of newspapers; 250 pounds of light bulbs, fluorescent lights, and other misc. bulbs; 1200 pounds of appliances; and 8,260 pounds of copper wire and aluminum scrap.
- These efforts have enabled over 12,500,000 pounds of waste to be diverted from landfill disposal each year, on average since 1989; we average approximately, \$130,000 in annual savings by diverting waste from the landfill.

#### **USE OF RECYCLABLE MATERIALS**

- · All steel used in Virco products is recyclable.
- · Virco cartoning: 100% recyclable.
- Foam upholstery material: 100% recyclable.
- Plastics used in Virco products: 100% recyclable.
- In summary, the materials used to manufacture Virco products are 95% recyclable.

#### **RECYCLED CONTENT**

Virco uses recycled material in the following:

- Steel: Our steel averages more than 30% post-consumer recycled material.
- Cartoning: Up to 60% post-consumer recycled material.
- Our wood products are also made with post-industrial recycled material.
- Our plastic products are also made with post-industrial recycled material.
- Virco purchases over \$25,000,000 worth of recycled-content materials every year to produce and ship our furniture.

#### **DIRECTED MANUFACTURING PROCESSES**

Virco uses a wide range of environmentally friendly manufacturing processes leading to:

- The development of more than 175 production innovations, contributing to the recovery and recycling of waste products in nearly all production areas.
   As a result, manufacturing processes in Virco's Conway, Arkansas, facilities have been largely waste-free since 2003.
- The elimination of all "wet" paint lines at Virco (replaced by powder coat paint, substantially reducing VOCs).



### U.S. Communities Contract - ZONE 5

Copyright 2018, Virco, all rights reserved. Virco®, Ph.D.®, Lunada®, Metaphor®, Core-a-Gator®, Virtuoso®, Martest 21®, Future Access®, I.Q.®, Parameter®, PlanSCAPE®, Plateau®, Primary Collection®, Sigma®, Sure Edge®, Telos®, TEXT®, ErgoCombo®, SledCombo®, and ZUMA® are registered at the U.S. Patent and Trademark office. Civitas™, Sage™, Tetra™, Ultrastack™, ZUMAfrd™, Equipment for Educators™, The Classic Series™, Fortified Recycled Wood™, and Comfort Stacker™ are trademarks of Virco Mgmt. Corporation. Greenguard® is a registered trademark of The Greenguard Environmental Institute. LEED® is a registered trademark of the U.S. Green Building Council. UL® is a registered trademark of Underwriters Laboratories Inc. Chemsurf® is a registered trademark of Wilsonart International, Inc. EduCube® is a registered trademark of T.L. Clark, Inc. Wheasel® is a registered trademark of Rospatch Corporation. Healthy Kids™ is a trademark of Wood Designs, Inc. Rola-Rack™ is a trademark of Rospatch Corporation. Travelmaster™ is a trademark of Wenger Corporation. Virco has a continuous product improvement program and reserves the right to make changes in product design, construction, details and color combinations, and to discontinue any product without notice. Possession of this price list does not constitute an offer to sell.

